Race Results

NZ Metropolitan Trotting Club Inc, HRNZ, March 22, 2019

Compilation date: March 22, 2019, 9:59:13 PM (NZDT)

Copyright © 2019 HRNZ and NZMTC. All rights reserved.

Trademarks.
StrideMASTER is a registered trademark of Thoroughbred Ratings Pty Ltd.

Disclaimer.
HRNZ and NZMTC and Thoroughbred Ratings Pty Ltd accepts no responsibility for the completeness or accuracy of any of the information contained herein, and makes no representations about its suitability for any particular purpose. Users should make their own judgements about those matters and/or seek independent advice. You assume all risks associated with use of the data provided on this page.

Race Results

March 22, 2019, Race 10, MCMILLAN EQUINE FEEDS MOBILE PACE, Distance 1980m, Addington - Survey 1980m

Result	TAB no.	Horse (Barrier)	1980 to	1800m to	1600m to	1400m to	1200m to	1000m to	800m to	600m to	400m to	200m to	Total or	Margin
1st	3	**Double O Heave... (2)**	**1800m**	**1600m**	**1400m**	**1200m**	**1000m**	**800m**	**600m**	**400m**	**200m**	**WP**	**Average**	
		Position in running (margin)	-	5(3.2)	4(3.8)	4(5.2)	3(2.6)	4(2.3)	5(4.1)	4(3.0)	4(2.8)	3(0.8)		0.00
		Sectional time (s)	12.02	14.12	14.82	15.66	15.77	15.18	14.87	14.43	13.78	14.18		
		Cumulative time (s)	144.83	132.81	118.69	103.87	88.21	72.44	57.26	42.39	27.96	14.18	2:24.83	
		Speed (m/s)	14.98	14.16	13.50	12.77	12.68	13.18	13.45	13.86	14.51	14.10	13.67	
		Stride length (m)	6.16	6.18	5.94	5.79	5.69	5.84	6.01	5.96	5.86	5.96	5.93	
		Stride duration (s)	0.408	0.436	0.440	0.454	0.448	0.443	0.447	0.430	0.404	0.422	0.434	
		Stride efficiency (%)	59.25	59.59	55.08	52.40	50.57	53.31	56.40	55.54	53.63	55.49	54.99	
		Stride count	29.23	32.39	33.69	34.54	35.16	34.24	33.29	33.55	34.14	33.56	333.79	

10 m Stride length

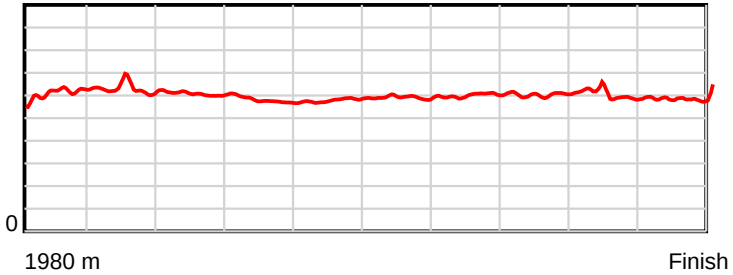

0.6 s Stride duration

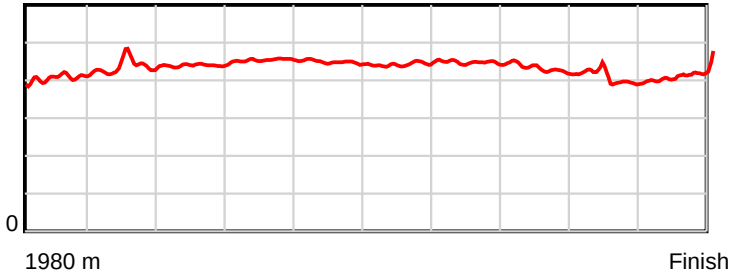

20 m/sec Speed

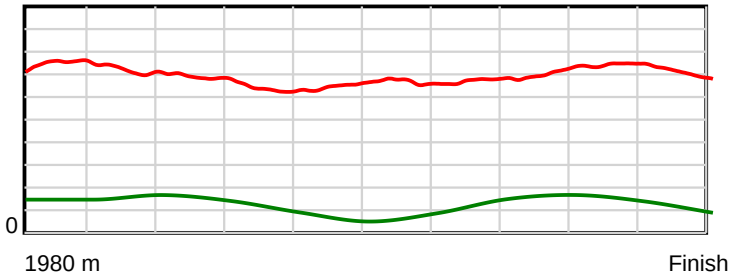

100 % Stride efficiency

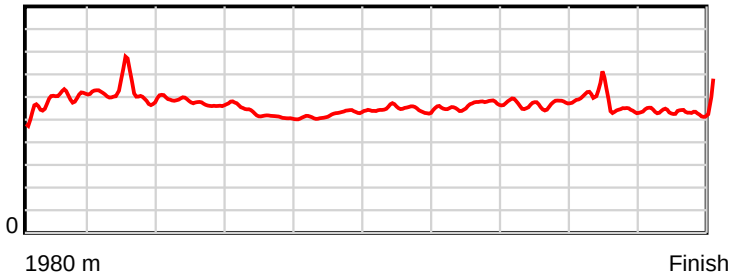

Note: Horizontal distance axis grid lines are 200m furlongs.

Disclaimer.
HRNZ and NZMTC and Thoroughbred Ratings Pty Ltd accepts no responsibility for the completeness or accuracy of any of the information contained herein, and makes no representations about its suitability for any particular purpose. Users should make their own judgements about those matters and/or seek independent advice. You assume all risks associated with use of the data provided on this page.

Race Results

March 22, 2019, Race 10, MCMILLAN EQUINE FEEDS MOBILE PACE, Distance 1980m, Addington - Survey 1980m

Result	TAB no.	Horse (Barrier)	1980 to	1800m to	1600m to	1400m to	1200m to	1000m to	800m to	600m to	400m to	200m to	Total or	Margin
2nd	7	**Enchantee (6)**	**1800m**	**1600m**	**1400m**	**1200m**	**1000m**	**800m**	**600m**	**400m**	**200m**	**WP**	**Average**	
		Position in running (margin)	-	6(3.2)	6(6.0)	6(7.1)	5(5.0)	6(4.5)	7(6.0)	6(4.8)	6(4.2)	4(1.2)		0.60
		Sectional time (s)	12.15	14.48	14.76	15.75	15.74	15.11	14.86	14.38	13.61	14.09		
		Cumulative time (s)	144.93	132.78	118.30	103.54	87.79	72.05	56.94	42.08	27.70	14.09	2:24.93	
		Speed (m/s)	14.82	13.81	13.55	12.70	12.71	13.24	13.46	13.91	14.70	14.19	13.66	
		Stride length (m)	6.47	6.30	6.25	6.23	6.06	6.27	6.40	6.21	6.32	6.47	6.29	
		Stride duration (s)	0.431	0.456	0.461	0.491	0.477	0.474	0.476	0.447	0.430	0.456	0.461	
		Stride efficiency (%)	65.41	62.05	61.13	60.66	57.45	61.39	63.97	60.31	62.46	65.35	61.92	
		Stride count	27.82	31.74	31.98	32.10	32.99	31.91	31.26	32.19	31.63	30.93	314.55	

10 m Stride length

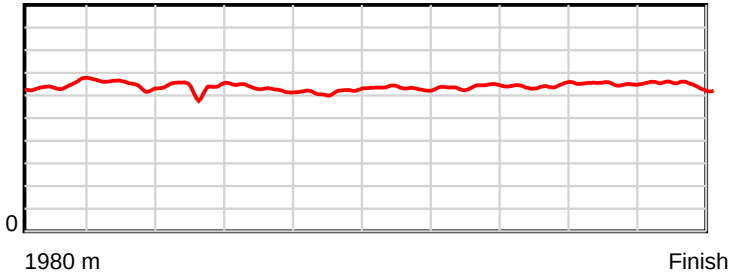

0.6 s Stride duration

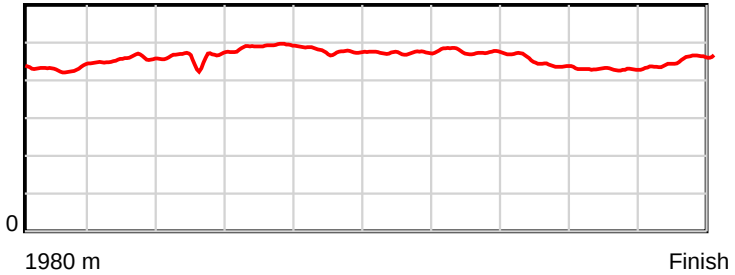

20 m/sec Speed

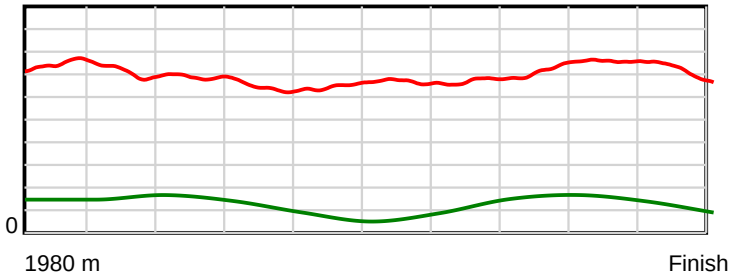

100 % Stride efficiency

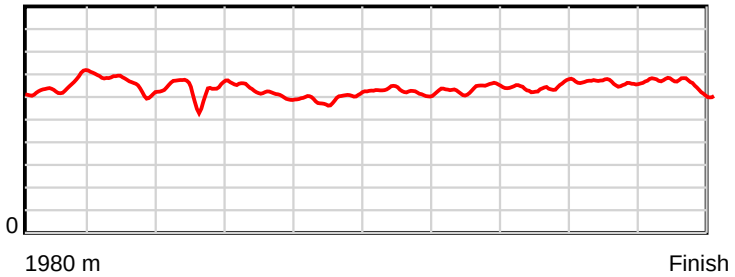

Note: Horizontal distance axis grid lines are 200m furlongs.

Disclaimer.
HRNZ and NZMTC and Thoroughbred Ratings Pty Ltd accepts no responsibility for the completeness or accuracy of any of the information contained herein, and makes no representations about its suitability for any particular purpose. Users should make their own judgements about those matters and/or seek independent advice. You assume all risks associated with use of the data provided on this page.

Race Results

March 22, 2019, Race 10, MCMILLAN EQUINE FEEDS MOBILE PACE, Distance 1980m, Addington - Survey 1980m

Result	TAB no.	Horse (Barrier)	1980 to	1800m to	1600m to	1400m to	1200m to	1000m to	800m to	600m to	400m to	200m to	Total or	Margin
3rd	4	**Pressed For Ti... (3)**	**1800m**	**1600m**	**1400m**	**1200m**	**1000m**	**800m**	**600m**	**400m**	**200m**	**WP**	**Average**	
		Position in running (margin)	-	1(0.0)	1(0.0)	2(2.3)	2(1.9)	3(1.8)	2(1.9)	3(2.0)	3(1.6)	5(1.6)		1.00
		Sectional time (s)	11.37	14.02	14.96	16.02	15.82	14.88	15.07	14.41	14.11	14.35		
		Cumulative time (s)	145.01	133.64	119.62	104.66	88.64	72.82	57.94	42.87	28.46	14.35	2:25.01	
		Speed (m/s)	15.84	14.27	13.37	12.48	12.64	13.44	13.27	13.88	14.17	13.94	13.65	
		Stride length (m)	6.68	6.52	6.37	6.13	6.15	6.37	6.30	6.36	6.36	6.11	6.33	
		Stride duration (s)	0.427	0.457	0.477	0.491	0.486	0.474	0.474	0.458	0.449	0.438	0.463	
		Stride efficiency (%)	69.68	66.40	63.49	58.80	59.06	63.50	61.97	63.20	63.27	58.29	62.57	
		Stride count	26.96	30.68	31.38	32.60	32.53	31.37	31.76	31.45	31.43	32.75	312.91	

10 m Stride length

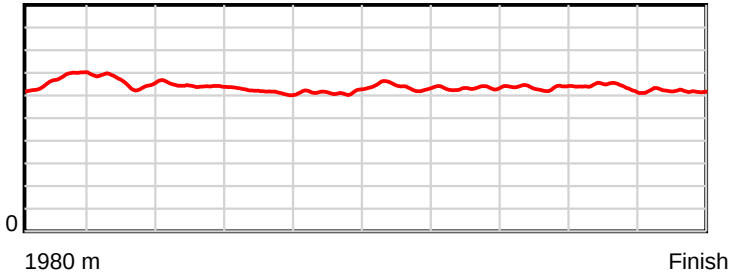

0.6 s Stride duration

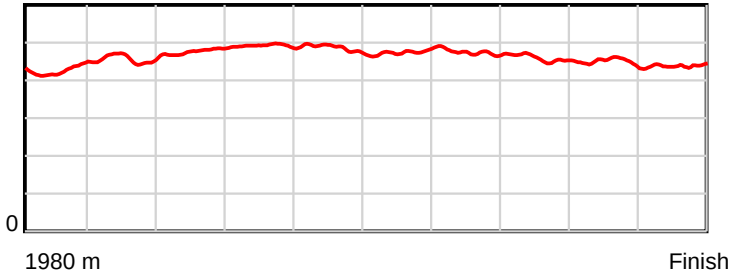

20 m/sec Speed

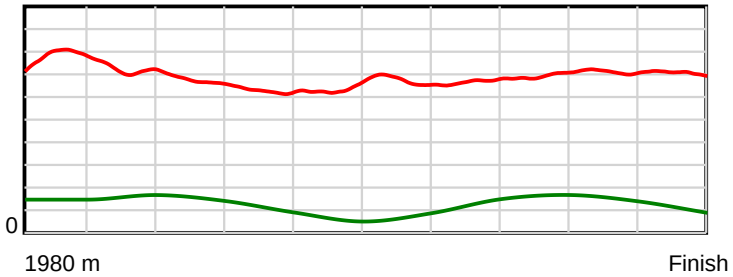

100 % Stride efficiency

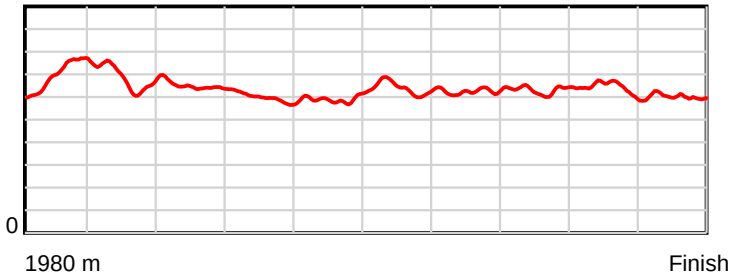

Note: Horizontal distance axis grid lines are 200m furlongs.

Disclaimer.
HRNZ and NZMTC and Thoroughbred Ratings Pty Ltd accepts no responsibility for the completeness or accuracy of any of the information contained herein, and makes no representations about its suitability for any particular purpose. Users should make their own judgements about those matters and/or seek independent advice. You assume all risks associated with use of the data provided on this page.

Race Results

March 22, 2019, Race 10, MCMILLAN EQUINE FEEDS MOBILE PACE, Distance 1980m, Addington - Survey 1980m

Result	TAB no.	Horse (Barrier)	1980 to	1800m to	1600m to	1400m to	1200m to	1000m to	800m to	600m to	400m to	200m to	Total or	Margin
4th	13	**Sweet Mary (11)**	**1800m**	**1600m**	**1400m**	**1200m**	**1000m**	**800m**	**600m**	**400m**	**200m**	**WP**	**Average**	
		Position in running (margin)	-	8(4.9)	11(12.7)	11(16.0)	8(7.2)	2(1.1)	3(2.4)	2(1.4)	2(1.2)	2(0.4)		1.70
		Sectional time (s)	12.32	15.30	15.14	14.62	14.81	15.09	14.88	14.44	13.98	14.55		
		Cumulative time (s)	145.13	132.81	117.51	102.37	87.75	72.94	57.85	42.97	28.53	14.55	2:25.13	
		Speed (m/s)	14.62	13.07	13.21	13.68	13.50	13.25	13.44	13.85	14.31	13.75	13.64	
		Stride length (m)	6.78	6.34	6.43	6.50	6.39	6.40	6.44	6.40	6.42	6.33	6.44	
		Stride duration (s)	0.452	0.485	0.487	0.475	0.473	0.483	0.479	0.462	0.449	0.460	0.472	
		Stride efficiency (%)	71.85	62.78	64.70	66.00	63.71	64.04	64.78	63.96	64.36	62.58	64.75	
		Stride count	26.55	31.55	31.08	30.77	31.32	31.24	31.06	31.26	31.16	31.60	307.59	

10 m Stride length

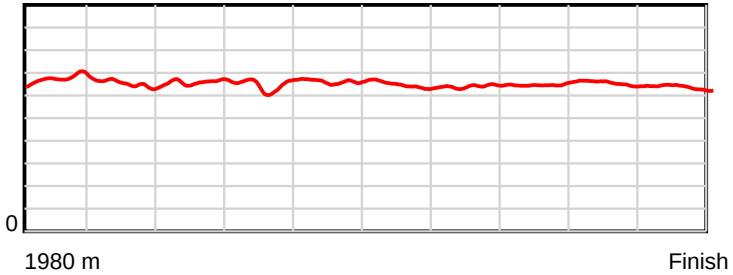

0.6 s Stride duration

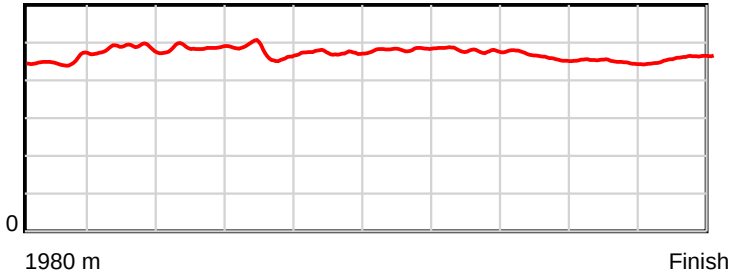

20 m/sec Speed

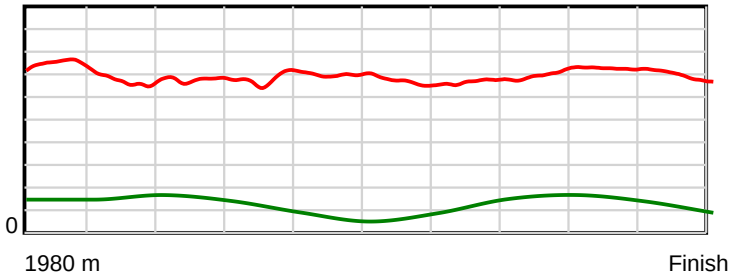

100 % Stride efficiency

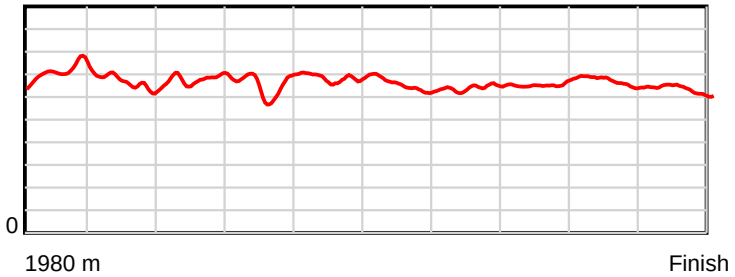

Note: Horizontal distance axis grid lines are 200m furlongs.

Disclaimer.
HRNZ and NZMTC and Thoroughbred Ratings Pty Ltd accepts no responsibility for the completeness or accuracy of any of the information contained herein, and makes no representations about its suitability for any particular purpose. Users should make their own judgements about those matters and/or seek independent advice. You assume all risks associated with use of the data provided on this page.

Race Results

March 22, 2019, Race 10, MCMILLAN EQUINE FEEDS MOBILE PACE, Distance 1980m, Addington - Survey 1980m

Result	TAB no.	Horse (Barrier)	1980 to	1800m to	1600m to	1400m to	1200m to	1000m to	800m to	600m to	400m to	200m to	Total or	Margin
5th	6	**Jody Direen (5)**	**1800m**	**1600m**	**1400m**	**1200m**	**1000m**	**800m**	**600m**	**400m**	**200m**	**WP**	**Average**	
		Position in running (margin)	-	3(1.6)	2(0.2)	1(0.0)	1(0.0)	1(0.0)	1(0.0)	1(0.0)	1(0.0)	1(0.0)		1.90
		Sectional time (s)	11.64	13.77	14.55	16.10	15.82	14.87	15.06	14.47	14.11	14.77		
		Cumulative time (s)	145.16	133.52	119.75	105.20	89.10	73.28	58.41	43.35	28.88	14.77	2:25.16	
		Speed (m/s)	15.47	14.52	13.75	12.42	12.64	13.45	13.28	13.82	14.17	13.54	13.64	
		Stride length (m)	6.27	6.07	5.97	5.61	5.61	5.86	5.80	5.82	5.89	5.88	5.87	
		Stride duration (s)	0.409	0.418	0.434	0.452	0.443	0.436	0.436	0.421	0.415	0.434	0.430	
		Stride efficiency (%)	61.47	57.51	55.66	49.22	49.10	53.71	52.50	53.01	54.14	54.07	53.81	
		Stride count	28.70	32.97	33.51	35.64	35.68	34.11	34.50	34.34	33.98	34.00	337.43	

10 m Stride length

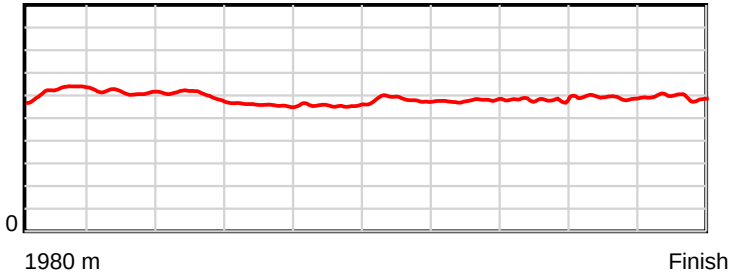

0.6 s Stride duration

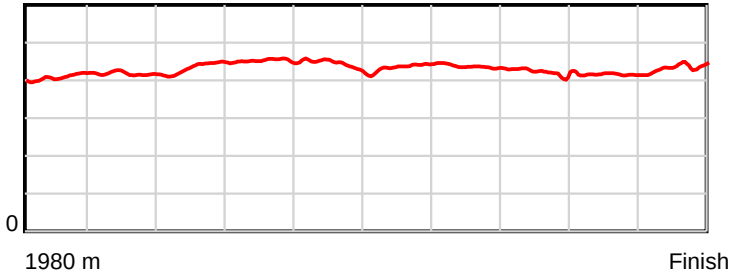

20 m/sec Speed

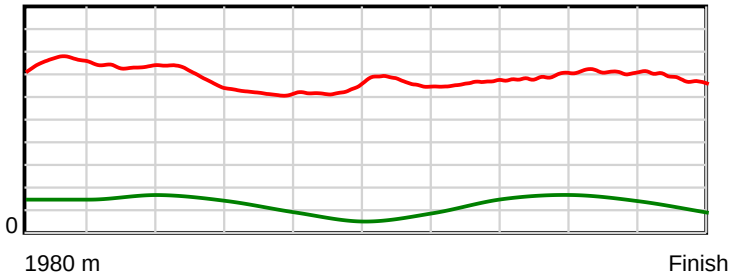

100 % Stride efficiency

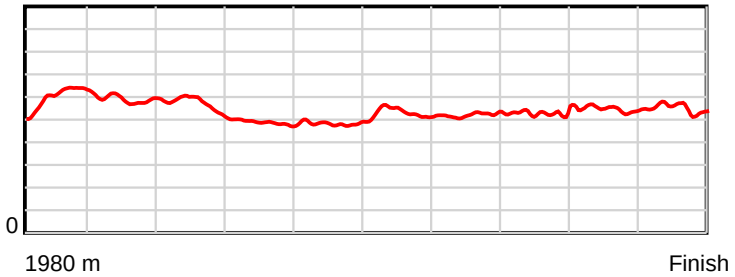

Note: Horizontal distance axis grid lines are 200m furlongs.

Disclaimer.
HRNZ and NZMTC and Thoroughbred Ratings Pty Ltd accepts no responsibility for the completeness or accuracy of any of the information contained herein, and makes no representations about its suitability for any particular purpose. Users should make their own judgements about those matters and/or seek independent advice. You assume all risks associated with use of the data provided on this page.

Race Results

March 22, 2019, Race 10, MCMILLAN EQUINE FEEDS MOBILE PACE, Distance 1980m, Addington - Survey 1980m

Result	TAB no.	Horse (Barrier)	1980 to	1800m to	1600m to	1400m to	1200m to	1000m to	800m to	600m to	400m to	200m to	Total or	Margin
6th	12	**Jenora (10)**	**1800m**	**1600m**	**1400m**	**1200m**	**1000m**	**800m**	**600m**	**400m**	**200m**	**WP**	**Average**	
		Position in running (margin)	-	9(5.4)	7(7.8)	7(9.3)	7(6.6)	7(5.6)	8(7.7)	8(6.8)	8(5.5)	6(3.1)		2.00
		Sectional time (s)	12.43	14.41	14.83	15.65	15.66	15.23	14.90	14.25	13.70	14.12		
		Cumulative time (s)	145.18	132.75	118.34	103.51	87.86	72.20	56.97	42.07	27.82	14.12	2:25.18	
		Speed (m/s)	14.49	13.88	13.49	12.78	12.77	13.13	13.42	14.04	14.60	14.16	13.64	
		Stride length (m)	6.03	5.87	5.97	5.71	5.65	5.72	5.76	5.81	5.91	5.92	5.83	
		Stride duration (s)	0.399	0.423	0.443	0.447	0.443	0.435	0.429	0.414	0.405	0.418	0.428	
		Stride efficiency (%)	56.79	53.79	55.75	50.91	49.96	51.09	51.88	52.70	54.58	54.77	53.12	
		Stride count	29.86	34.09	33.48	35.04	35.37	34.98	34.71	34.44	33.84	33.78	339.59	

10 m Stride length

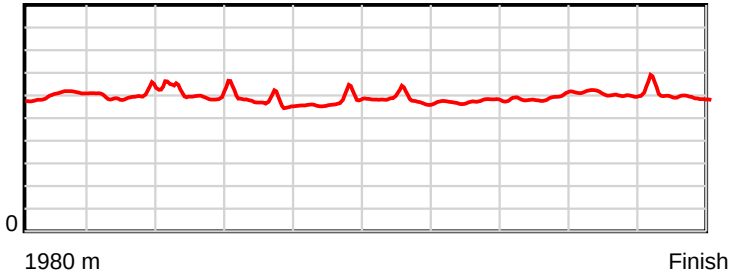

0.6 s Stride duration

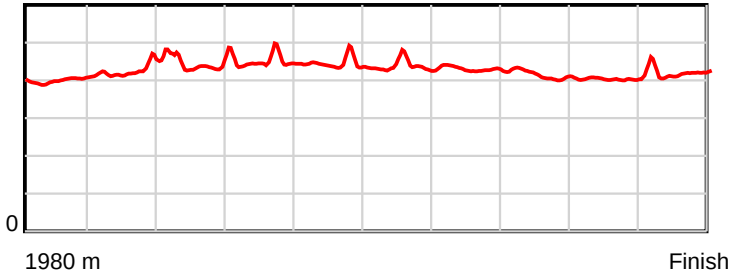

20 m/sec Speed

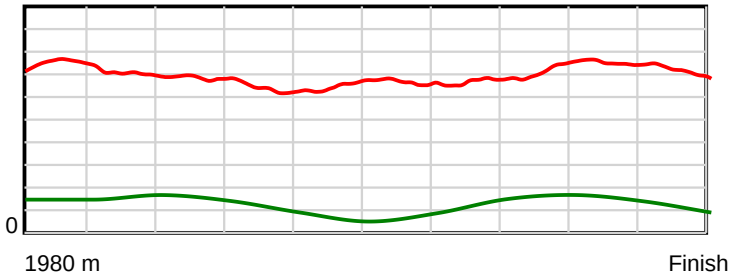

100 % Stride efficiency

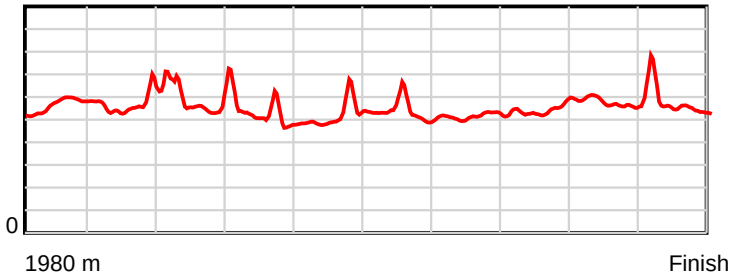

Note: Horizontal distance axis grid lines are 200m furlongs.

Disclaimer.
HRNZ and NZMTC and Thoroughbred Ratings Pty Ltd accepts no responsibility for the completeness or accuracy of any of the information contained herein, and makes no representations about its suitability for any particular purpose. Users should make their own judgements about those matters and/or seek independent advice. You assume all risks associated with use of the data provided on this page.

Race Results

March 22, 2019, Race 10, MCMILLAN EQUINE FEEDS MOBILE PACE, Distance 1980m, Addington - Survey 1980m

Result	TAB no.	Horse (Barrier)	1980 to	1800m to	1600m to	1400m to	1200m to	1000m to	800m to	600m to	400m to	200m to	Total or	Margin
7th	8	**Feel The Money (7)**	**1800m**	**1600m**	**1400m**	**1200m**	**1000m**	**800m**	**600m**	**400m**	**200m**	**WP**	**Average**	
		Position in running (margin)	-	7(4.6)	8(9.9)	8(11.8)	9(8.6)	9(8.0)	10(10.7)	9(8.7)	9(5.9)	8(4.1)		2.60
		Sectional time (s)	12.32	14.91	14.89	15.57	15.73	15.31	14.73	14.01	13.80	14.02		
		Cumulative time (s)	145.29	132.97	118.06	103.17	87.60	71.87	56.56	41.83	27.82	14.02	2:25.29	
		Speed (m/s)	14.62	13.41	13.43	12.85	12.71	13.06	13.58	14.28	14.49	14.27	13.63	
		Stride length (m)	6.34	6.04	6.20	6.20	5.95	6.01	6.12	5.98	6.05	6.36	6.12	
		Stride duration (s)	0.427	0.450	0.461	0.483	0.468	0.460	0.450	0.419	0.417	0.446	0.449	
		Stride efficiency (%)	62.79	56.97	60.07	60.11	55.26	56.45	58.46	55.83	57.13	63.22	58.50	
		Stride count	28.40	33.12	32.26	32.25	33.63	33.28	32.70	33.46	33.08	31.44	323.62	

10 m Stride length

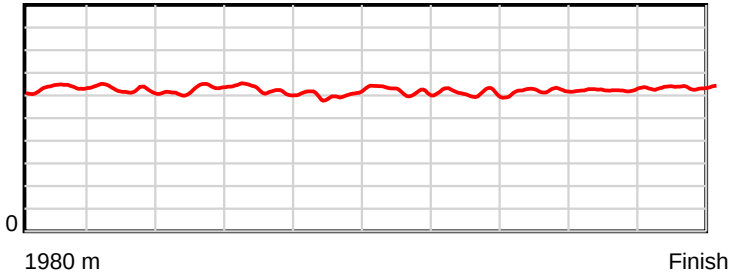

0.6 s Stride duration

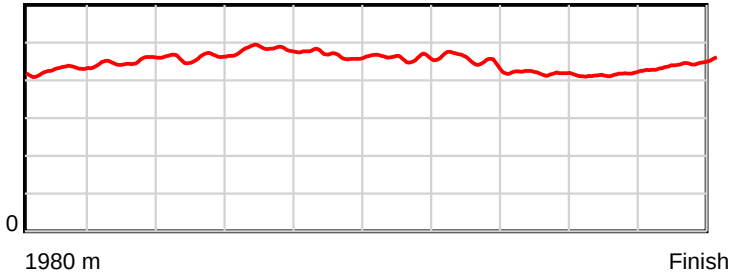

20 m/sec Speed

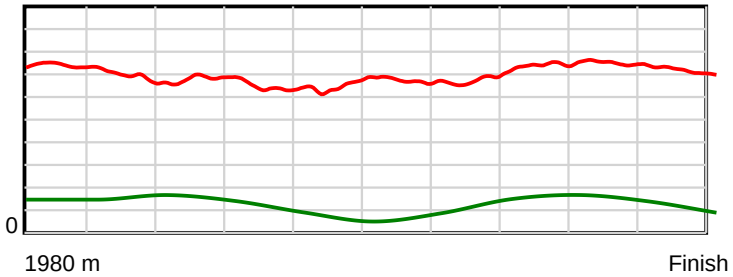

100 % Stride efficiency

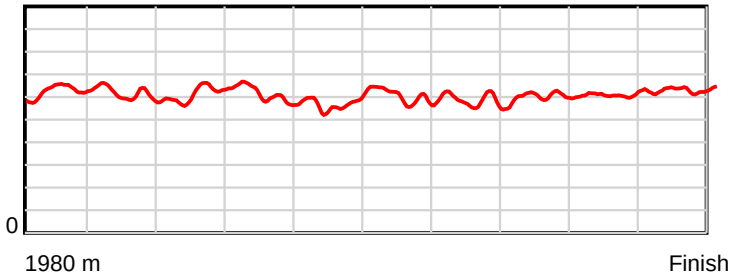

Note: Horizontal distance axis grid lines are 200m furlongs.

Disclaimer.
HRNZ and NZMTC and Thoroughbred Ratings Pty Ltd accepts no responsibility for the completeness or accuracy of any of the information contained herein, and makes no representations about its suitability for any particular purpose. Users should make their own judgements about those matters and/or seek independent advice. You assume all risks associated with use of the data provided on this page.

Race Results

March 22, 2019, Race 10, MCMILLAN EQUINE FEEDS MOBILE PACE, Distance 1980m, Addington - Survey 1980m

Result	TAB no.	Horse (Barrier)	1980 to	1800m to	1600m to	1400m to	1200m to	1000m to	800m to	600m to	400m to	200m to	Total or	Margin
8th	2	**Nimah Franco (1)**	**1800m**	**1600m**	**1400m**	**1200m**	**1000m**	**800m**	**600m**	**400m**	**200m**	**WP**	**Average**	
		Position in running (margin)	-	2(1.0)	3(2.9)	3(4.3)	4(4.0)	5(3.8)	4(3.7)	5(3.7)	5(3.4)	7(3.8)		2.80
		Sectional time (s)	11.79	14.33	14.81	16.05	15.79	14.86	15.06	14.42	14.16	14.06		
		Cumulative time (s)	145.33	133.54	119.21	104.40	88.35	72.56	57.70	42.64	28.22	14.06	2:25.33	
		Speed (m/s)	15.27	13.96	13.50	12.46	12.67	13.46	13.28	13.87	14.12	14.22	13.62	
		Stride length (m)	6.21	6.06	6.02	5.67	5.71	5.95	5.87	6.01	6.00	5.93	5.94	
		Stride duration (s)	0.399	0.435	0.446	0.455	0.451	0.442	0.442	0.434	0.425	0.417	0.436	
		Stride efficiency (%)	60.24	57.47	56.61	50.32	50.96	55.24	53.83	56.52	56.19	54.91	55.07	
		Stride count	28.99	32.98	33.23	35.25	35.02	33.64	34.08	33.26	33.35	33.74	333.54	

10 m Stride length

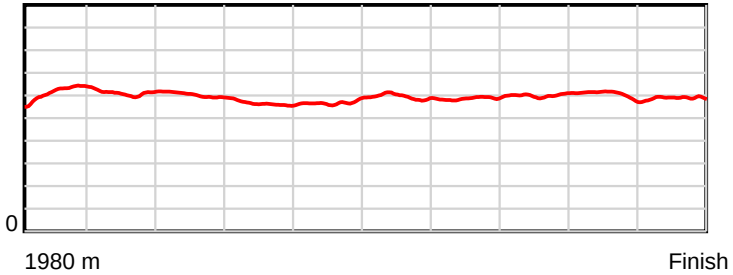

0.6 s Stride duration

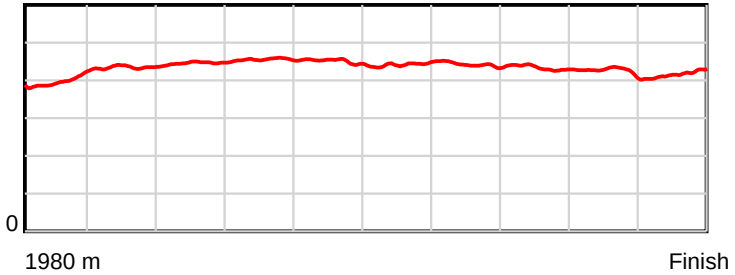

20 m/sec Speed

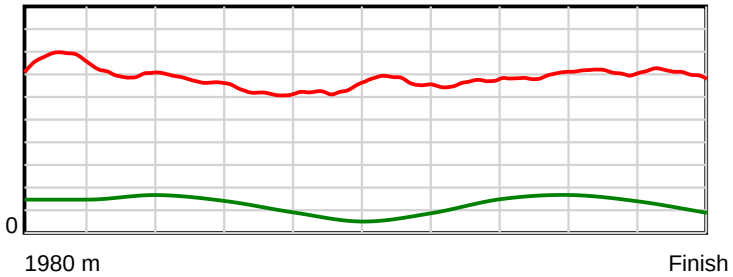

100 % Stride efficiency

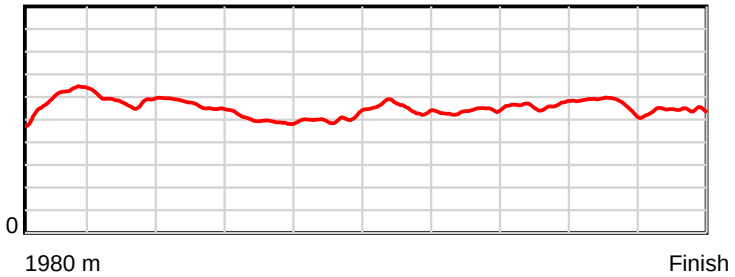

Note: Horizontal distance axis grid lines are 200m furlongs.

Disclaimer.
HRNZ and NZMTC and Thoroughbred Ratings Pty Ltd accepts no responsibility for the completeness or accuracy of any of the information contained herein, and makes no representations about its suitability for any particular purpose. Users should make their own judgements about those matters and/or seek independent advice. You assume all risks associated with use of the data provided on this page.

Race Results

March 22, 2019, Race 10, MCMILLAN EQUINE FEEDS MOBILE PACE, Distance 1980m, Addington - Survey 1980m

Result	TAB no.	Horse (Barrier)	1980 to	1800m to	1600m to	1400m to	1200m to	1000m to	800m to	600m to	400m to	200m to	Total or	Margin
9th	11	**Sweet Loress (9)**	**1800m**	**1600m**	**1400m**	**1200m**	**1000m**	**800m**	**600m**	**400m**	**200m**	**WP**	**Average**	
		Position in running (margin)	-	12(7.2)	9(10.6)	9(12.6)	10(10.0)	11(10.2)	9(10.2)	10(10.0)	10(8.7)	11(9.7)		8.90
		Sectional time (s)	12.72	14.58	14.92	15.67	15.85	14.87	15.03	14.24	14.28	14.27		
		Cumulative time (s)	146.43	133.71	119.13	104.21	88.54	72.69	57.82	42.79	28.55	14.27	2:26.43	
		Speed (m/s)	14.16	13.72	13.40	12.76	12.62	13.45	13.31	14.04	14.01	14.02	13.52	
		Stride length (m)	6.32	6.08	5.85	5.93	5.79	5.96	5.96	6.12	6.00	6.25	6.02	
		Stride duration (s)	0.428	0.443	0.437	0.465	0.459	0.443	0.448	0.436	0.428	0.446	0.445	
		Stride efficiency (%)	62.32	57.81	53.56	55.02	52.33	55.52	55.47	58.46	56.22	61.09	56.61	
		Stride count	28.50	32.88	34.16	33.71	34.56	33.55	33.57	32.70	33.34	31.99	328.96	

10 m Stride length

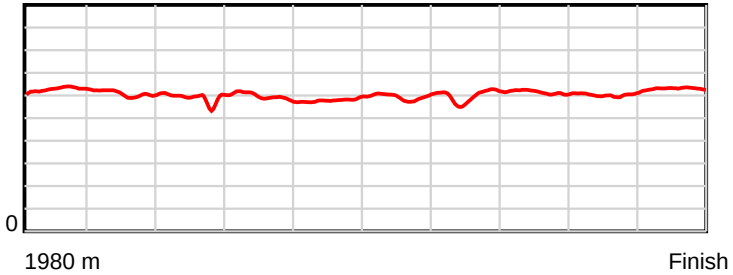

0.6 s Stride duration

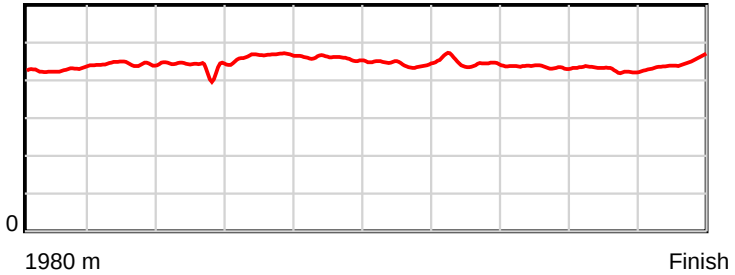

20 m/sec Speed

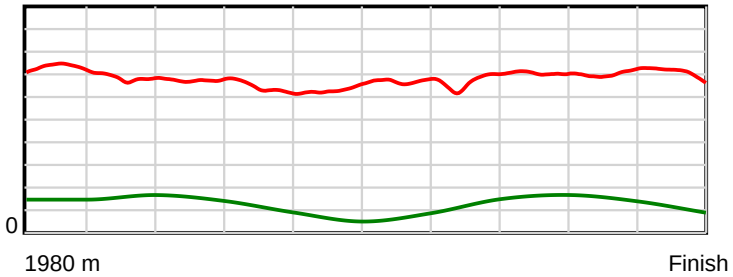

100 % Stride efficiency

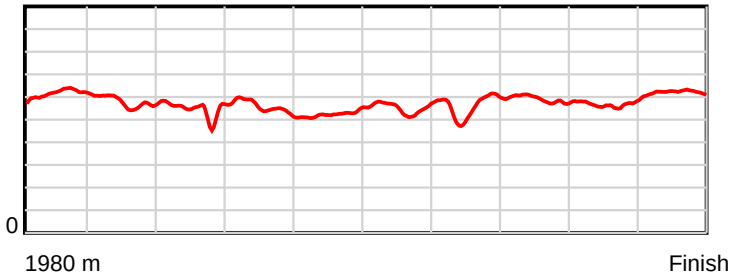

Note: Horizontal distance axis grid lines are 200m furlongs.

Disclaimer.
HRNZ and NZMTC and Thoroughbred Ratings Pty Ltd accepts no responsibility for the completeness or accuracy of any of the information contained herein, and makes no representations about its suitability for any particular purpose. Users should make their own judgements about those matters and/or seek independent advice. You assume all risks associated with use of the data provided on this page.

Race Results

March 22, 2019, Race 10, MCMILLAN EQUINE FEEDS MOBILE PACE, Distance 1980m, Addington - Survey 1980m

Result	TAB no.	Horse (Barrier)	1980 to	1800m to	1600m to	1400m to	1200m to	1000m to	800m to	600m to	400m to	200m to	Total or	Margin
10th	5	**Classie Margar... (4)**	**1800m**	**1600m**	**1400m**	**1200m**	**1000m**	**800m**	**600m**	**400m**	**200m**	**WP**	**Average**	
		Position in running (margin)	-	10(6.7)	10(11.1)	10(13.6)	11(10.7)	10(9.6)	11(11.4)	11(10.2)	11(8.7)	10(7.8)		10.90
		Sectional time (s)	12.69	14.75	14.98	15.63	15.65	15.17	14.85	14.23	13.96	14.88		
		Cumulative time (s)	146.79	134.10	119.35	104.37	88.74	73.09	57.92	43.07	28.84	14.88	2:26.79	
		Speed (m/s)	14.19	13.56	13.35	12.80	12.78	13.18	13.47	14.05	14.33	13.44	13.49	
		Stride length (m)	6.00	5.82	5.86	5.84	5.63	5.78	5.77	5.69	5.84	5.93	5.81	
		Stride duration (s)	0.418	0.429	0.439	0.456	0.441	0.438	0.428	0.405	0.407	0.441	0.431	
		Stride efficiency (%)	56.35	52.90	53.58	53.34	49.62	52.22	51.95	50.54	53.23	54.89	52.77	
		Stride count	29.98	34.37	34.16	34.23	35.49	34.60	34.69	35.17	34.27	33.75	340.71	

10 m Stride length

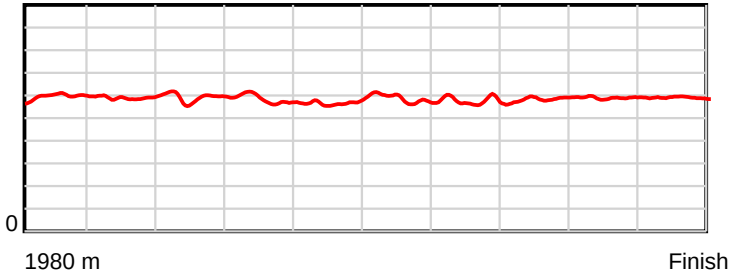

0.6 s Stride duration

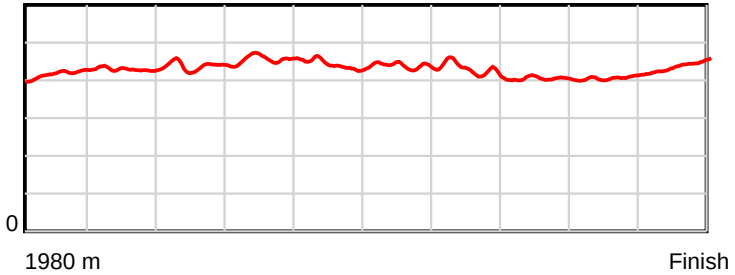

20 m/sec Speed

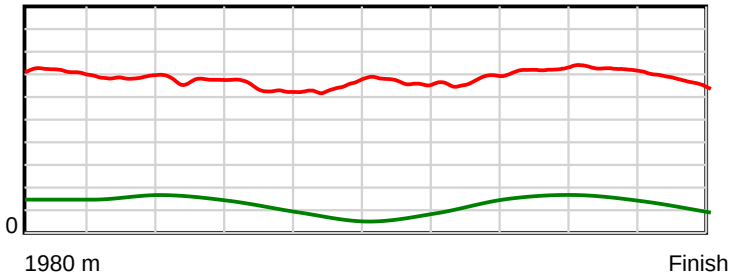

100 % Stride efficiency

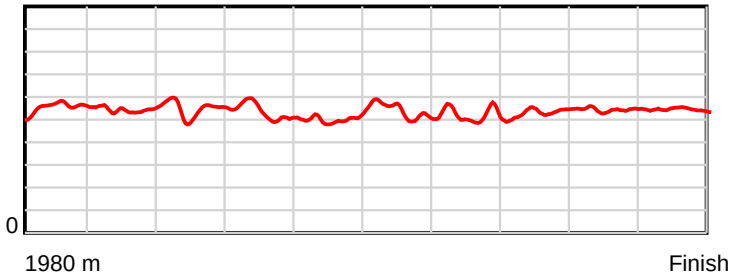

Note: Horizontal distance axis grid lines are 200m furlongs.

Disclaimer.
HRNZ and NZMTC and Thoroughbred Ratings Pty Ltd accepts no responsibility for the completeness or accuracy of any of the information contained herein, and makes no representations about its suitability for any particular purpose. Users should make their own judgements about those matters and/or seek independent advice. You assume all risks associated with use of the data provided on this page.

Race Results

March 22, 2019, Race 10, MCMILLAN EQUINE FEEDS MOBILE PACE, Distance 1980m, Addington - Survey 1980m

Result	TAB no.	Horse (Barrier)	1980 to	1800m to	1600m to	1400m to	1200m to	1000m to	800m to	600m to	400m to	200m to	Total or	Margin
11th	9	**Just Dance (8)**	**1800m**	**1600m**	**1400m**	**1200m**	**1000m**	**800m**	**600m**	**400m**	**200m**	**WP**	**Average**	
		Position in running (margin)	-	11(6.9)	12(14.4)	12(17.2)	12(12.7)	12(11.6)	12(13.5)	12(12.1)	12(10.1)	12(10.7)		12.40
		Sectional time (s)	12.54	15.27	15.06	15.34	15.65	15.18	14.84	14.14	14.21	14.83		
		Cumulative time (s)	147.06	134.52	119.25	104.19	88.85	73.20	58.02	43.18	29.04	14.83	2:27.06	
		Speed (m/s)	14.36	13.10	13.28	13.04	12.78	13.18	13.48	14.14	14.07	13.49	13.46	
		Stride length (m)	6.03	5.73	5.78	5.79	5.62	5.73	5.80	5.86	5.78	5.74	5.78	
		Stride duration (s)	0.422	0.437	0.435	0.444	0.440	0.434	0.430	0.414	0.411	0.426	0.429	
		Stride efficiency (%)	56.73	51.26	52.16	52.33	49.32	51.22	52.49	53.59	52.24	51.51	52.20	
		Stride count	29.87	34.92	34.62	34.56	35.60	34.93	34.51	34.15	34.59	34.83	342.58	

10 m Stride length

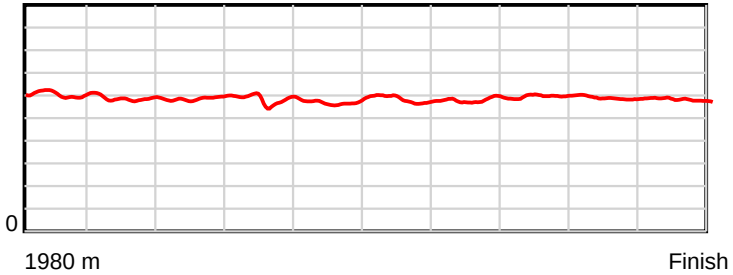

0.6 s Stride duration

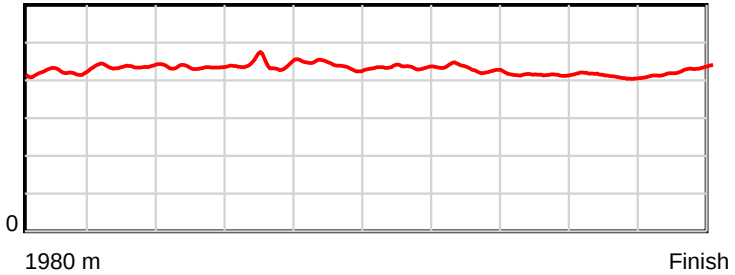

20 m/sec Speed

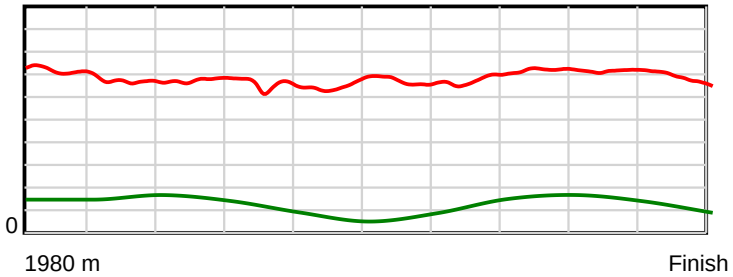

100 % Stride efficiency

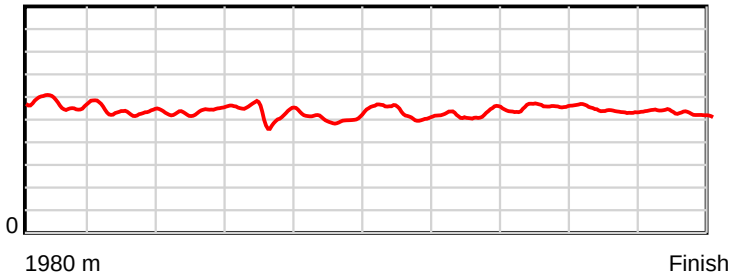

Note: Horizontal distance axis grid lines are 200m furlongs.

Disclaimer.
HRNZ and NZMTC and Thoroughbred Ratings Pty Ltd accepts no responsibility for the completeness or accuracy of any of the information contained herein, and makes no representations about its suitability for any particular purpose. Users should make their own judgements about those matters and/or seek independent advice. You assume all risks associated with use of the data provided on this page.

Race Results

March 22, 2019, Race 10, MCMILLAN EQUINE FEEDS MOBILE PACE, Distance 1980m, Addington - Survey 1980m

Result	TAB no.	Horse (Barrier)	1980 to	1800m to	1600m to	1400m to	1200m to	1000m to	800m to	600m to	400m to	200m to	Total or	Margin
12th	1	**Cheezel (0)**	**1800m**	**1600m**	**1400m**	**1200m**	**1000m**	**800m**	**600m**	**400m**	**200m**	**WP**	**Average**	
		Position in running (margin)	-	4(2.4)	5(4.4)	5(6.0)	6(5.5)	8(5.9)	6(5.6)	7(5.2)	7(5.3)	9(5.2)		12.90
		Sectional time (s)	11.92	14.36	14.84	16.03	15.89	14.81	15.00	14.48	14.10	15.72		
		Cumulative time (s)	147.15	135.23	120.87	106.03	90.00	74.11	59.30	44.30	29.82	15.72	2:27.15	
		Speed (m/s)	15.11	13.93	13.48	12.48	12.59	13.50	13.33	13.81	14.18	12.72	13.46	
		Stride length (m)	6.10	6.03	5.96	5.73	5.66	5.92	5.91	5.83	5.85	5.66	5.86	
		Stride duration (s)	0.400	0.433	0.442	0.459	0.450	0.438	0.443	0.422	0.412	0.445	0.435	
		Stride efficiency (%)	58.12	56.87	55.54	51.28	50.06	54.75	54.54	53.18	53.51	50.13	53.66	
		Stride count	29.51	33.15	33.55	34.91	35.34	33.79	33.85	34.29	34.18	35.31	337.88	

10 m Stride length

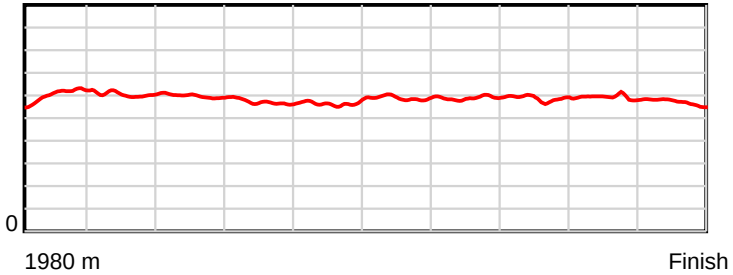

0.6 s Stride duration

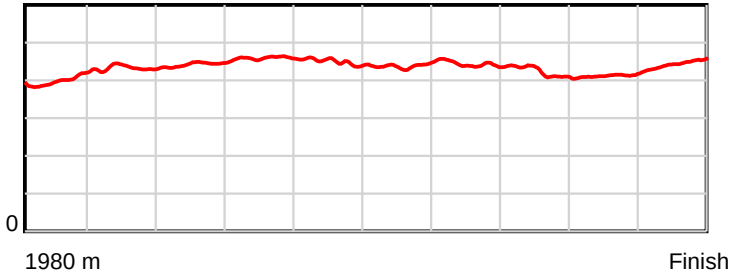

20 m/sec Speed

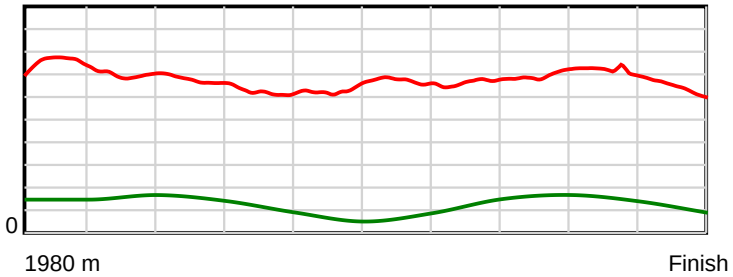

100 % Stride efficiency

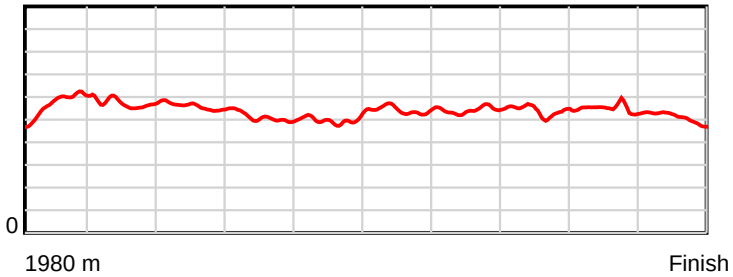

Note: Horizontal distance axis grid lines are 200m furlongs.

Disclaimer.
HRNZ and NZMTC and Thoroughbred Ratings Pty Ltd accepts no responsibility for the completeness or accuracy of any of the information contained herein, and makes no representations about its suitability for any particular purpose. Users should make their own judgements about those matters and/or seek independent advice. You assume all risks associated with use of the data provided on this page.