Race Results

NZ Metropolitan Trotting Club Inc, HRNZ, May 03, 2019

Compilation date: May 3, 2019, 5:13:39 PM (NZST)

Copyright © 2019 HRNZ and NZMTC. All rights reserved.

Trademarks.
StrideMASTER is a registered trademark of Thoroughbred Ratings Pty Ltd.

Disclaimer.
HRNZ and NZMTC and Thoroughbred Ratings Pty Ltd accepts no responsibility for the completeness or accuracy of any of the information contained herein, and makes no representations about its suitability for any particular purpose. Users should make their own judgements about those matters and/or seek independent advice. You assume all risks associated with use of the data provided on this page.

Race Results

May 03, 2019, Race 3, FAHEY FENCE HIRE TROT, Distance 2600m, Addington - Survey 3200m

Result	TAB no.	Horse (Barrier)	2600 to	2400m to
1st	7	**Tehoro Dazzle (9)**	**2400m**	**2200m**
		Position in running (margin)	-	1(0.0)
		Sectional time (s)	16.51	15.22
		Cumulative time (s)	202.87	186.36
		Speed (m/s)	12.11	13.14
		Stride length (m)	5.51	6.10
		Stride duration (s)	0.451	0.464
		Stride efficiency (%)	47.44	58.23
		Stride count	36.30	32.76

Disclaimer.
HRNZ and NZMTC and Thoroughbred Ratings Pty Ltd accepts no responsibility for the completeness or accuracy of any of the information contained herein, and makes no representations about its suitability for any particular purpose. Users should make their own judgements about those matters and/or seek independent advice. You assume all risks associated with use of the data provided on this page.

Race Results

May 03, 2019, Race 3, FAHEY FENCE HIRE TROT, Distance 2600m, Addington - Survey 3200m

Result	TAB no.	Horse (Barrier)	2200m to	2000m to	1800m to	1600m to	1400m to	1200m to	1000m to	800m to	600m to	400m to	200m to	Total or	Margin
1st	7	**Tehoro Dazzle (9)**	**2000m**	**1800m**	**1600m**	**1400m**	**1200m**	**1000m**	**800m**	**600m**	**400m**	**200m**	**WP**	**Average**	
		Position in running (margin)	1(0.0)	1(0.0)	1(0.0)	1(0.0)	1(0.0)	1(0.0)	1(0.0)	1(0.0)	1(0.0)	1(0.0)	1(0.0)		0.00
		Sectional time (s)	16.05	16.16	16.30	16.66	15.62	15.91	15.72	14.89	14.34	14.99	14.50		
		Cumulative time (s)	171.14	155.09	138.93	122.63	105.97	90.35	74.44	58.72	43.83	29.49	14.50	3:22.87	
		Speed (m/s)	12.46	12.38	12.27	12.00	12.80	12.57	12.72	13.43	13.95	13.34	13.79	12.82	
		Stride length (m)	6.01	6.05	6.06	5.95	6.21	6.16	6.19	6.35	6.35	6.15	6.21	6.09	
		Stride duration (s)	0.482	0.489	0.494	0.496	0.485	0.490	0.486	0.472	0.455	0.461	0.450	0.475	
		Stride efficiency (%)	56.46	57.16	57.43	55.36	60.34	59.22	59.83	62.93	62.96	59.19	60.18	58.00	
		Stride count	33.27	33.07	32.99	33.60	32.19	32.49	32.32	31.52	31.51	32.50	32.23	426.75	

10 m

Stride length

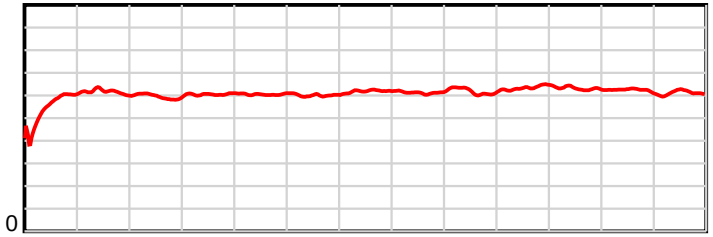

0.6 s

Stride duration

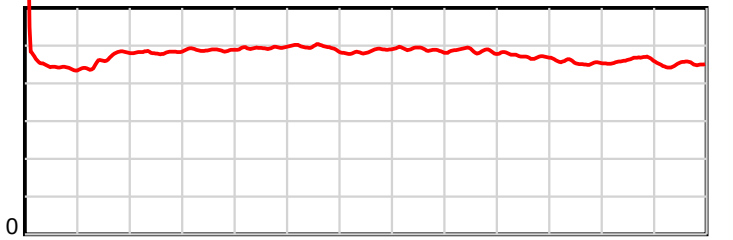

20 m/sec

Speed

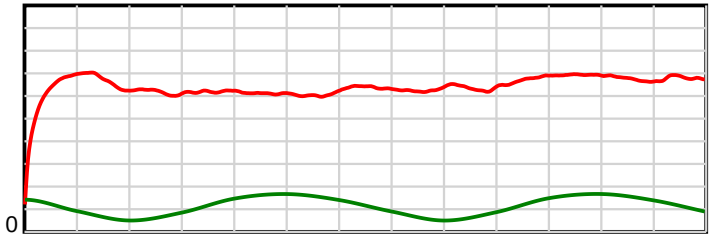

100 %

Stride efficiency

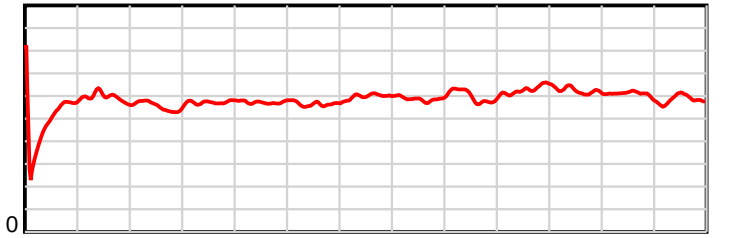

Note: Horizontal distance axis grid lines are 200m furlongs.

Disclaimer.
HRNZ and NZMTC and Thoroughbred Ratings Pty Ltd accepts no responsibility for the completeness or accuracy of any of the information contained herein, and makes no representations about its suitability for any particular purpose. Users should make their own judgements about those matters and/or seek independent advice. You assume all risks associated with use of the data provided on this page.

Race Results

May 03, 2019, Race 3, FAHEY FENCE HIRE TROT, Distance 2600m, Addington - Survey 3200m

Result	TAB no.	Horse (Barrier)	2600 to	2400m to
2nd	1	**Monaro Maro (4)**	**2400m**	**2200m**
		Position in running (margin)	-	3(2.7)
		Sectional time (s)	16.99	15.63
		Cumulative time (s)	202.98	185.99
		Speed (m/s)	11.77	12.80
		Stride length (m)	5.05	5.54
		Stride duration (s)	0.424	0.433
		Stride efficiency (%)	39.82	47.91
		Stride count	39.62	36.12

Disclaimer.
HRNZ and NZMTC and Thoroughbred Ratings Pty Ltd accepts no responsibility for the completeness or accuracy of any of the information contained herein, and makes no representations about its suitability for any particular purpose. Users should make their own judgements about those matters and/or seek independent advice. You assume all risks associated with use of the data provided on this page.

Race Results

May 03, 2019, Race 3, FAHEY FENCE HIRE TROT, Distance 2600m, Addington - Survey 3200m

Result	TAB no.	Horse (Barrier)	2200m to	2000m to	1800m to	1600m to	1400m to	1200m to	1000m to	800m to	600m to	400m to	200m to	Total or	Margin
2nd	1	**Monaro Maro (4)**	**2000m**	**1800m**	**1600m**	**1400m**	**1200m**	**1000m**	**800m**	**600m**	**400m**	**200m**	**WP**	**Average**	
		Position in running (margin)	3(5.2)	3(4.9)	4(4.5)	4(5.1)	4(4.1)	5(4.2)	5(4.5)	5(4.6)	7(4.0)	6(4.9)	6(3.4)		0.60
		Sectional time (s)	15.98	16.10	16.40	16.48	15.64	15.95	15.73	14.80	14.49	14.74	14.05		
		Cumulative time (s)	170.36	154.38	138.28	121.88	105.40	89.76	73.81	58.08	43.28	28.79	14.05	3:22.98	
		Speed (m/s)	12.52	12.42	12.20	12.14	12.79	12.54	12.71	13.51	13.80	13.57	14.23	12.81	
		Stride length (m)	5.51	5.50	5.42	5.48	5.63	5.55	5.63	5.74	5.86	5.86	5.80	5.57	
		Stride duration (s)	0.440	0.443	0.445	0.452	0.440	0.443	0.443	0.425	0.424	0.432	0.408	0.435	
		Stride efficiency (%)	47.42	47.21	45.90	46.98	49.50	48.20	49.57	51.56	53.58	53.65	52.61	48.55	
		Stride count	36.31	36.39	36.90	36.48	35.54	36.01	35.51	34.82	34.16	34.13	34.47	466.46	

10 m

Stride length

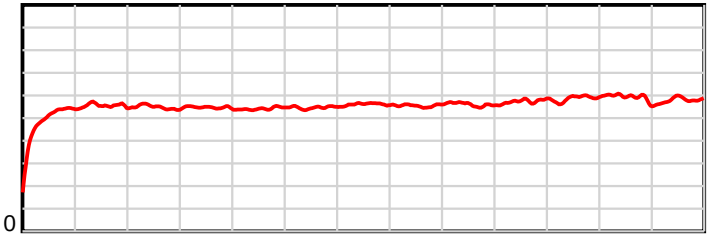

0.6 s

Stride duration

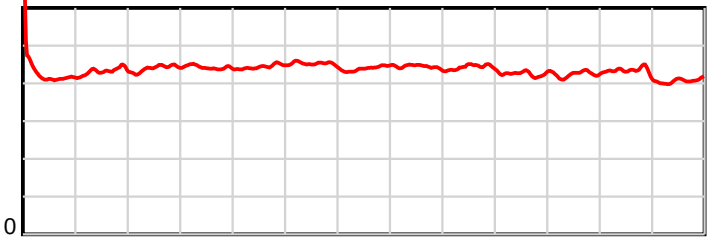

20 m/sec

Speed

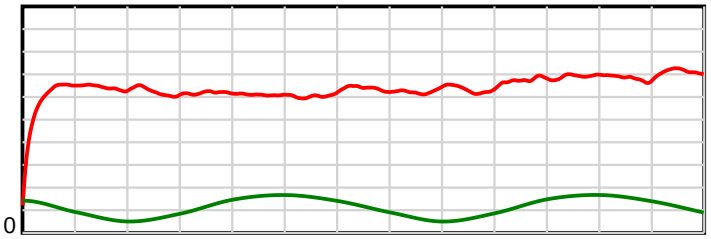

100 %

Stride efficiency

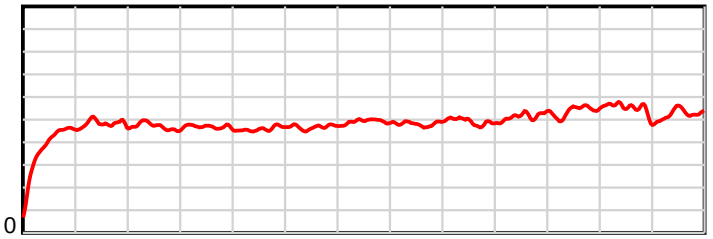

Note: Horizontal distance axis grid lines are 200m furlongs.

Disclaimer.
HRNZ and NZMTC and Thoroughbred Ratings Pty Ltd accepts no responsibility for the completeness or accuracy of any of the information contained herein, and makes no representations about its suitability for any particular purpose. Users should make their own judgements about those matters and/or seek independent advice. You assume all risks associated with use of the data provided on this page.

Race Results

May 03, 2019, Race 3, FAHEY FENCE HIRE TROT, Distance 2600m, Addington - Survey 3200m

Result	TAB no.	Horse (Barrier)	2600 to	2400m to
3rd	9	**Diana Harbour (11)**	**2400m**	**2200m**
		Position in running (margin)	-	6(7.9)
		Sectional time (s)	17.80	15.73
		Cumulative time (s)	203.23	185.43
		Speed (m/s)	11.24	12.71
		Stride length (m)	5.03	5.49
		Stride duration (s)	0.441	0.432
		Stride efficiency (%)	39.46	47.12
		Stride count	39.80	36.42

Disclaimer.
HRNZ and NZMTC and Thoroughbred Ratings Pty Ltd accepts no responsibility for the completeness or accuracy of any of the information contained herein, and makes no representations about its suitability for any particular purpose. Users should make their own judgements about those matters and/or seek independent advice. You assume all risks associated with use of the data provided on this page.

Race Results

May 03, 2019, Race 3, FAHEY FENCE HIRE TROT, Distance 2600m, Addington - Survey 3200m

Result	TAB no.	Horse (Barrier)	2200m to	2000m to	1800m to	1600m to	1400m to	1200m to	1000m to	800m to	600m to	400m to	200m to	Total or	Margin
3rd	9	**Diana Harbour (11)**	**2000m**	**1800m**	**1600m**	**1400m**	**1200m**	**1000m**	**800m**	**600m**	**400m**	**200m**	**WP**	**Average**	
		Position in running (margin)	6(11.0)	6(11.2)	6(7.9)	6(7.7)	6(6.4)	6(5.2)	6(5.4)	6(6.3)	9(5.3)	8(6.8)	7(3.5)		2.00
		Sectional time (s)	16.07	15.61	16.27	16.44	15.41	15.95	15.87	14.72	14.60	14.44	14.32		
		Cumulative time (s)	169.70	153.63	138.02	121.75	105.31	89.90	73.95	58.08	43.36	28.76	14.32	3:23.23	
		Speed (m/s)	12.45	12.81	12.29	12.17	12.98	12.54	12.60	13.59	13.70	13.85	13.97	12.79	
		Stride length (m)	5.43	5.57	5.48	5.42	5.69	5.57	5.53	5.71	5.65	5.50	5.64	5.51	
		Stride duration (s)	0.437	0.435	0.445	0.445	0.439	0.444	0.439	0.420	0.412	0.397	0.404	0.431	
		Stride efficiency (%)	46.12	48.49	46.85	45.86	50.60	48.46	47.75	50.92	49.87	47.31	49.67	47.44	
		Stride count	36.81	35.90	36.53	36.92	35.15	35.91	36.18	35.04	35.40	36.35	35.48	471.89	

10 m Stride length

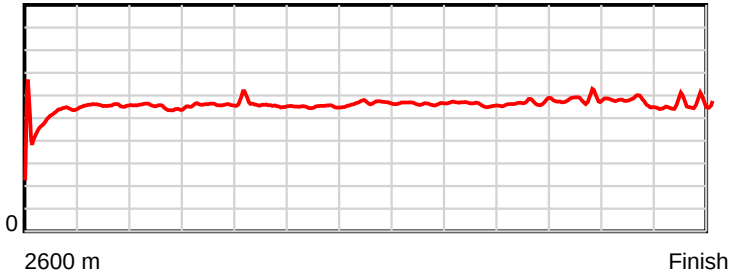

0.6 s Stride duration

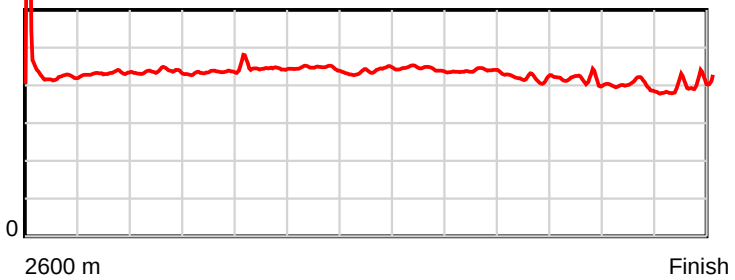

20 m/sec Speed

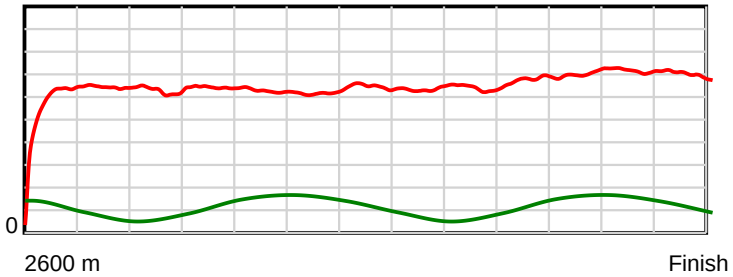

100 % Stride efficiency

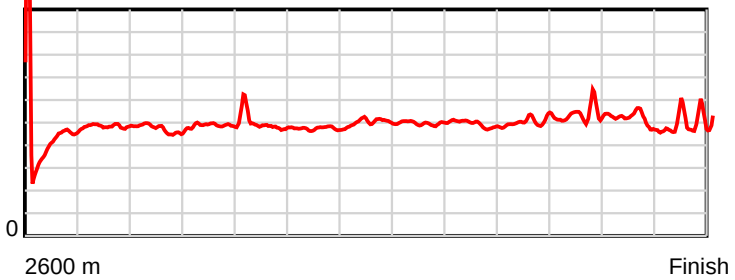

Note: Horizontal distance axis grid lines are 200m furlongs.

Disclaimer.
HRNZ and NZMTC and Thoroughbred Ratings Pty Ltd accepts no responsibility for the completeness or accuracy of any of the information contained herein, and makes no representations about its suitability for any particular purpose. Users should make their own judgements about those matters and/or seek independent advice. You assume all risks associated with use of the data provided on this page.

Race Results

May 03, 2019, Race 3, FAHEY FENCE HIRE TROT, Distance 2600m, Addington - Survey 3200m

Result	TAB no.	Horse (Barrier)	2600 to	2400m to
4th	12	**Doff Your Cap (0)**	**2400m**	**2200m**
		Position in running (margin)	-	11(16.9)
		Sectional time (s)	19.24	16.07
		Cumulative time (s)	203.23	183.99
		Speed (m/s)	10.40	12.45
		Stride length (m)	5.81	5.91
		Stride duration (s)	0.495	0.475
		Stride efficiency (%)	52.68	54.66
		Stride count	34.45	33.82

Disclaimer.
HRNZ and NZMTC and Thoroughbred Ratings Pty Ltd accepts no responsibility for the completeness or accuracy of any of the information contained herein, and makes no representations about its suitability for any particular purpose. Users should make their own judgements about those matters and/or seek independent advice. You assume all risks associated with use of the data provided on this page.

Race Results

May 03, 2019, Race 3, FAHEY FENCE HIRE TROT, Distance 2600m, Addington - Survey 3200m

Result	TAB no.	Horse (Barrier)	2200m to	2000m to	1800m to	1600m to	1400m to	1200m to	1000m to	800m to	600m to	400m to	200m to	Total or	Margin
4th	12	**Doff Your Cap (0)**	**2000m**	**1800m**	**1600m**	**1400m**	**1200m**	**1000m**	**800m**	**600m**	**400m**	**200m**	**WP**	**Average**	
		Position in running (margin)	11(22.0)	11(21.4)	11(16.6)	11(15.9)	11(14.4)	10(10.5)	9(9.0)	9(9.1)	8(4.7)	5(4.5)	4(2.1)		2.00
		Sectional time (s)	15.95	15.35	16.19	16.40	14.97	15.66	15.74	14.15	14.30	14.59	14.62		
		Cumulative time (s)	167.92	151.97	136.62	120.43	104.03	89.06	73.40	57.66	43.51	29.21	14.62	3:23.23	
		Speed (m/s)	12.54	13.03	12.35	12.20	13.36	12.77	12.71	14.13	13.99	13.71	13.68	12.79	
		Stride length (m)	6.19	6.25	6.13	6.07	6.38	6.27	6.20	6.46	6.46	6.28	6.20	6.19	
		Stride duration (s)	0.493	0.480	0.497	0.497	0.478	0.491	0.488	0.457	0.462	0.458	0.453	0.484	
		Stride efficiency (%)	59.78	61.10	58.79	57.49	63.66	61.37	60.11	65.15	65.23	61.67	60.11	59.97	
		Stride count	32.34	31.99	32.61	32.97	31.34	31.91	32.25	30.98	30.96	31.84	32.25	419.71	

10 m Stride length

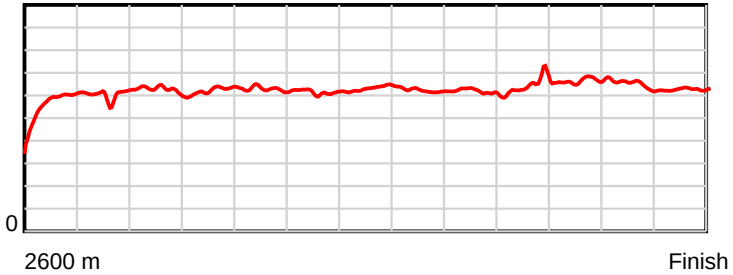

0.6 s Stride duration

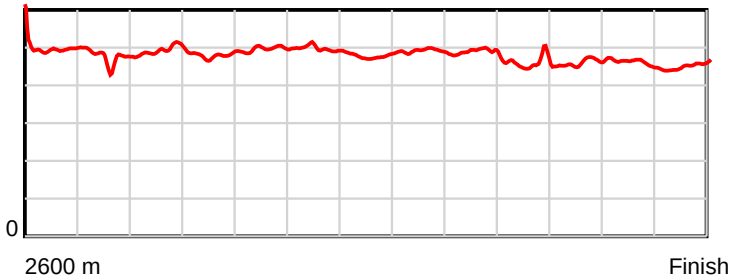

20 m/sec Speed

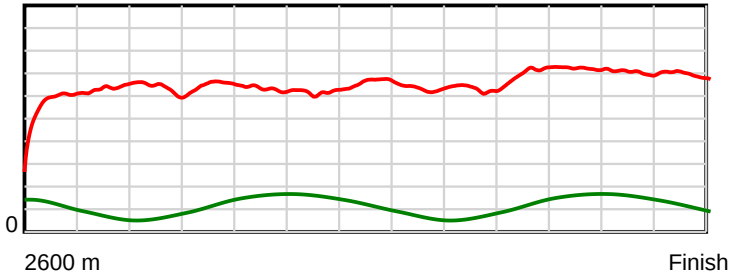

100 % Stride efficiency

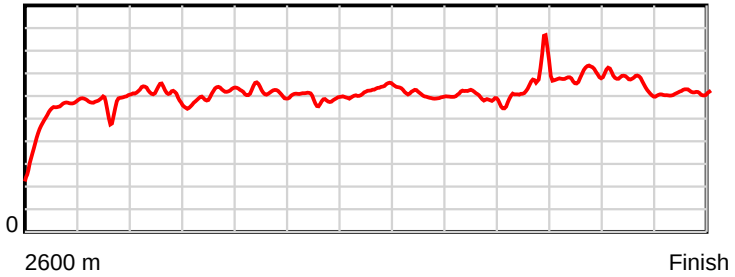

Note: Horizontal distance axis grid lines are 200m furlongs.

Disclaimer.
HRNZ and NZMTC and Thoroughbred Ratings Pty Ltd accepts no responsibility for the completeness or accuracy of any of the information contained herein, and makes no representations about its suitability for any particular purpose. Users should make their own judgements about those matters and/or seek independent advice. You assume all risks associated with use of the data provided on this page.

Race Results

May 03, 2019, Race 3, FAHEY FENCE HIRE TROT, Distance 2600m, Addington - Survey 3200m

Result	TAB no.	Horse (Barrier)	2600 to	2400m to
5th	8	**Stellar Succes... (10)**	**2400m**	**2200m**
		Position in running (margin)	-	2(0.0)
		Sectional time (s)	16.47	15.56
		Cumulative time (s)	203.42	186.95
		Speed (m/s)	12.14	12.85
		Stride length (m)	5.52	6.17
		Stride duration (s)	0.456	0.480
		Stride efficiency (%)	47.55	59.41
		Stride count	36.26	32.44

Disclaimer.
HRNZ and NZMTC and Thoroughbred Ratings Pty Ltd accepts no responsibility for the completeness or accuracy of any of the information contained herein, and makes no representations about its suitability for any particular purpose. Users should make their own judgements about those matters and/or seek independent advice. You assume all risks associated with use of the data provided on this page.

Race Results

May 03, 2019, Race 3, FAHEY FENCE HIRE TROT, Distance 2600m, Addington - Survey 3200m

Result	TAB no.	Horse (Barrier)	2200m to	2000m to	1800m to	1600m to	1400m to	1200m to	1000m to	800m to	600m to	400m to	200m to	Total or	Margin
5th	8	**Stellar Succes... (10)**	**2000m**	**1800m**	**1600m**	**1400m**	**1200m**	**1000m**	**800m**	**600m**	**400m**	**200m**	**WP**	**Average**	
		Position in running (margin)	2(2.1)	2(2.6)	2(2.2)	2(3.3)	3(2.3)	3(2.0)	3(2.5)	3(2.1)	3(1.7)	3(2.9)	3(1.9)		3.10
		Sectional time (s)	16.13	16.10	16.47	16.50	15.57	15.98	15.65	14.84	14.54	14.83	14.78		
		Cumulative time (s)	171.39	155.26	139.16	122.69	106.19	90.62	74.64	58.99	44.15	29.61	14.78	3:23.42	
		Speed (m/s)	12.40	12.42	12.14	12.12	12.85	12.52	12.78	13.48	13.76	13.49	13.53	12.78	
		Stride length (m)	6.08	6.07	5.99	6.01	6.23	6.14	6.23	6.35	6.33	6.21	6.13	6.10	
		Stride duration (s)	0.490	0.489	0.493	0.496	0.485	0.491	0.487	0.471	0.460	0.461	0.453	0.478	
		Stride efficiency (%)	57.74	57.64	56.07	56.44	60.69	58.90	60.55	62.92	62.63	60.35	58.68	58.23	
		Stride count	32.90	32.93	33.39	33.28	32.09	32.58	32.13	31.52	31.59	32.18	32.64	425.93	

10 m Stride length

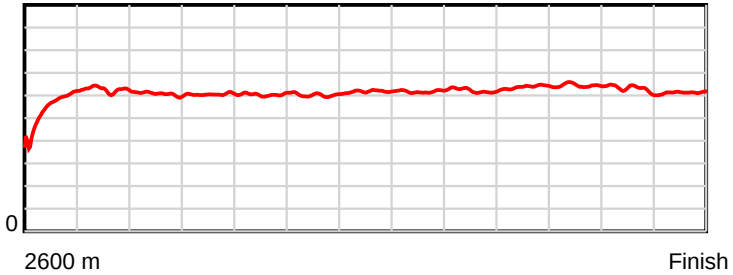

0.6 s Stride duration

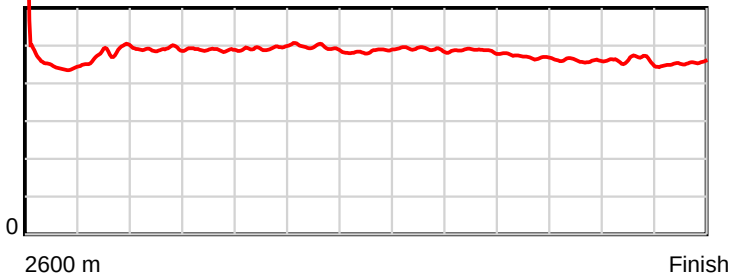

20 m/sec Speed

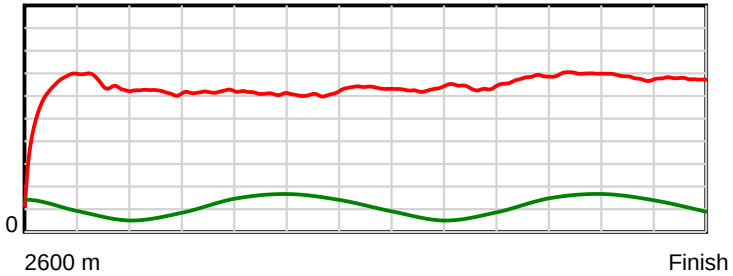

100 % Stride efficiency

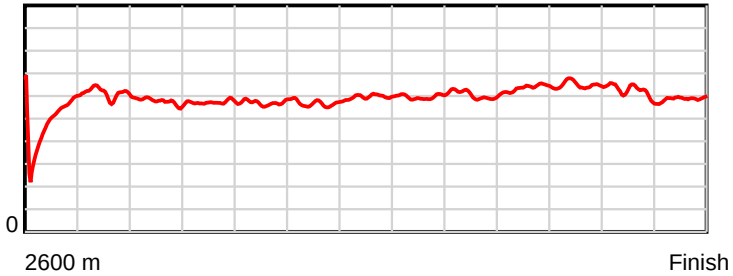

Note: Horizontal distance axis grid lines are 200m furlongs.

Disclaimer.
HRNZ and NZMTC and Thoroughbred Ratings Pty Ltd accepts no responsibility for the completeness or accuracy of any of the information contained herein, and makes no representations about its suitability for any particular purpose. Users should make their own judgements about those matters and/or seek independent advice. You assume all risks associated with use of the data provided on this page.

Race Results

May 03, 2019, Race 3, FAHEY FENCE HIRE TROT, Distance 2600m, Addington - Survey 3200m

Result	TAB no.	Horse (Barrier)	2600 to	2400m to
6th	11	**Sugar Cane (1)**	**2400m**	**2200m**
		Position in running (margin)	-	9(11.8)
		Sectional time (s)	18.47	15.58
		Cumulative time (s)	203.58	185.11
		Speed (m/s)	10.83	12.84
		Stride length (m)	5.38	5.63
		Stride duration (s)	0.457	0.438
		Stride efficiency (%)	45.31	49.48
		Stride count	37.14	35.54

Disclaimer.
HRNZ and NZMTC and Thoroughbred Ratings Pty Ltd accepts no responsibility for the completeness or accuracy of any of the information contained herein, and makes no representations about its suitability for any particular purpose. Users should make their own judgements about those matters and/or seek independent advice. You assume all risks associated with use of the data provided on this page.

Race Results

May 03, 2019, Race 3, FAHEY FENCE HIRE TROT, Distance 2600m, Addington - Survey 3200m

Result	TAB no.	Horse (Barrier)	2200m to	2000m to	1800m to	1600m to	1400m to	1200m to	1000m to	800m to	600m to	400m to	200m to	Total or	Margin
6th	11	**Sugar Cane (1)**	**2000m**	**1800m**	**1600m**	**1400m**	**1200m**	**1000m**	**800m**	**600m**	**400m**	**200m**	**WP**	**Average**	
		Position in running (margin)	7(14.0)	7(13.3)	7(9.7)	8(9.5)	8(8.3)	8(7.1)	8(7.5)	8(7.9)	4(2.2)	2(1.4)	2(1.5)		3.90
		Sectional time (s)	15.93	15.56	16.27	16.47	15.42	15.96	15.79	13.94	14.20	15.01	14.98		
		Cumulative time (s)	169.53	153.60	138.04	121.77	105.30	89.88	73.92	58.13	44.19	29.99	14.98	3:23.58	
		Speed (m/s)	12.55	12.85	12.29	12.14	12.97	12.53	12.67	14.35	14.08	13.32	13.35	12.77	
		Stride length (m)	5.71	5.79	5.66	5.63	5.88	5.74	5.80	6.03	5.91	5.73	5.79	5.74	
		Stride duration (s)	0.455	0.450	0.460	0.464	0.453	0.458	0.458	0.420	0.419	0.430	0.434	0.449	
		Stride efficiency (%)	50.97	52.39	49.99	49.52	54.02	51.56	52.53	56.77	54.53	51.34	52.43	51.50	
		Stride count	35.02	34.54	35.36	35.53	34.01	34.82	34.49	33.18	33.86	34.89	34.53	452.91	

10 m Stride length

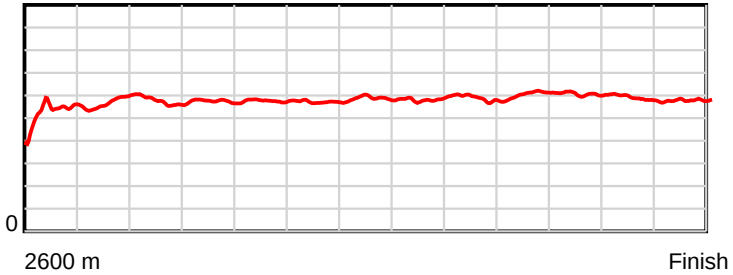

0.6 s Stride duration

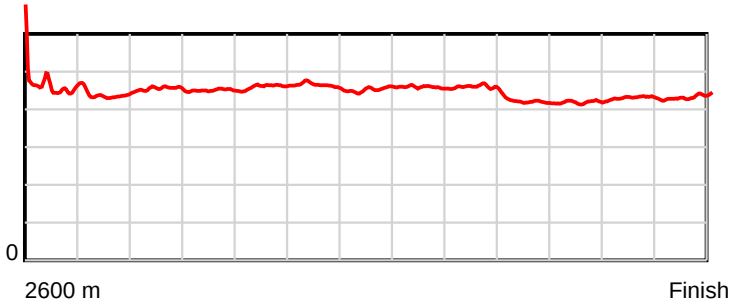

20 m/sec Speed

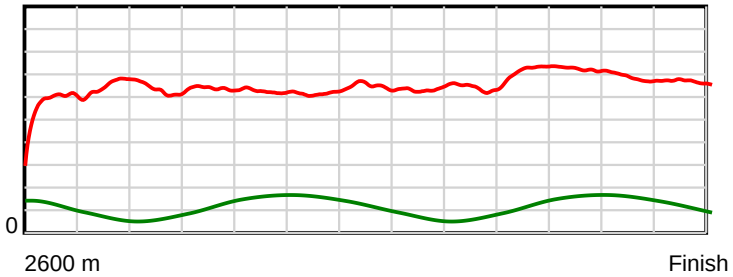

100 % Stride efficiency

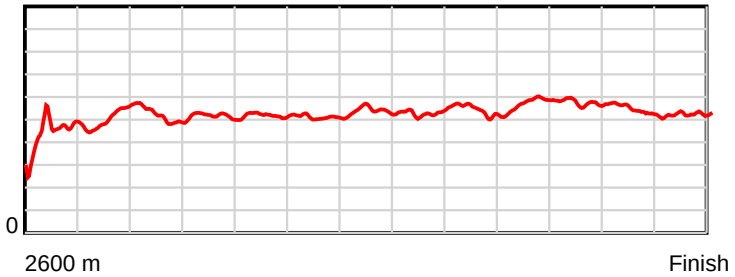

Note: Horizontal distance axis grid lines are 200m furlongs.

Disclaimer.
HRNZ and NZMTC and Thoroughbred Ratings Pty Ltd accepts no responsibility for the completeness or accuracy of any of the information contained herein, and makes no representations about its suitability for any particular purpose. Users should make their own judgements about those matters and/or seek independent advice. You assume all risks associated with use of the data provided on this page.

Race Results

May 03, 2019, Race 3, FAHEY FENCE HIRE TROT, Distance 2600m, Addington - Survey 3200m

Result	TAB no.	Horse (Barrier)	2600 to	2400m to
7th	3	**Easy Pickings (6)**	**2400m**	**2200m**
		Position in running (margin)	-	7(10.0)
		Sectional time (s)	17.96	16.30
		Cumulative time (s)	204.53	186.57
		Speed (m/s)	11.14	12.27
		Stride length (m)	5.16	5.51
		Stride duration (s)	0.465	0.449
		Stride efficiency (%)	41.56	47.36
		Stride count	38.78	36.33

Disclaimer.
HRNZ and NZMTC and Thoroughbred Ratings Pty Ltd accepts no responsibility for the completeness or accuracy of any of the information contained herein, and makes no representations about its suitability for any particular purpose. Users should make their own judgements about those matters and/or seek independent advice. You assume all risks associated with use of the data provided on this page.

Race Results

May 03, 2019, Race 3, FAHEY FENCE HIRE TROT, Distance 2600m, Addington - Survey 3200m

Result	TAB no.	Horse (Barrier)	2200m to	2000m to	1800m to	1600m to	1400m to	1200m to	1000m to	800m to	600m to	400m to	200m to	Total or	Margin
7th	3	**Easy Pickings (6)**	**2000m**	**1800m**	**1600m**	**1400m**	**1200m**	**1000m**	**800m**	**600m**	**400m**	**200m**	**WP**	**Average**	
		Position in running (margin)	8(16.5)	9(16.4)	9(12.1)	9(11.5)	9(10.6)	9(9.0)	10(9.7)	10(9.9)	6(3.4)	4(3.5)	5(2.5)		9.30
		Sectional time (s)	16.03	15.44	16.20	16.52	15.34	16.03	15.75	13.81	14.35	14.83	15.97		
		Cumulative time (s)	170.27	154.24	138.80	122.60	106.08	90.74	74.71	58.96	45.15	30.80	15.97	3:24.53	
		Speed (m/s)	12.48	12.95	12.35	12.11	13.04	12.48	12.70	14.48	13.94	13.49	12.52	12.71	
		Stride length (m)	5.52	5.75	5.62	5.56	5.88	5.63	5.66	5.89	5.86	5.39	5.44	5.60	
		Stride duration (s)	0.442	0.444	0.455	0.459	0.451	0.452	0.445	0.407	0.420	0.400	0.434	0.440	
		Stride efficiency (%)	47.60	51.68	49.31	48.31	54.00	49.62	50.00	54.17	53.58	45.39	46.27	48.95	
		Stride count	36.24	34.78	35.60	35.97	34.02	35.49	35.36	33.97	34.16	37.11	36.75	464.56	

10 m Stride length

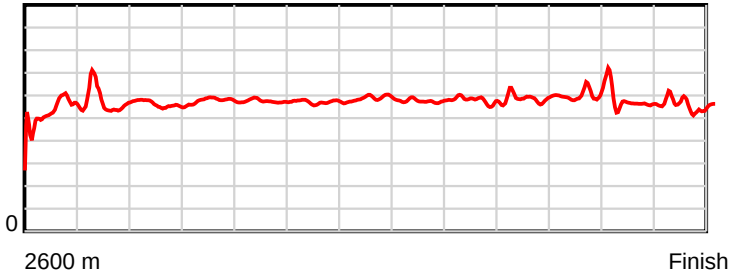

0.6 s Stride duration

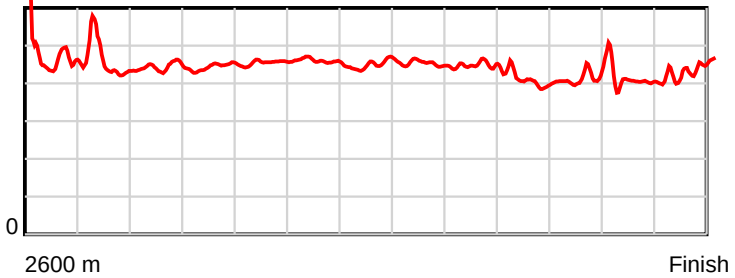

20 m/sec Speed

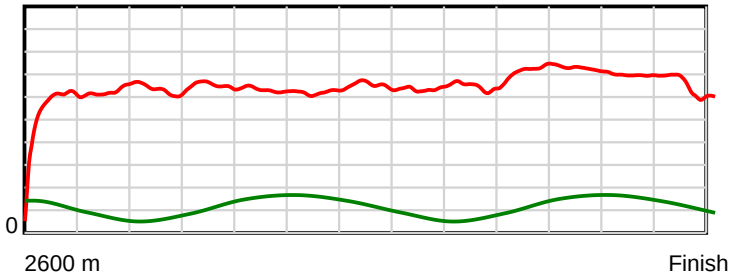

100 % Stride efficiency

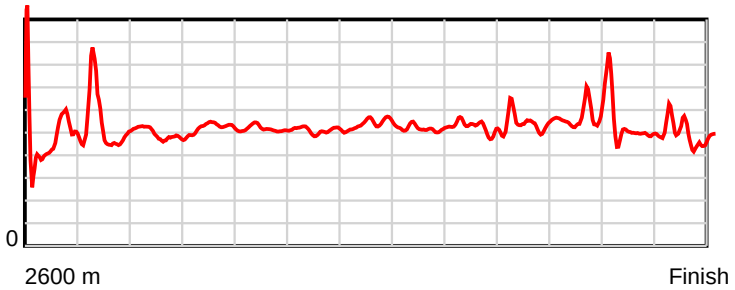

Note: Horizontal distance axis grid lines are 200m furlongs.

Disclaimer.
HRNZ and NZMTC and Thoroughbred Ratings Pty Ltd accepts no responsibility for the completeness or accuracy of any of the information contained herein, and makes no representations about its suitability for any particular purpose. Users should make their own judgements about those matters and/or seek independent advice. You assume all risks associated with use of the data provided on this page.

Race Results

May 03, 2019, Race 3, FAHEY FENCE HIRE TROT, Distance 2600m, Addington - Survey 3200m

Result	TAB no.	Horse (Barrier)	2600 to	2400m to
8th	15	**Rachmaninov (2)**	**2400m**	**2200m**
		Position in running (margin)	-	5(6.4)
		Sectional time (s)	17.65	15.65
		Cumulative time (s)	204.85	187.20
		Speed (m/s)	11.33	12.78
		Stride length (m)	5.75	6.21
		Stride duration (s)	0.474	0.486
		Stride efficiency (%)	51.75	60.27
		Stride count	34.75	32.20

Disclaimer.
HRNZ and NZMTC and Thoroughbred Ratings Pty Ltd accepts no responsibility for the completeness or accuracy of any of the information contained herein, and makes no representations about its suitability for any particular purpose. Users should make their own judgements about those matters and/or seek independent advice. You assume all risks associated with use of the data provided on this page.

Race Results

May 03, 2019, Race 3, FAHEY FENCE HIRE TROT, Distance 2600m, Addington - Survey 3200m

Result	TAB no.	Horse (Barrier)	2200m to	2000m to	1800m to	1600m to	1400m to	1200m to	1000m to	800m to	600m to	400m to	200m to	Total or	Margin
8th	15	**Rachmaninov (2)**	**2000m**	**1800m**	**1600m**	**1400m**	**1200m**	**1000m**	**800m**	**600m**	**400m**	**200m**	**WP**	**Average**	
		Position in running (margin)	5(9.0)	5(8.9)	5(5.8)	5(5.7)	5(4.2)	4(3.4)	4(3.5)	4(4.1)	5(3.2)	9(7.4)	9(6.5)		11.00
		Sectional time (s)	16.03	15.64	16.30	16.40	15.49	15.92	15.82	14.73	15.03	14.85	15.34		
		Cumulative time (s)	171.55	155.52	139.88	123.58	107.18	91.69	75.77	59.95	45.22	30.19	15.34	3:24.85	
		Speed (m/s)	12.48	12.79	12.27	12.20	12.91	12.56	12.64	13.58	13.31	13.47	13.04	12.69	
		Stride length (m)	6.06	6.31	6.04	6.11	6.39	6.19	6.18	6.51	6.25	6.28	6.47	6.21	
		Stride duration (s)	0.486	0.494	0.492	0.501	0.495	0.492	0.489	0.480	0.469	0.466	0.496	0.489	
		Stride efficiency (%)	57.37	62.29	56.95	58.30	63.78	59.79	59.78	66.29	61.00	61.62	65.43	60.18	
		Stride count	33.01	31.68	33.13	32.74	31.30	32.33	32.34	30.71	32.01	31.85	30.91	418.96	

10 m Stride length

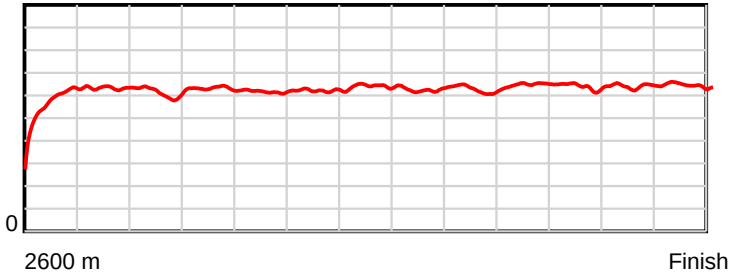

0.6 s Stride duration

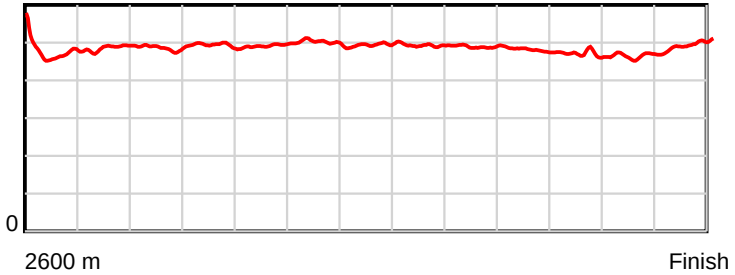

20 m/sec Speed

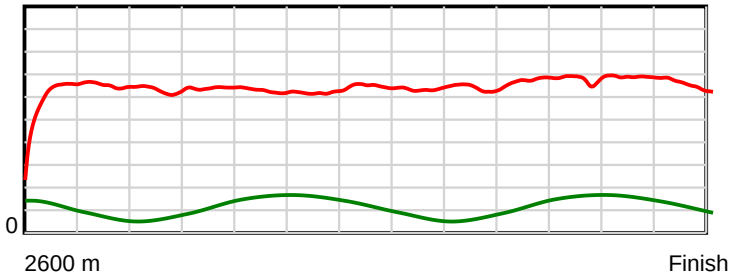

100 % Stride efficiency

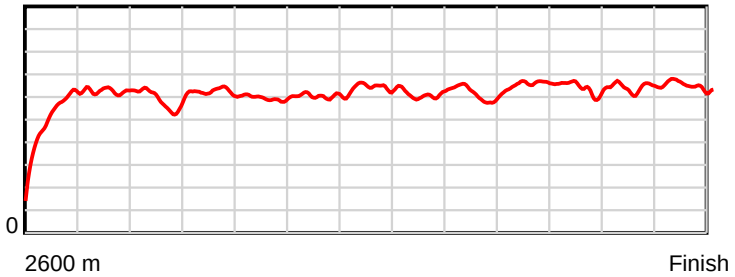

Note: Horizontal distance axis grid lines are 200m furlongs.

Disclaimer.
HRNZ and NZMTC and Thoroughbred Ratings Pty Ltd accepts no responsibility for the completeness or accuracy of any of the information contained herein, and makes no representations about its suitability for any particular purpose. Users should make their own judgements about those matters and/or seek independent advice. You assume all risks associated with use of the data provided on this page.

Race Results

May 03, 2019, Race 3, FAHEY FENCE HIRE TROT, Distance 2600m, Addington - Survey 3200m

Result	TAB no.	Horse (Barrier)	2600 to	2400m to
9th	4	**Majestic Manne... (7)**	**2400m**	**2200m**
		Position in running (margin)	-	8(11.6)
		Sectional time (s)	18.40	16.37
		Cumulative time (s)	206.68	188.28
		Speed (m/s)	10.87	12.22
		Stride length (m)	5.03	5.57
		Stride duration (s)	0.456	0.456
		Stride efficiency (%)	39.58	48.46
		Stride count	39.74	35.91

Disclaimer.
HRNZ and NZMTC and Thoroughbred Ratings Pty Ltd accepts no responsibility for the completeness or accuracy of any of the information contained herein, and makes no representations about its suitability for any particular purpose. Users should make their own judgements about those matters and/or seek independent advice. You assume all risks associated with use of the data provided on this page.

Race Results

May 03, 2019, Race 3, FAHEY FENCE HIRE TROT, Distance 2600m, Addington - Survey 3200m

Result	TAB no.	Horse (Barrier)	2200m to	2000m to	1800m to	1600m to	1400m to	1200m to	1000m to	800m to	600m to	400m to	200m to	Total or	Margin
9th	4	**Majestic Manne... (7)**	**2000m**	**1800m**	**1600m**	**1400m**	**1200m**	**1000m**	**800m**	**600m**	**400m**	**200m**	**WP**	**Average**	
		Position in running (margin)	10(18.6)	10(18.7)	10(14.1)	10(13.7)	10(12.4)	11(11.3)	11(11.7)	11(12.1)	10(7.0)	10(7.4)	8(5.1)		21.20
		Sectional time (s)	16.07	15.38	16.24	16.44	15.43	15.99	15.78	14.04	14.40	14.61	17.53		
		Cumulative time (s)	171.91	155.84	140.46	124.22	107.78	92.35	76.36	60.58	46.54	32.14	17.53	3:26.68	
		Speed (m/s)	12.45	13.00	12.32	12.17	12.96	12.51	12.67	14.25	13.89	13.69	11.41	12.58	
		Stride length (m)	5.84	5.86	5.64	5.57	6.15	5.77	5.69	5.91	6.40	5.78	5.19	5.70	
		Stride duration (s)	0.469	0.450	0.458	0.458	0.474	0.461	0.449	0.415	0.461	0.422	0.455	0.453	
		Stride efficiency (%)	53.22	53.60	49.62	48.42	59.12	52.06	50.56	54.56	64.01	52.24	42.13	50.80	
		Stride count	34.27	34.15	35.49	35.93	32.52	34.65	35.16	33.85	31.25	34.59	38.52	456.03	

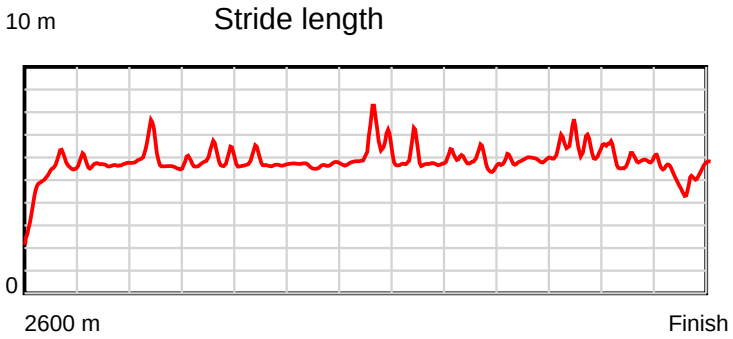

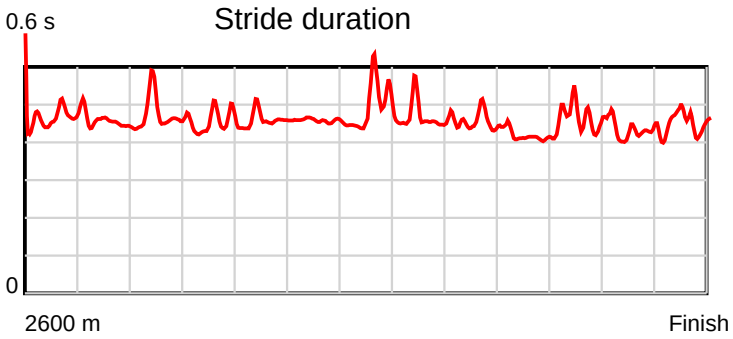

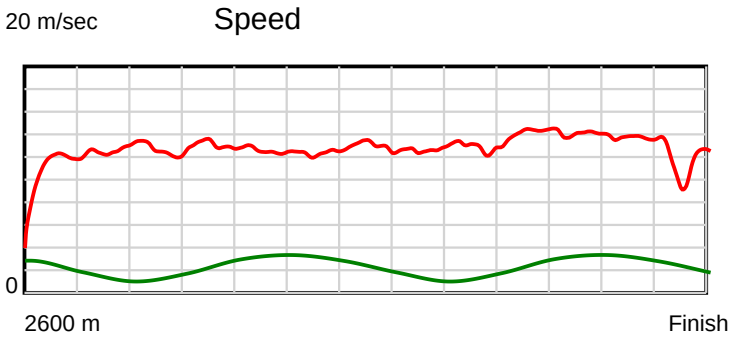

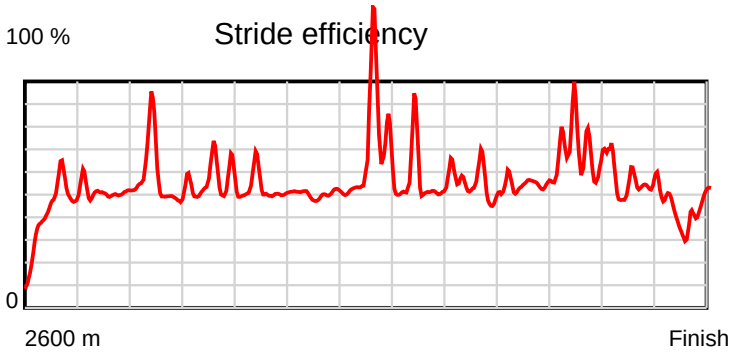

Note: Horizontal distance axis grid lines are 200m furlongs.

Disclaimer.
HRNZ and NZMTC and Thoroughbred Ratings Pty Ltd accepts no responsibility for the completeness or accuracy of any of the information contained herein, and makes no representations about its suitability for any particular purpose. Users should make their own judgements about those matters and/or seek independent advice. You assume all risks associated with use of the data provided on this page.

Race Results

May 03, 2019, Race 3, FAHEY FENCE HIRE TROT, Distance 2600m, Addington - Survey 3200m

Result	TAB no.	Horse (Barrier)	2600 to	2400m to
10th	6	**Unique Marshal... (8)**	**2400m**	**2200m**
		Position in running (margin)	-	4(4.0)
		Sectional time (s)	17.43	15.66
		Cumulative time (s)	210.21	192.78
		Speed (m/s)	11.47	12.77
		Stride length (m)	5.67	6.11
		Stride duration (s)	0.476	0.479
		Stride efficiency (%)	50.15	58.35
		Stride count	35.30	32.73

Disclaimer.
HRNZ and NZMTC and Thoroughbred Ratings Pty Ltd accepts no responsibility for the completeness or accuracy of any of the information contained herein, and makes no representations about its suitability for any particular purpose. Users should make their own judgements about those matters and/or seek independent advice. You assume all risks associated with use of the data provided on this page.

Race Results

May 03, 2019, Race 3, FAHEY FENCE HIRE TROT, Distance 2600m, Addington - Survey 3200m

Result	TAB no.	Horse (Barrier)	2200m to	2000m to	1800m to	1600m to	1400m to	1200m to	1000m to	800m to	600m to	400m to	200m to	Total or	Margin
10th	6	**Unique Marshal... (8)**	**2000m**	**1800m**	**1600m**	**1400m**	**1200m**	**1000m**	**800m**	**600m**	**400m**	**200m**	**WP**	**Average**	
		Position in running (margin)	4(6.7)	4(6.6)	3(3.6)	3(3.4)	2(1.9)	2(1.1)	2(1.6)	2(2.0)	2(1.4)	7(5.5)	10(29.4)		40.80
		Sectional time (s)	16.02	15.65	16.28	16.41	15.48	15.99	15.78	14.79	15.02	18.98	16.72		
		Cumulative time (s)	177.12	161.10	145.45	129.17	112.76	97.28	81.29	65.51	50.72	35.70	16.72	3:30.21	
		Speed (m/s)	12.48	12.78	12.29	12.19	12.92	12.51	12.67	13.52	13.32	10.54	11.96	12.37	
		Stride length (m)	6.04	6.14	6.00	5.97	6.20	6.04	6.07	6.20	6.16	4.87	5.96	5.93	
		Stride duration (s)	0.484	0.481	0.488	0.490	0.480	0.483	0.479	0.458	0.463	0.462	0.498	0.480	
		Stride efficiency (%)	57.05	58.93	56.30	55.68	60.12	56.92	57.58	60.04	59.24	37.03	55.49	55.01	
		Stride count	33.10	32.57	33.32	33.50	32.24	33.14	32.95	32.26	32.48	41.08	33.56	438.23	

10 m

Stride length

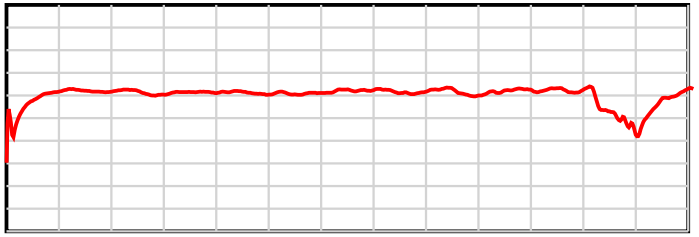

0

2600 m

Finish

0.6 s

Stride duration

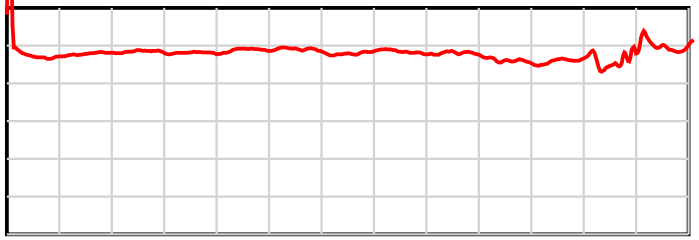

0

2600 m

Finish

20 m/sec

Speed

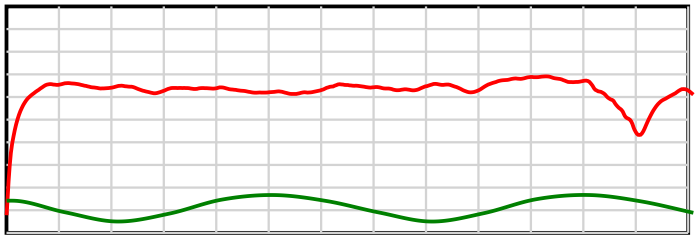

0

2600 m

Finish

100 %

Stride efficiency

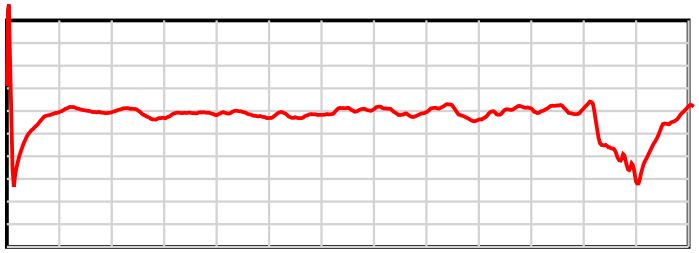

0

2600 m

Finish

Note: Horizontal distance axis grid lines are 200m furlongs.

Disclaimer.
HRNZ and NZMTC and Thoroughbred Ratings Pty Ltd accepts no responsibility for the completeness or accuracy of any of the information contained herein, and makes no representations about its suitability for any particular purpose. Users should make their own judgements about those matters and/or seek independent advice. You assume all risks associated with use of the data provided on this page.

Race Results

May 03, 2019, Race 3, FAHEY FENCE HIRE TROT, Distance 2600m, Addington - Survey 3200m

Result	TAB no.	Horse (Barrier)	2600 to	2400m to
11th	2	**Midnight Sioux (5)**	**2400m**	**2200m**
		Position in running (margin)	-	12(38.7)
		Sectional time (s)	23.04	16.70
		Cumulative time (s)	210.35	187.31
		Speed (m/s)	8.68	11.98
		Stride length (m)	4.20	5.82
		Stride duration (s)	0.474	0.486
		Stride efficiency (%)	27.51	52.87
		Stride count	47.67	34.38

Disclaimer.
HRNZ and NZMTC and Thoroughbred Ratings Pty Ltd accepts no responsibility for the completeness or accuracy of any of the information contained herein, and makes no representations about its suitability for any particular purpose. Users should make their own judgements about those matters and/or seek independent advice. You assume all risks associated with use of the data provided on this page.

Race Results

May 03, 2019, Race 3, FAHEY FENCE HIRE TROT, Distance 2600m, Addington - Survey 3200m

Result	TAB no.	Horse (Barrier)	2200m to	2000m to	1800m to	1600m to	1400m to	1200m to	1000m to	800m to	600m to	400m to	200m to	Total or	Margin
11th	2	**Midnight Sioux (5)**	**2000m**	**1800m**	**1600m**	**1400m**	**1200m**	**1000m**	**800m**	**600m**	**400m**	**200m**	**WP**	**Average**	
		Position in running (margin)	12(47.7)	12(46.3)	12(40.6)	12(35.3)	12(27.8)	12(23.6)	12(19.4)	12(17.9)	12(19.0)	11(28.3)	11(34.7)		41.60
		Sectional time (s)	15.82	15.21	15.42	15.40	14.91	15.22	15.46	15.07	15.89	16.07	16.14		
		Cumulative time (s)	170.61	154.79	139.58	124.16	108.76	93.85	78.63	63.17	48.10	32.21	16.14	3:30.35	
		Speed (m/s)	12.64	13.15	12.97	12.99	13.41	13.14	12.94	13.27	12.59	12.45	12.39	12.36	
		Stride length (m)	6.00	6.17	6.08	6.06	6.26	6.15	6.06	6.12	5.95	5.87	5.96	5.84	
		Stride duration (s)	0.475	0.469	0.469	0.467	0.467	0.468	0.468	0.461	0.473	0.472	0.481	0.473	
		Stride efficiency (%)	56.32	59.44	57.80	57.33	61.26	59.08	57.31	58.51	55.37	53.92	55.47	53.32	
		Stride count	33.31	32.43	32.89	33.02	31.94	32.53	33.02	32.69	33.60	34.05	33.57	445.10	

10 m

Stride length

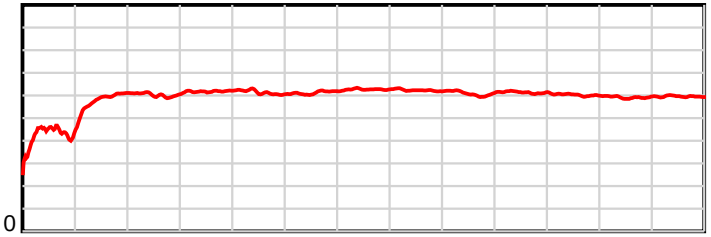

0.6 s

Stride duration

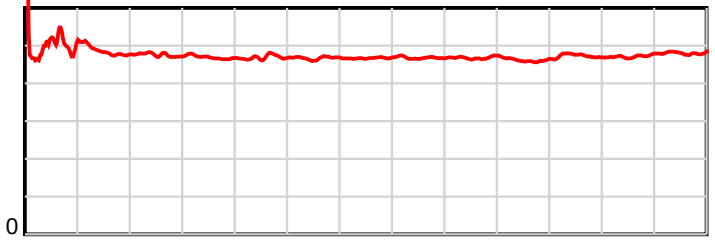

20 m/sec

Speed

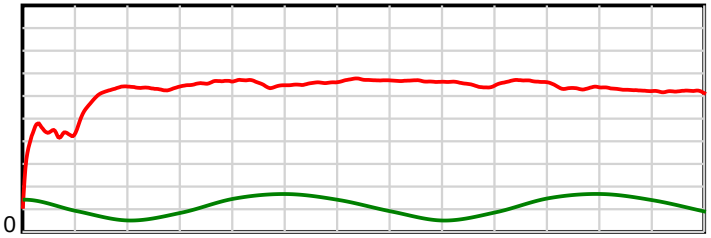

100 %

Stride efficiency

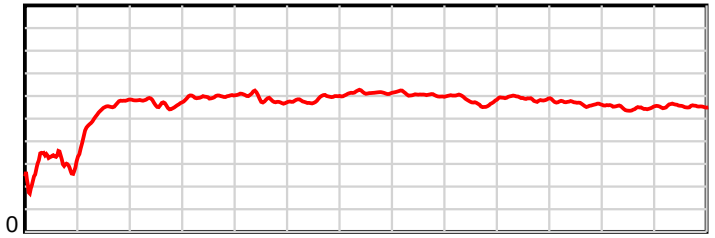

Note: Horizontal distance axis grid lines are 200m furlongs.

Disclaimer.
HRNZ and NZMTC and Thoroughbred Ratings Pty Ltd accepts no responsibility for the completeness or accuracy of any of the information contained herein, and makes no representations about its suitability for any particular purpose. Users should make their own judgements about those matters and/or seek independent advice. You assume all risks associated with use of the data provided on this page.

Race Results

May 03, 2019, Race 3, FAHEY FENCE HIRE TROT, Distance 2600m, Addington - Survey 3200m

Result	TAB no.	Horse (Barrier)	2600 to	2400m to
12th	14	**Michelle (3)**	**2400m**	**2200m**
		Position in running (margin)	-	10(13.9)
		Sectional time (s)	18.99	15.84
		Cumulative time (s)	211.54	192.55
		Speed (m/s)	10.53	12.63
		Stride length (m)	5.69	6.04
		Stride duration (s)	0.488	0.478
		Stride efficiency (%)	50.63	56.93
		Stride count	35.14	33.14

Disclaimer.
HRNZ and NZMTC and Thoroughbred Ratings Pty Ltd accepts no responsibility for the completeness or accuracy of any of the information contained herein, and makes no representations about its suitability for any particular purpose. Users should make their own judgements about those matters and/or seek independent advice. You assume all risks associated with use of the data provided on this page.

Race Results

May 03, 2019, Race 3, FAHEY FENCE HIRE TROT, Distance 2600m, Addington - Survey 3200m

Result	TAB no.	Horse (Barrier)	2200m to	2000m to	1800m to	1600m to	1400m to	1200m to	1000m to	800m to	600m to	400m to	200m to	Total or	Margin
12th	14	**Michelle (3)**	**2000m**	**1800m**	**1600m**	**1400m**	**1200m**	**1000m**	**800m**	**600m**	**400m**	**200m**	**WP**	**Average**	
		Position in running (margin)	9(17.7)	8(14.6)	8(10.0)	7(7.9)	7(6.5)	7(6.1)	7(6.7)	7(6.6)	11(14.0)	12(47.8)	12(48.0)		48.20
		Sectional time (s)	15.53	15.40	15.94	16.42	15.55	16.01	15.70	16.12	19.97	15.02	15.05		
		Cumulative time (s)	176.71	161.18	145.78	129.84	113.42	97.87	81.86	66.16	50.04	30.07	15.05	3:31.54	
		Speed (m/s)	12.88	12.99	12.55	12.18	12.86	12.49	12.74	12.41	10.02	13.32	13.29	12.29	
		Stride length (m)	6.04	6.10	6.02	5.89	6.15	6.03	6.05	5.64	4.60	6.03	6.18	5.85	
		Stride duration (s)	0.469	0.469	0.480	0.483	0.478	0.483	0.475	0.455	0.459	0.453	0.465	0.476	
		Stride efficiency (%)	57.06	58.06	56.61	54.16	59.13	56.88	57.21	49.67	33.07	56.82	59.74	53.45	
		Stride count	33.10	32.81	33.23	33.97	32.51	33.15	33.05	35.47	43.48	33.17	32.35	444.57	

10 m

Stride length

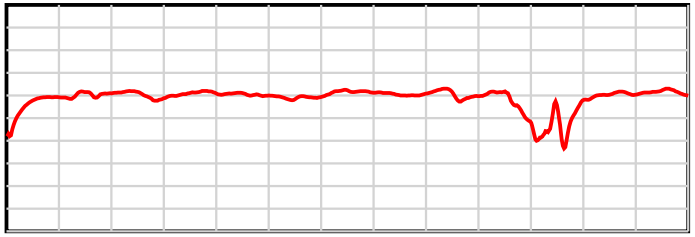

0

2600 m

Finish

0.6 s

Stride duration

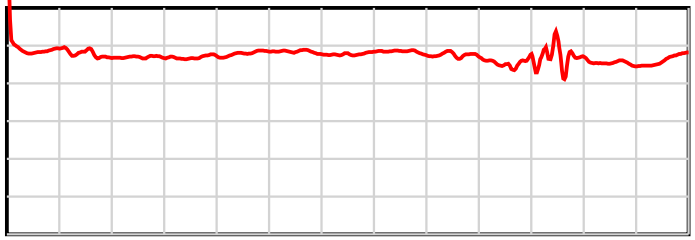

0

2600 m

Finish

20 m/sec

Speed

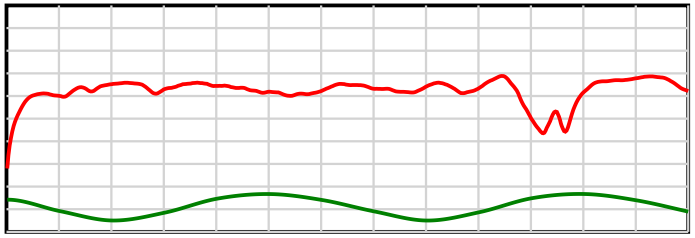

0

2600 m

Finish

100 %

Stride efficiency

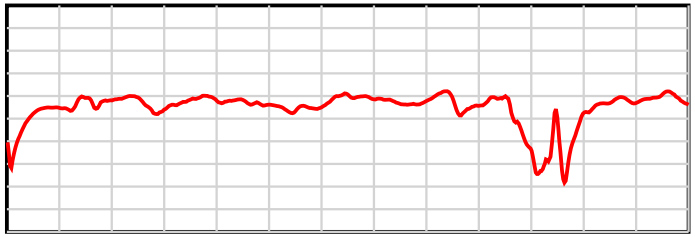

0

2600 m

Finish

Note: Horizontal distance axis grid lines are 200m furlongs.

Disclaimer.
HRNZ and NZMTC and Thoroughbred Ratings Pty Ltd accepts no responsibility for the completeness or accuracy of any of the information contained herein, and makes no representations about its suitability for any particular purpose. Users should make their own judgements about those matters and/or seek independent advice. You assume all risks associated with use of the data provided on this page.