Race Results

NZ Metropolitan Trotting Club Inc, HRNZ, November 29, 2019

Compilation date: November 29, 2019, 8:04:27 PM (NZDT)

Copyright © 2019 HRNZ and NZMTC. All rights reserved.

Trademarks.
StrideMASTER is a registered trademark of Thoroughbred Ratings Pty Ltd.

Disclaimer.
HRNZ and NZMTC and Thoroughbred Ratings Pty Ltd accepts no responsibility for the completeness or accuracy of any of the information contained herein, and makes no representations about its suitability for any particular purpose. Users should make their own judgements about those matters and/or seek independent advice. You assume all risks associated with use of the data provided on this page.

Race Results

November 29, 2019, Race 5, PRIME PANELS MOBILE PACE, Distance 1980m, Addington - Survey 1980m

Result	TAB no.	Horse (Barrier)	1980 to	1800m to	1600m to	1400m to	1200m to	1000m to	800m to	600m to	400m to	200m to	Total or	Margin
1st	8	**Jazzy Star (6)**	**1800m**	**1600m**	**1400m**	**1200m**	**1000m**	**800m**	**600m**	**400m**	**200m**	**WP**	**Average**	
		Position in running (margin)	-	3(1.9)	2(0.3)	1(0.0)	1(0.0)	1(0.0)	1(0.0)	2(0.7)	1(0.0)	1(0.0)		0.00
		Sectional time (s)	11.78	14.59	15.11	15.66	15.97	15.97	13.94	13.50	13.64	14.01		
		Cumulative time (s)	144.17	132.39	117.80	102.69	87.03	71.06	55.09	41.15	27.65	14.01	2:24.17	
		Speed (m/s)	15.28	13.71	13.24	12.77	12.52	12.52	14.35	14.81	14.66	14.28	13.73	
		Stride length (m)	6.41	5.97	6.02	5.85	5.86	5.78	6.22	6.33	6.04	5.97	6.04	
		Stride duration (s)	0.413	0.436	0.455	0.458	0.468	0.461	0.433	0.427	0.412	0.418	0.440	
		Stride efficiency (%)	64.28	55.76	56.70	53.55	53.74	52.13	60.45	62.54	57.10	55.67	56.94	
		Stride count	28.07	33.48	33.20	34.16	34.10	34.63	32.16	31.62	33.09	33.51	328.02	

10 m Stride length

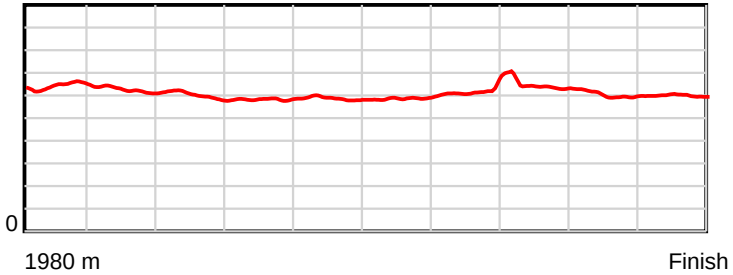

0.6 s Stride duration

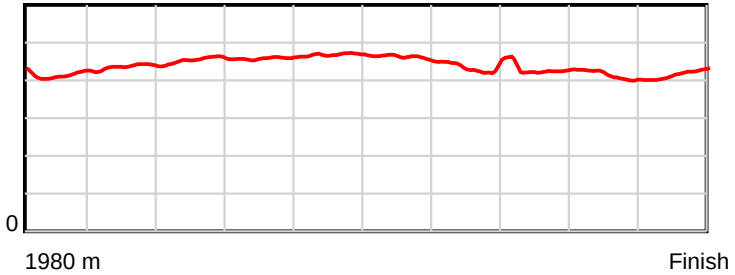

20 m/sec Speed

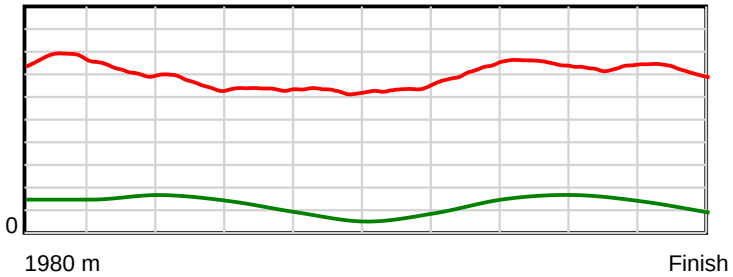

100 % Stride efficiency

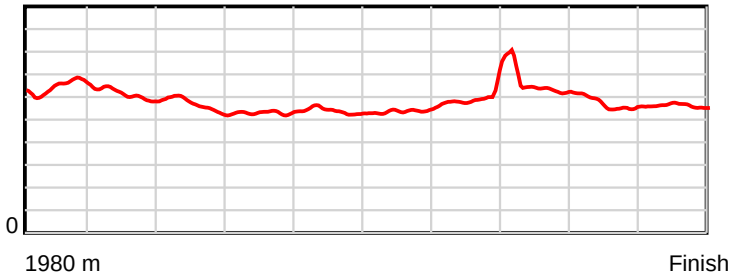

Note: Horizontal distance axis grid lines are 200m furlongs.

Disclaimer.
HRNZ and NZMTC and Thoroughbred Ratings Pty Ltd accepts no responsibility for the completeness or accuracy of any of the information contained herein, and makes no representations about its suitability for any particular purpose. Users should make their own judgements about those matters and/or seek independent advice. You assume all risks associated with use of the data provided on this page.

Race Results

November 29, 2019, Race 5, PRIME PANELS MOBILE PACE, Distance 1980m, Addington - Survey 1980m

Result	TAB no.	Horse (Barrier)	1980 to	1800m to	1600m to	1400m to	1200m to	1000m to	800m to	600m to	400m to	200m to	Total or	Margin
2nd	7	**Bringitonhome (5)**	**1800m**	**1600m**	**1400m**	**1200m**	**1000m**	**800m**	**600m**	**400m**	**200m**	**WP**	**Average**	
		Position in running (margin)	-	1(0.0)	1(0.0)	2(2.0)	2(2.2)	2(1.5)	3(1.8)	3(2.2)	3(1.2)	2(0.0)		2.60
		Sectional time (s)	11.51	14.86	15.49	15.70	15.85	16.01	13.90	13.44	13.76	14.11		
		Cumulative time (s)	144.63	133.12	118.26	102.77	87.07	71.22	55.21	41.31	27.87	14.11	2:24.63	
		Speed (m/s)	15.64	13.46	12.91	12.74	12.62	12.49	14.39	14.88	14.53	14.17	13.69	
		Stride length (m)	6.77	6.41	6.21	6.27	6.24	6.07	6.58	6.70	6.52	6.51	6.42	
		Stride duration (s)	0.429	0.476	0.481	0.492	0.495	0.486	0.457	0.450	0.449	0.459	0.469	
		Stride efficiency (%)	71.70	64.24	60.21	61.48	60.87	57.66	67.63	70.15	66.49	66.24	64.39	
		Stride count	26.57	31.19	32.22	31.88	32.04	32.93	30.40	29.85	30.66	30.72	308.46	

10 m Stride length

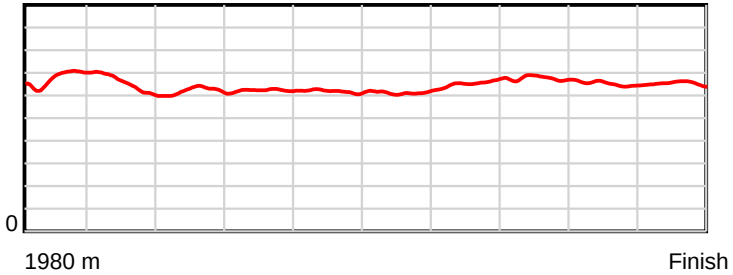

0.6 s Stride duration

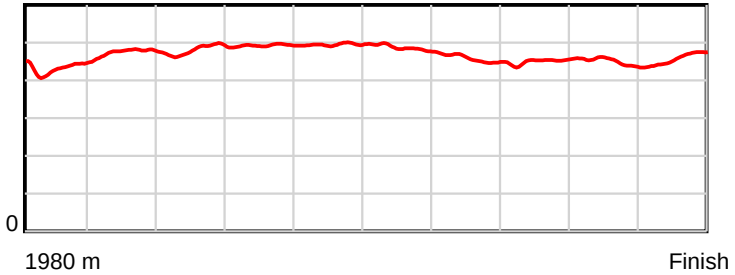

20 m/sec Speed

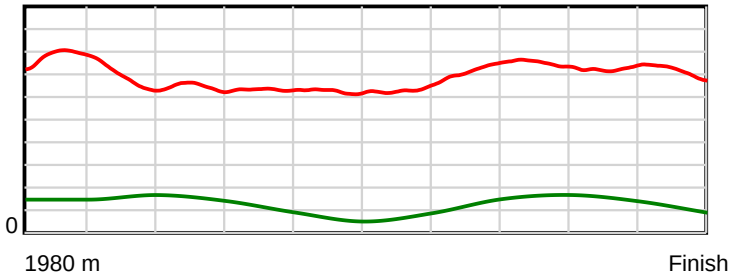

100 % Stride efficiency

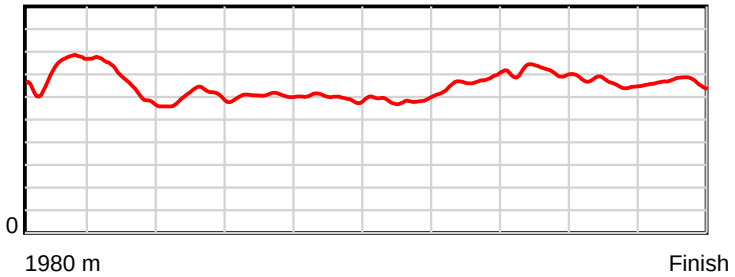

Note: Horizontal distance axis grid lines are 200m furlongs.

Disclaimer.
HRNZ and NZMTC and Thoroughbred Ratings Pty Ltd accepts no responsibility for the completeness or accuracy of any of the information contained herein, and makes no representations about its suitability for any particular purpose. Users should make their own judgements about those matters and/or seek independent advice. You assume all risks associated with use of the data provided on this page.

Race Results

November 29, 2019, Race 5, PRIME PANELS MOBILE PACE, Distance 1980m, Addington - Survey 1980m

Result	TAB no.	Horse (Barrier)	1980 to	1800m to	1600m to	1400m to	1200m to	1000m to	800m to	600m to	400m to	200m to	Total or	Margin
3rd	9	**Mikey Maguire (7)**	**1800m**	**1600m**	**1400m**	**1200m**	**1000m**	**800m**	**600m**	**400m**	**200m**	**WP**	**Average**	
		Position in running (margin)	-	6(4.3)	4(3.2)	4(4.8)	3(3.9)	3(2.3)	2(1.7)	1(0.0)	2(0.8)	3(2.1)		3.10
		Sectional time (s)	12.17	14.68	15.42	15.51	15.71	15.86	13.55	13.75	13.85	14.23		
		Cumulative time (s)	144.73	132.56	117.88	102.46	86.95	71.24	55.38	41.83	28.08	14.23	2:24.73	
		Speed (m/s)	14.79	13.62	12.97	12.89	12.73	12.61	14.76	14.55	14.44	14.05	13.68	
		Stride length (m)	6.54	6.09	5.96	6.00	5.95	5.86	6.40	6.34	6.27	6.29	6.16	
		Stride duration (s)	0.438	0.447	0.459	0.465	0.467	0.465	0.434	0.436	0.434	0.448	0.450	
		Stride efficiency (%)	66.87	57.95	55.46	56.19	55.34	53.73	64.06	62.81	61.41	61.85	59.28	
		Stride count	27.52	32.84	33.57	33.35	33.61	34.11	31.24	31.55	31.90	31.79	321.48	

10 m Stride length

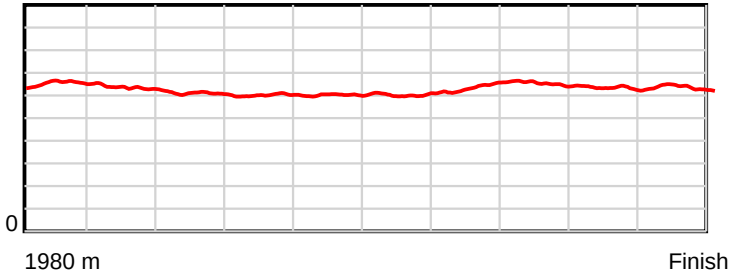

0.6 s Stride duration

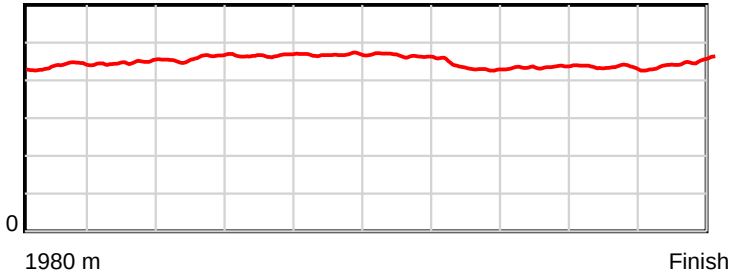

20 m/sec Speed

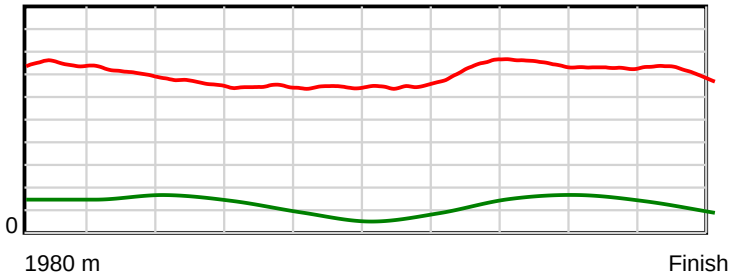

100 % Stride efficiency

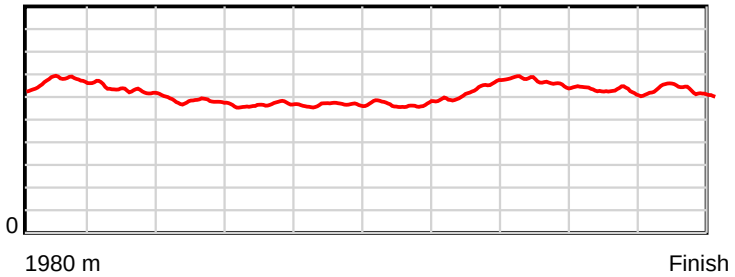

Note: Horizontal distance axis grid lines are 200m furlongs.

Disclaimer.
HRNZ and NZMTC and Thoroughbred Ratings Pty Ltd accepts no responsibility for the completeness or accuracy of any of the information contained herein, and makes no representations about its suitability for any particular purpose. Users should make their own judgements about those matters and/or seek independent advice. You assume all risks associated with use of the data provided on this page.

Race Results

November 29, 2019, Race 5, PRIME PANELS MOBILE PACE, Distance 1980m, Addington - Survey 1980m

Result	TAB no.	Horse (Barrier)	1980 to	1800m to	1600m to	1400m to	1200m to	1000m to	800m to	600m to	400m to	200m to	Total or	Margin
4th	3	**Franco Hampton (2)**	**1800m**	**1600m**	**1400m**	**1200m**	**1000m**	**800m**	**600m**	**400m**	**200m**	**WP**	**Average**	
		Position in running (margin)	-	2(1.9)	3(1.7)	3(4.0)	4(4.2)	4(3.8)	5(3.5)	6(4.0)	5(3.7)	5(4.6)		5.70
		Sectional time (s)	11.86	14.83	15.54	15.70	15.90	15.92	13.92	13.55	13.80	14.17		
		Cumulative time (s)	145.19	133.33	118.50	102.96	87.26	71.36	55.44	41.52	27.97	14.17	2:25.19	
		Speed (m/s)	15.18	13.49	12.87	12.74	12.58	12.56	14.37	14.76	14.49	14.11	13.64	
		Stride length (m)	6.47	6.22	6.01	6.02	5.95	5.92	6.40	6.43	6.28	6.26	6.19	
		Stride duration (s)	0.424	0.461	0.467	0.473	0.473	0.471	0.445	0.436	0.433	0.444	0.454	
		Stride efficiency (%)	65.48	60.42	56.40	56.64	55.39	54.69	63.97	64.59	61.70	61.26	59.82	
		Stride count	27.81	32.16	33.29	33.22	33.59	33.81	31.26	31.11	31.83	31.94	320.02	

10 m Stride length

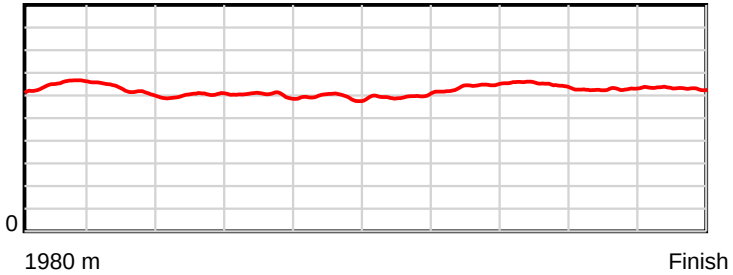

0.6 s Stride duration

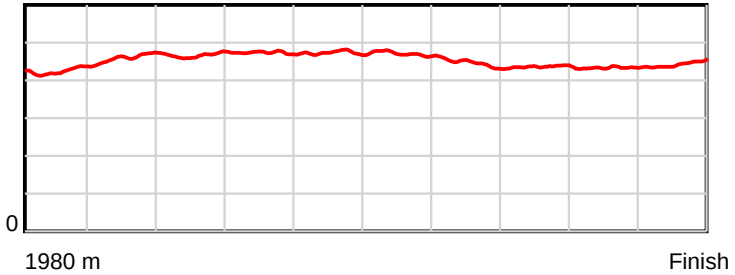

20 m/sec Speed

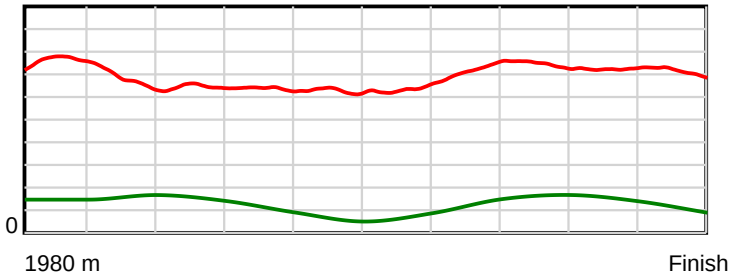

100 % Stride efficiency

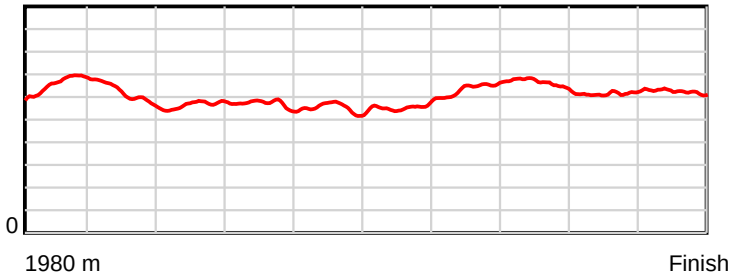

Note: Horizontal distance axis grid lines are 200m furlongs.

Disclaimer.
HRNZ and NZMTC and Thoroughbred Ratings Pty Ltd accepts no responsibility for the completeness or accuracy of any of the information contained herein, and makes no representations about its suitability for any particular purpose. Users should make their own judgements about those matters and/or seek independent advice. You assume all risks associated with use of the data provided on this page.

Race Results

November 29, 2019, Race 5, PRIME PANELS MOBILE PACE, Distance 1980m, Addington - Survey 1980m

Result	TAB no.	Horse (Barrier)	1980 to	1800m to	1600m to	1400m to	1200m to	1000m to	800m to	600m to	400m to	200m to	Total or	Margin
5th	4	**Enchantee (3)**	**1800m**	**1600m**	**1400m**	**1200m**	**1000m**	**800m**	**600m**	**400m**	**200m**	**WP**	**Average**	
		Position in running (margin)	-	4(3.5)	6(4.3)	6(6.6)	5(5.8)	5(4.7)	4(3.4)	4(2.3)	4(2.7)	4(3.1)		5.90
		Sectional time (s)	12.08	14.99	15.55	15.53	15.78	15.76	13.64	13.68	13.71	14.52		
		Cumulative time (s)	145.24	133.16	118.17	102.62	87.09	71.31	55.55	41.91	28.23	14.52	2:25.24	
		Speed (m/s)	14.90	13.34	12.86	12.88	12.67	12.69	14.66	14.62	14.59	13.77	13.63	
		Stride length (m)	6.49	6.20	6.14	6.21	6.14	6.12	6.54	6.60	6.36	6.21	6.29	
		Stride duration (s)	0.430	0.465	0.477	0.483	0.484	0.482	0.446	0.451	0.436	0.451	0.462	
		Stride efficiency (%)	65.75	60.04	58.90	60.34	58.93	58.56	66.94	68.12	63.13	60.27	61.92	
		Stride count	27.75	32.26	32.58	32.19	32.57	32.67	30.56	30.29	31.47	32.20	314.54	

10 m Stride length

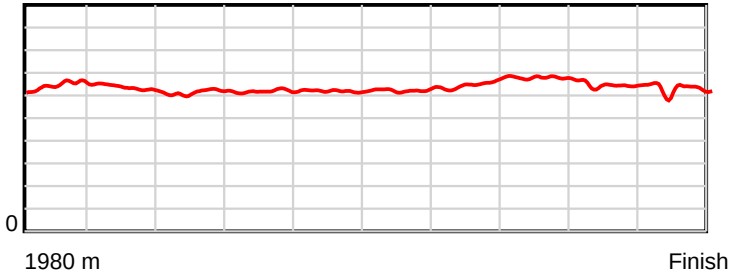

0.6 s Stride duration

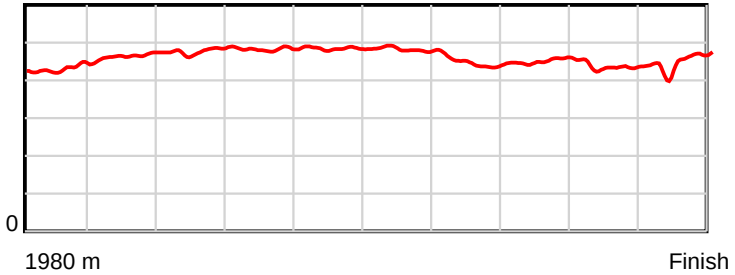

20 m/sec Speed

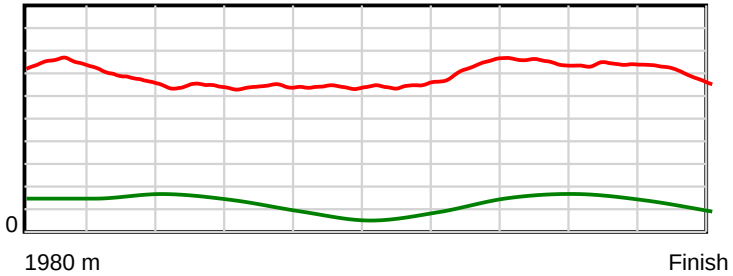

100 % Stride efficiency

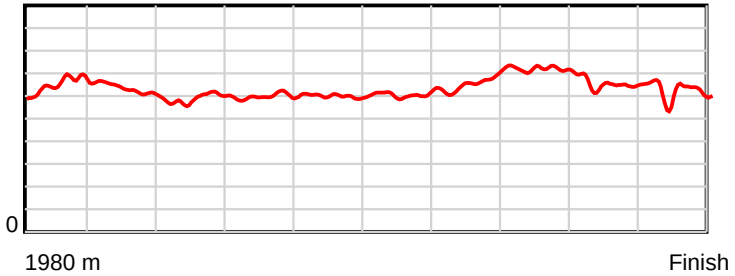

Note: Horizontal distance axis grid lines are 200m furlongs.

Disclaimer.
HRNZ and NZMTC and Thoroughbred Ratings Pty Ltd accepts no responsibility for the completeness or accuracy of any of the information contained herein, and makes no representations about its suitability for any particular purpose. Users should make their own judgements about those matters and/or seek independent advice. You assume all risks associated with use of the data provided on this page.

Race Results

November 29, 2019, Race 5, PRIME PANELS MOBILE PACE, Distance 1980m, Addington - Survey 1980m

Result	TAB no.	Horse (Barrier)	1980 to	1800m to	1600m to	1400m to	1200m to	1000m to	800m to	600m to	400m to	200m to	Total or	Margin
6th	6	**Stun Gun (4)**	**1800m**	**1600m**	**1400m**	**1200m**	**1000m**	**800m**	**600m**	**400m**	**200m**	**WP**	**Average**	
		Position in running (margin)	-	7(5.3)	7(5.7)	7(8.5)	7(7.6)	7(6.4)	6(5.1)	5(3.9)	6(4.0)	6(5.2)		6.10
		Sectional time (s)	12.50	14.94	15.61	15.52	15.76	15.76	13.62	13.63	13.84	14.08		
		Cumulative time (s)	145.26	132.76	117.82	102.21	86.69	70.93	55.17	41.55	27.92	14.08	2:25.26	
		Speed (m/s)	14.40	13.39	12.81	12.89	12.69	12.69	14.68	14.67	14.45	14.20	13.63	
		Stride length (m)	6.23	5.96	5.81	5.82	5.77	5.69	6.26	6.36	6.03	5.94	5.98	
		Stride duration (s)	0.422	0.445	0.453	0.452	0.454	0.448	0.426	0.434	0.417	0.418	0.438	
		Stride efficiency (%)	60.63	55.52	52.72	52.97	51.99	50.61	61.15	63.23	56.88	55.05	55.81	
		Stride count	28.90	33.55	34.43	34.35	34.68	35.14	31.97	31.44	33.15	33.70	331.31	

10 m Stride length

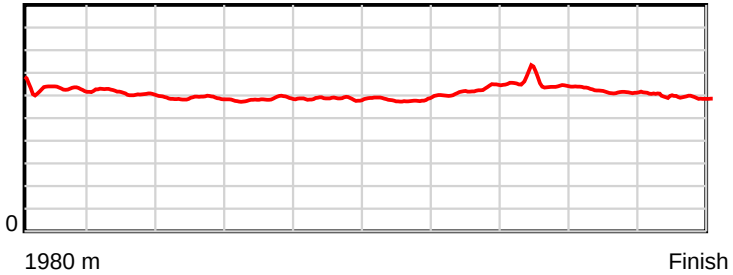

0.6 s Stride duration

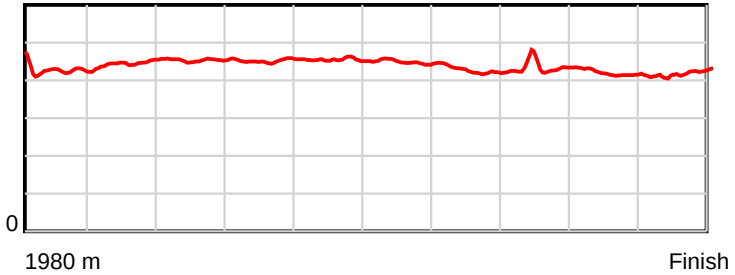

20 m/sec Speed

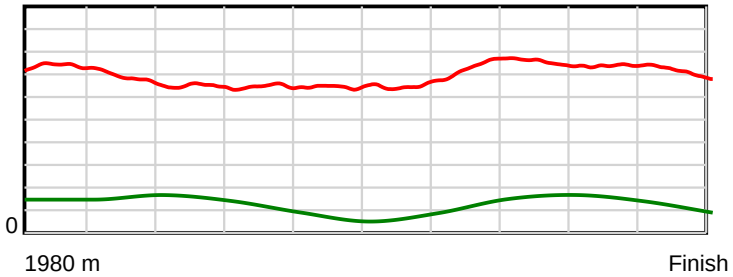

100 % Stride efficiency

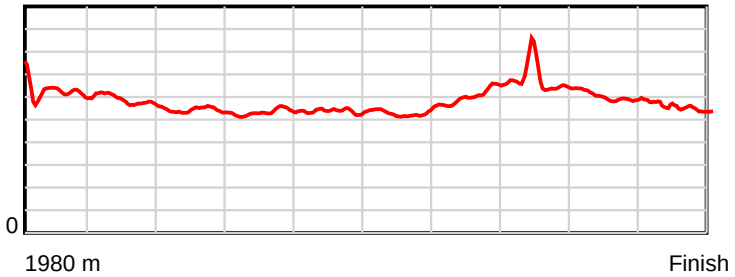

Note: Horizontal distance axis grid lines are 200m furlongs.

Disclaimer.
HRNZ and NZMTC and Thoroughbred Ratings Pty Ltd accepts no responsibility for the completeness or accuracy of any of the information contained herein, and makes no representations about its suitability for any particular purpose. Users should make their own judgements about those matters and/or seek independent advice. You assume all risks associated with use of the data provided on this page.

Race Results

November 29, 2019, Race 5, PRIME PANELS MOBILE PACE, Distance 1980m, Addington - Survey 1980m

Result	TAB no.	Horse (Barrier)	1980 to	1800m to	1600m to	1400m to	1200m to	1000m to	800m to	600m to	400m to	200m to	Total or	Margin
7th	1	**Jimmy Cannon (1)**	**1800m**	**1600m**	**1400m**	**1200m**	**1000m**	**800m**	**600m**	**400m**	**200m**	**WP**	**Average**	
		Position in running (margin)	-	5(3.9)	5(3.6)	5(5.8)	6(6.1)	6(6.0)	7(5.3)	7(6.4)	7(6.6)	7(7.4)		8.30
		Sectional time (s)	12.04	14.81	15.52	15.71	15.95	15.85	14.01	13.65	13.77	14.36		
		Cumulative time (s)	145.67	133.63	118.82	103.30	87.59	71.64	55.79	41.78	28.13	14.36	2:25.67	
		Speed (m/s)	14.95	13.50	12.89	12.73	12.54	12.62	14.28	14.65	14.52	13.93	13.59	
		Stride length (m)	6.74	6.56	6.29	6.36	6.28	6.24	6.65	6.74	6.65	6.57	6.50	
		Stride duration (s)	0.448	0.486	0.488	0.500	0.501	0.495	0.466	0.460	0.458	0.472	0.478	
		Stride efficiency (%)	71.02	67.27	61.87	63.23	61.55	60.88	69.13	70.94	69.06	67.42	66.03	
		Stride count	26.70	30.48	31.78	31.44	31.87	32.04	30.07	29.68	30.08	30.45	304.59	

10 m Stride length

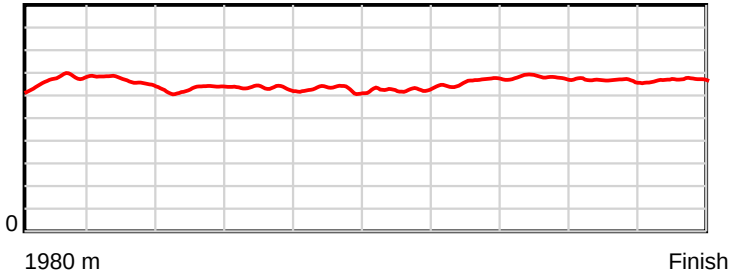

0.6 s Stride duration

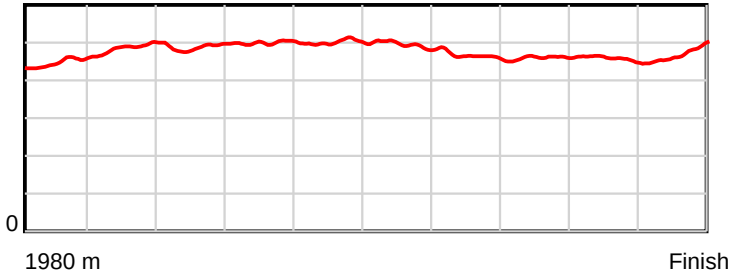

20 m/sec Speed

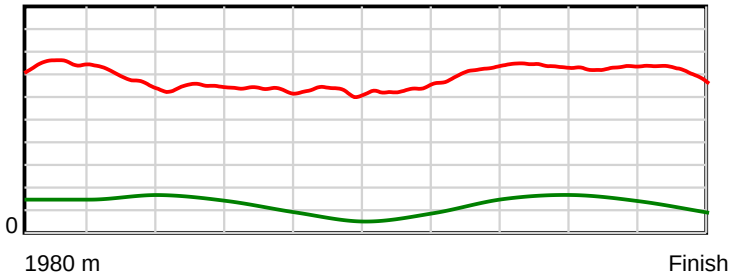

100 % Stride efficiency

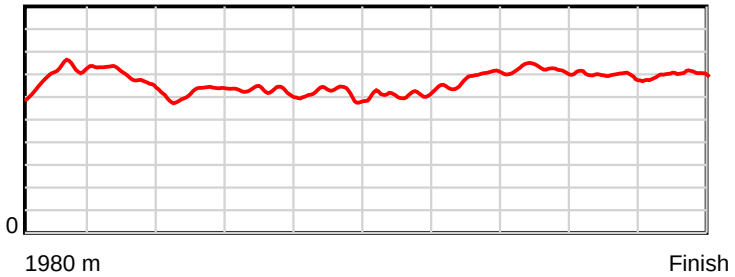

Note: Horizontal distance axis grid lines are 200m furlongs.

Disclaimer.
HRNZ and NZMTC and Thoroughbred Ratings Pty Ltd accepts no responsibility for the completeness or accuracy of any of the information contained herein, and makes no representations about its suitability for any particular purpose. Users should make their own judgements about those matters and/or seek independent advice. You assume all risks associated with use of the data provided on this page.