# Race Results

## NZ Metropolitan Trotting Club Inc, HRNZ, December 06, 2024

Compilation date: December 6, 2024, 7:41:07 PM (NZDT)

Copyright © 2024 HRNZ and NZMTC. All rights reserved.

Trademarks.
StrideMASTER is a registered trademark of Thoroughbred Ratings Pty Ltd.

Disclaimer.
HRNZ and NZMTC and Thoroughbred Ratings Pty Ltd accepts no responsibility for the completeness or accuracy of any of the information contained herein, and makes no representations about its suitability for any particular purpose. Users should make their own judgements about those matters and/or seek independent advice. You assume all risks associated with use of the data provided on this page.

# Race Results

December 06, 2024, Race 5, GARRARDS NEW ZEALAND TROTTING DERBY (MOBILE TROT), Distance 2600m, Addington - Survey 3200m

| Result | TAB no. | Horse (Barrier) | 2600 to | 2400m to |
|---|---|---|---|---|
| 1st | 4 | **Keayang Zahara (5)** | **2400m** | **2200m** |
| | | Position in running (margin) | - | 5(6.7) |
| | | Sectional time (s) | 14.66 | 16.67 |
| | | Cumulative time (s) | 196.64 | 181.98 |
| | | Speed (m/s) | 13.64 | 12.00 |
| | | Stride length (m) | 6.64 | 6.07 |
| | | Stride duration (s) | 0.479 | 0.506 |
| | | Stride efficiency (%) | 68.97 | 57.55 |
| | | Stride count | 30.10 | 32.96 |

Disclaimer.
HRNZ and NZMTC and Thoroughbred Ratings Pty Ltd accepts no responsibility for the completeness or accuracy of any of the information contained herein, and makes no representations about its suitability for any particular purpose. Users should make their own judgements about those matters and/or seek independent advice. You assume all risks associated with use of the data provided on this page.

# Race Results

December 06, 2024, Race 5, GARRARDS NEW ZEALAND TROTTING DERBY (MOBILE TROT), Distance 2600m, Addington - Survey 3200m

| Result | TAB no. | Horse (Barrier) | 2200m to | 2000m to | 1800m to | 1600m to | 1400m to | 1200m to | 1000m to | 800m to | 600m to | 400m to | 200m to | Total or | Margin |
|---|---|---|---|---|---|---|---|---|---|---|---|---|---|---|---|
| 1st | 4 | **Keayang Zahara (5)** | **2000m** | **1800m** | **1600m** | **1400m** | **1200m** | **1000m** | **800m** | **600m** | **400m** | **200m** | **WP** | **Average** | |
| | | Position in running (margin) | 6(8.4) | 7(8.2) | 7(7.6) | 8(6.5) | 4(3.8) | 2(0.1) | 1(0.0) | 1(0.0) | 1(0.0) | 1(0.0) | 1(0.0) | | 0.00 |
| | | Sectional time (s) | 16.35 | 16.06 | 16.28 | 15.36 | 14.04 | 15.23 | 15.86 | 14.84 | 14.16 | 13.29 | 13.84 | | |
| | | Cumulative time (s) | 165.31 | 148.96 | 132.90 | 116.62 | 101.26 | 87.22 | 71.99 | 56.13 | 41.29 | 27.13 | 13.84 | 3:16.64 | |
| | | Speed (m/s) | 12.23 | 12.45 | 12.29 | 13.02 | 14.25 | 13.13 | 12.61 | 13.48 | 14.12 | 15.05 | 14.45 | 13.22 | |
| | | Stride length (m) | 6.12 | 6.20 | 6.19 | 6.40 | 6.60 | 6.49 | 6.16 | 6.50 | 6.67 | 6.77 | 6.72 | 6.42 | |
| | | Stride duration (s) | 0.500 | 0.498 | 0.504 | 0.492 | 0.463 | 0.494 | 0.489 | 0.483 | 0.472 | 0.450 | 0.465 | 0.485 | |
| | | Stride efficiency (%) | 58.44 | 60.15 | 59.84 | 64.05 | 67.98 | 65.91 | 59.38 | 66.12 | 69.49 | 71.70 | 70.62 | 64.36 | |
| | | Stride count | 32.70 | 32.24 | 32.32 | 31.24 | 30.32 | 30.80 | 32.44 | 30.75 | 29.99 | 29.53 | 29.75 | 405.14 | |

10 m Stride length

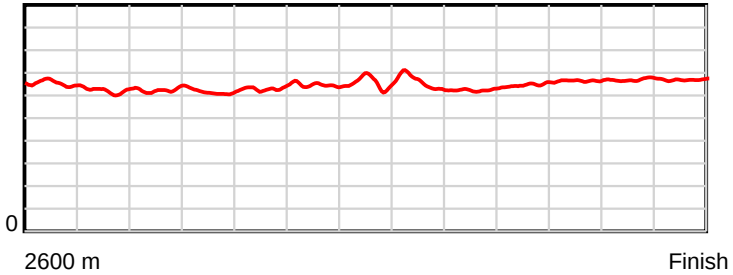


0.6 s Stride duration

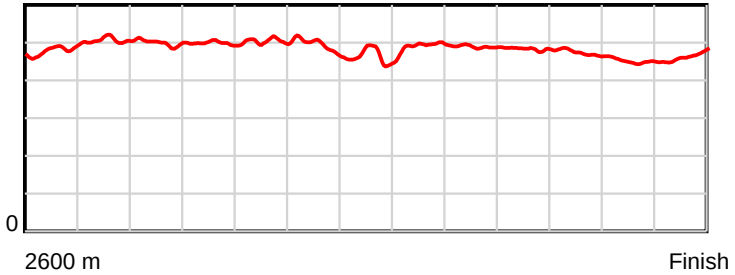


20 m/sec Speed

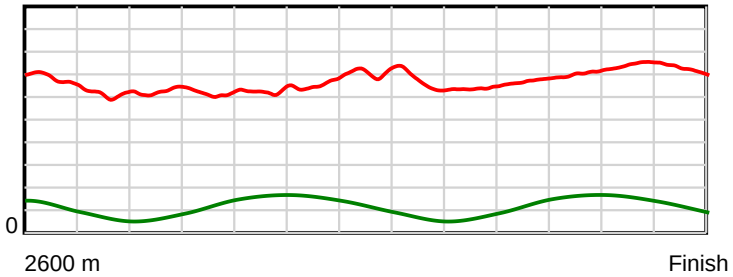


100 % Stride efficiency

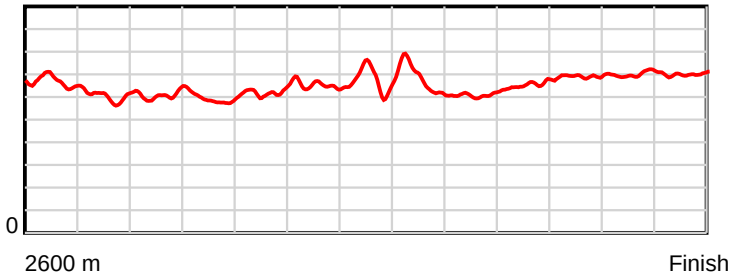


Note: Horizontal distance axis grid lines are 200m furlongs.

Disclaimer.
HRNZ and NZMTC and Thoroughbred Ratings Pty Ltd accepts no responsibility for the completeness or accuracy of any of the information contained herein, and makes no representations about its suitability for any particular purpose. Users should make their own judgements about those matters and/or seek independent advice. You assume all risks associated with use of the data provided on this page.

# Race Results

December 06, 2024, Race 5, GARRARDS NEW ZEALAND TROTTING DERBY (MOBILE TROT), Distance 2600m, Addington - Survey 3200m

| Result | TAB no. | Horse (Barrier) | 2600 to | 2400m to |
|---|---|---|---|---|
| 2nd | 2 | **Empire City (3)** | **2400m** | **2200m** |
| | | Position in running (margin) | - | 2(3.0) |
| | | Sectional time (s) | 14.06 | 16.21 |
| | | Cumulative time (s) | 198.14 | 184.08 |
| | | Speed (m/s) | 14.22 | 12.34 |
| | | Stride length (m) | 6.72 | 6.41 |
| | | Stride duration (s) | 0.466 | 0.520 |
| | | Stride efficiency (%) | 70.59 | 64.23 |
| | | Stride count | 29.76 | 31.20 |

Disclaimer.
HRNZ and NZMTC and Thoroughbred Ratings Pty Ltd accepts no responsibility for the completeness or accuracy of any of the information contained herein, and makes no representations about its suitability for any particular purpose. Users should make their own judgements about those matters and/or seek independent advice. You assume all risks associated with use of the data provided on this page.

# Race Results

December 06, 2024, Race 5, GARRARDS NEW ZEALAND TROTTING DERBY (MOBILE TROT), Distance 2600m, Addington - Survey 3200m

| Result | TAB no. | Horse (Barrier) | 2200m to | 2000m to | 1800m to | 1600m to | 1400m to | 1200m to | 1000m to | 800m to | 600m to | 400m to | 200m to | Total or | Margin |
|---|---|---|---|---|---|---|---|---|---|---|---|---|---|---|---|
| 2nd | 2 | **Empire City (3)** | **2000m** | **1800m** | **1600m** | **1400m** | **1200m** | **1000m** | **800m** | **600m** | **400m** | **200m** | **WP** | **Average** | |
| | | Position in running (margin) | 2(1.8) | 2(1.2) | 2(2.0) | 2(0.3) | 2(2.1) | 5(5.8) | 5(4.4) | 5(4.8) | 5(4.0) | 3(5.1) | 3(8.2) | | 8.10 |
| | | Sectional time (s) | 16.28 | 16.28 | 16.20 | 16.10 | 15.29 | 15.00 | 15.93 | 14.70 | 14.34 | 13.81 | 13.94 | | |
| | | Cumulative time (s) | 167.87 | 151.59 | 135.31 | 119.11 | 103.01 | 87.72 | 72.72 | 56.79 | 42.09 | 27.75 | 13.94 | 3:18.14 | |
| | | Speed (m/s) | 12.29 | 12.29 | 12.35 | 12.42 | 13.08 | 13.33 | 12.55 | 13.61 | 13.95 | 14.48 | 14.35 | 13.12 | |
| | | Stride length (m) | 6.21 | 6.18 | 6.33 | 6.33 | 6.48 | 6.68 | 6.34 | 6.65 | 6.62 | 6.74 | 6.70 | 6.49 | |
| | | Stride duration (s) | 0.505 | 0.503 | 0.513 | 0.510 | 0.496 | 0.501 | 0.505 | 0.489 | 0.475 | 0.465 | 0.467 | 0.494 | |
| | | Stride efficiency (%) | 60.21 | 59.60 | 62.65 | 62.68 | 65.67 | 69.70 | 62.76 | 69.14 | 68.58 | 70.89 | 70.18 | 65.73 | |
| | | Stride count | 32.22 | 32.39 | 31.59 | 31.58 | 30.85 | 29.95 | 31.56 | 30.07 | 30.19 | 29.69 | 29.84 | 400.89 | |

10 m Stride length

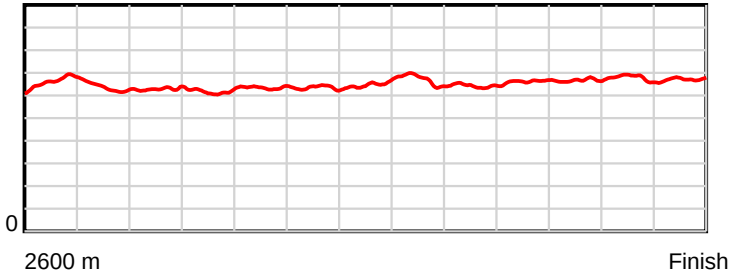


0.6 s Stride duration

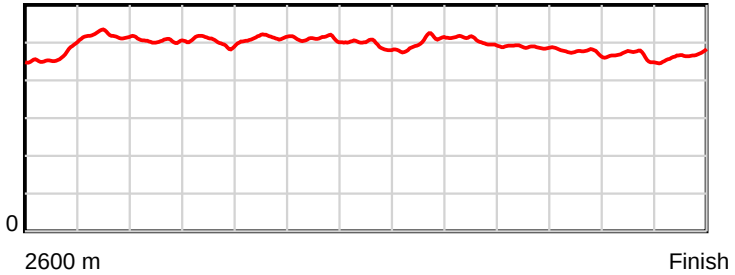


20 m/sec Speed

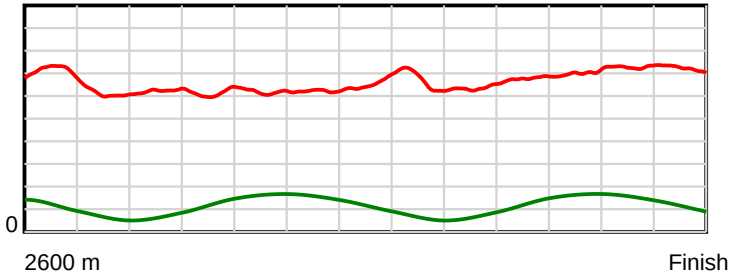


100 % Stride efficiency

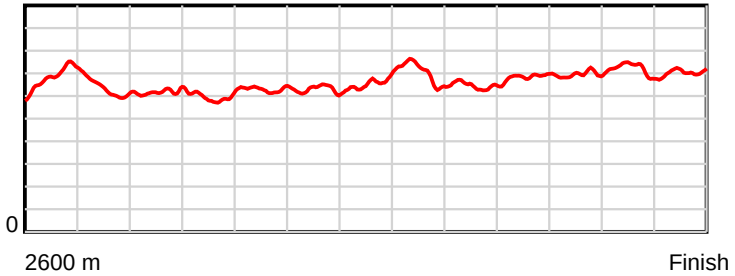


Note: Horizontal distance axis grid lines are 200m furlongs.

Disclaimer.
HRNZ and NZMTC and Thoroughbred Ratings Pty Ltd accepts no responsibility for the completeness or accuracy of any of the information contained herein, and makes no representations about its suitability for any particular purpose. Users should make their own judgements about those matters and/or seek independent advice. You assume all risks associated with use of the data provided on this page.

# Race Results

December 06, 2024, Race 5, GARRARDS NEW ZEALAND TROTTING DERBY (MOBILE TROT), Distance 2600m, Addington - Survey 3200m

| Result | TAB no. | Horse (Barrier) | 2600 to | 2400m to |
|---|---|---|---|---|
| 3rd | 1 | **Father Time (2)** | **2400m** | **2200m** |
| | | Position in running (margin) | - | 1(0.0) |
| | | Sectional time (s) | 13.53 | 16.40 |
| | | Cumulative time (s) | 199.01 | 185.48 |
| | | Speed (m/s) | 14.78 | 12.20 |
| | | Stride length (m) | 6.33 | 5.72 |
| | | Stride duration (s) | 0.424 | 0.469 |
| | | Stride efficiency (%) | 62.53 | 51.18 |
| | | Stride count | 31.62 | 34.95 |

Disclaimer.
HRNZ and NZMTC and Thoroughbred Ratings Pty Ltd accepts no responsibility for the completeness or accuracy of any of the information contained herein, and makes no representations about its suitability for any particular purpose. Users should make their own judgements about those matters and/or seek independent advice. You assume all risks associated with use of the data provided on this page.

# Race Results

December 06, 2024, Race 5, GARRARDS NEW ZEALAND TROTTING DERBY (MOBILE TROT), Distance 2600m, Addington - Survey 3200m

| Result | TAB no. | Horse (Barrier) | 2200m to | 2000m to | 1800m to | 1600m to | 1400m to | 1200m to | 1000m to | 800m to | 600m to | 400m to | 200m to | Total or | Margin |
|---|---|---|---|---|---|---|---|---|---|---|---|---|---|---|---|
| 3rd | 1 | **Father Time (2)** | **2000m** | **1800m** | **1600m** | **1400m** | **1200m** | **1000m** | **800m** | **600m** | **400m** | **200m** | **WP** | **Average** | |
| | | Position in running (margin) | 1(0.0) | 1(0.0) | 1(0.0) | 1(0.0) | 1(0.0) | 4(3.1) | 3(2.9) | 4(3.5) | 3(2.4) | 2(3.8) | 2(7.4) | | 12.80 |
| | | Sectional time (s) | 16.39 | 16.15 | 16.47 | 15.81 | 15.18 | 15.21 | 15.96 | 14.66 | 14.39 | 13.89 | 14.97 | | |
| | | Cumulative time (s) | 169.08 | 152.69 | 136.54 | 120.07 | 104.26 | 89.08 | 73.87 | 57.91 | 43.25 | 28.86 | 14.97 | 3:19.01 | |
| | | Speed (m/s) | 12.20 | 12.38 | 12.14 | 12.65 | 13.18 | 13.15 | 12.53 | 13.64 | 13.90 | 14.40 | 13.36 | 13.06 | |
| | | Stride length (m) | 5.62 | 5.71 | 5.63 | 5.83 | 5.84 | 6.05 | 5.76 | 6.12 | 6.02 | 6.16 | 5.81 | 5.88 | |
| | | Stride duration (s) | 0.460 | 0.461 | 0.463 | 0.461 | 0.443 | 0.460 | 0.459 | 0.448 | 0.433 | 0.428 | 0.435 | 0.450 | |
| | | Stride efficiency (%) | 49.29 | 50.87 | 49.48 | 53.05 | 53.34 | 57.25 | 51.77 | 58.46 | 56.66 | 59.29 | 52.68 | 54.08 | |
| | | Stride count | 35.61 | 35.05 | 35.54 | 34.32 | 34.23 | 33.04 | 34.75 | 32.70 | 33.22 | 32.47 | 34.45 | 441.95 | |

10 m Stride length

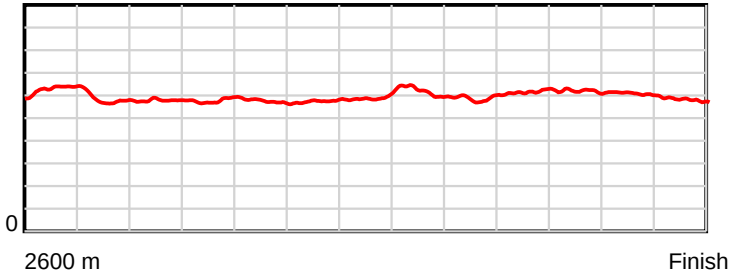


0.6 s Stride duration

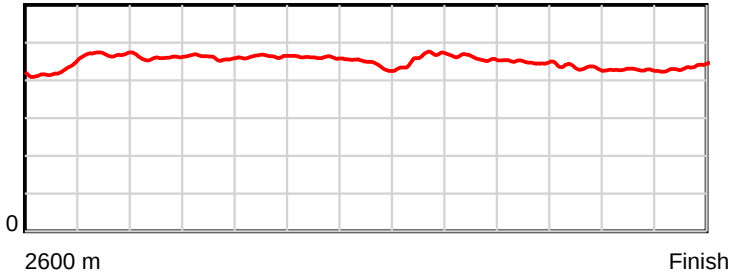


20 m/sec Speed

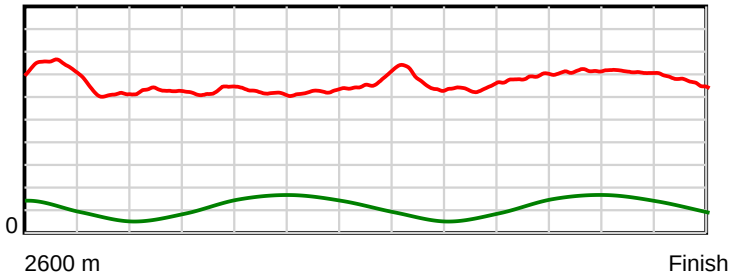


100 % Stride efficiency

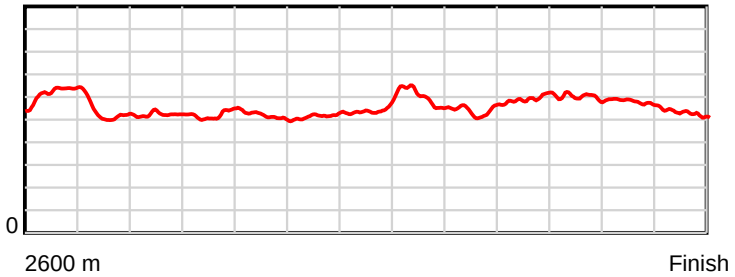


Note: Horizontal distance axis grid lines are 200m furlongs.

Disclaimer.
HRNZ and NZMTC and Thoroughbred Ratings Pty Ltd accepts no responsibility for the completeness or accuracy of any of the information contained herein, and makes no representations about its suitability for any particular purpose. Users should make their own judgements about those matters and/or seek independent advice. You assume all risks associated with use of the data provided on this page.

# Race Results

December 06, 2024, Race 5, GARRARDS NEW ZEALAND TROTTING DERBY (MOBILE TROT), Distance 2600m, Addington - Survey 3200m

| Result | TAB no. | Horse (Barrier) | 2600 to | 2400m to |
|---|---|---|---|---|
| 4th | 3 | **Look To Da Sta... (4)** | **2400m** | **2200m** |
| | | Position in running (margin) | - | 4(5.0) |
| | | Sectional time (s) | 14.30 | 16.32 |
| | | Cumulative time (s) | 199.10 | 184.80 |
| | | Speed (m/s) | 13.98 | 12.25 |
| | | Stride length (m) | 6.78 | 6.42 |
| | | Stride duration (s) | 0.481 | 0.524 |
| | | Stride efficiency (%) | 71.82 | 64.47 |
| | | Stride count | 29.50 | 31.14 |

Disclaimer.
HRNZ and NZMTC and Thoroughbred Ratings Pty Ltd accepts no responsibility for the completeness or accuracy of any of the information contained herein, and makes no representations about its suitability for any particular purpose. Users should make their own judgements about those matters and/or seek independent advice. You assume all risks associated with use of the data provided on this page.

# Race Results

December 06, 2024, Race 5, GARRARDS NEW ZEALAND TROTTING DERBY (MOBILE TROT), Distance 2600m, Addington - Survey 3200m

| Result | TAB no. | Horse (Barrier) | 2200m to | 2000m to | 1800m to | 1600m to | 1400m to | 1200m to | 1000m to | 800m to | 600m to | 400m to | 200m to | Total or | Margin |
|---|---|---|---|---|---|---|---|---|---|---|---|---|---|---|---|
| 4th | 3 | **Look To Da Sta... (4)** | **2000m** | **1800m** | **1600m** | **1400m** | **1200m** | **1000m** | **800m** | **600m** | **400m** | **200m** | **WP** | **Average** | |
| | | Position in running (margin) | 3(4.6) | 3(3.7) | 3(3.8) | 4(3.0) | 5(4.2) | 7(7.9) | 7(6.8) | 7(6.7) | 7(5.9) | 5(7.8) | 4(11.6) | | 13.30 |
| | | Sectional time (s) | 16.25 | 16.17 | 16.33 | 16.01 | 15.27 | 15.06 | 15.85 | 14.70 | 14.48 | 13.93 | 14.43 | | |
| | | Cumulative time (s) | 168.48 | 152.23 | 136.06 | 119.73 | 103.72 | 88.45 | 73.39 | 57.54 | 42.84 | 28.36 | 14.43 | 3:19.10 | |
| | | Speed (m/s) | 12.31 | 12.37 | 12.25 | 12.49 | 13.10 | 13.28 | 12.62 | 13.61 | 13.81 | 14.36 | 13.86 | 13.06 | |
| | | Stride length (m) | 6.30 | 6.41 | 6.23 | 6.53 | 6.60 | 6.70 | 6.43 | 6.69 | 6.66 | 6.64 | 6.49 | 6.53 | |
| | | Stride duration (s) | 0.512 | 0.519 | 0.509 | 0.523 | 0.504 | 0.504 | 0.510 | 0.492 | 0.482 | 0.462 | 0.468 | 0.500 | |
| | | Stride efficiency (%) | 62.01 | 64.30 | 60.65 | 66.65 | 68.14 | 70.11 | 64.66 | 70.03 | 69.27 | 68.81 | 65.84 | 66.55 | |
| | | Stride count | 31.75 | 31.18 | 32.10 | 30.62 | 30.29 | 29.86 | 31.09 | 29.88 | 30.04 | 30.14 | 30.81 | 398.40 | |

10 m Stride length

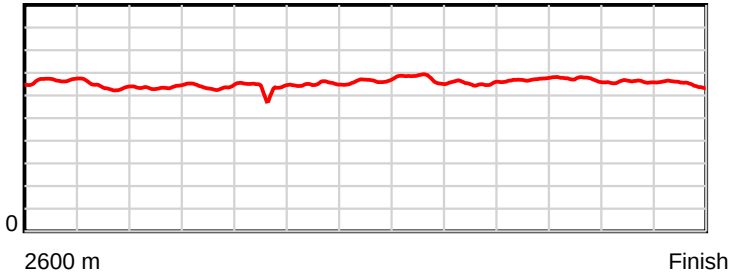


0.6 s Stride duration

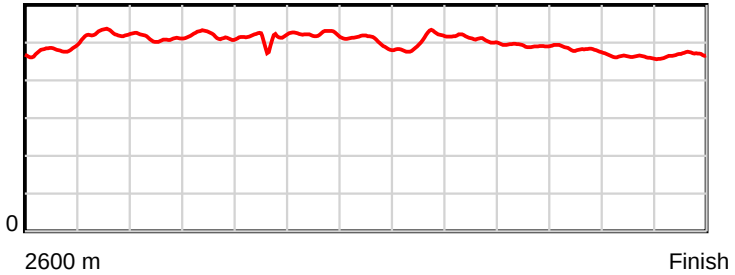


20 m/sec Speed

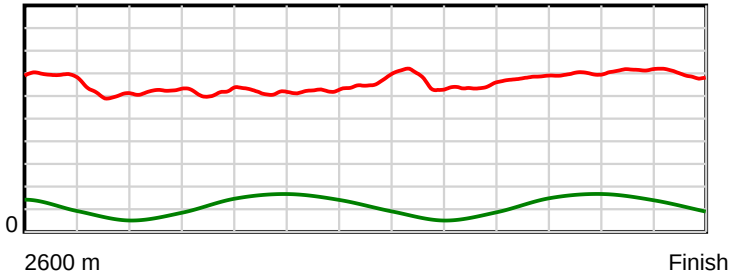


100 % Stride efficiency

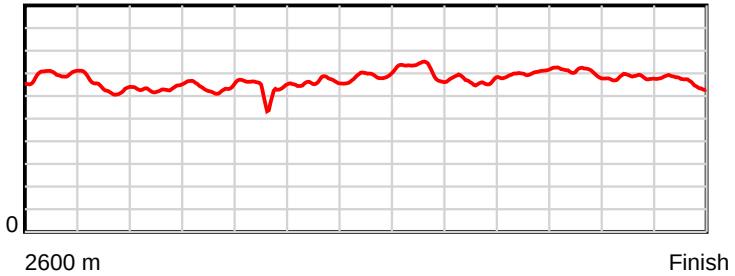


Note: Horizontal distance axis grid lines are 200m furlongs.

Disclaimer.
HRNZ and NZMTC and Thoroughbred Ratings Pty Ltd accepts no responsibility for the completeness or accuracy of any of the information contained herein, and makes no representations about its suitability for any particular purpose. Users should make their own judgements about those matters and/or seek independent advice. You assume all risks associated with use of the data provided on this page.

# Race Results

December 06, 2024, Race 5, GARRARDS NEW ZEALAND TROTTING DERBY (MOBILE TROT), Distance 2600m, Addington - Survey 3200m

| Result | TAB no. | Horse (Barrier) | 2600 to | 2400m to |
|---|---|---|---|---|
| 5th | 6 | **Freya (7)** | **2400m** | **2200m** |
| | | Position in running (margin) | - | 3(3.8) |
| | | Sectional time (s) | 14.19 | 16.70 |
| | | Cumulative time (s) | 199.92 | 185.73 |
| | | Speed (m/s) | 14.09 | 11.98 |
| | | Stride length (m) | 6.49 | 5.85 |
| | | Stride duration (s) | 0.454 | 0.489 |
| | | Stride efficiency (%) | 65.85 | 53.50 |
| | | Stride count | 30.81 | 34.18 |

Disclaimer.
HRNZ and NZMTC and Thoroughbred Ratings Pty Ltd accepts no responsibility for the completeness or accuracy of any of the information contained herein, and makes no representations about its suitability for any particular purpose. Users should make their own judgements about those matters and/or seek independent advice. You assume all risks associated with use of the data provided on this page.

# Race Results

December 06, 2024, Race 5, GARRARDS NEW ZEALAND TROTTING DERBY (MOBILE TROT), Distance 2600m, Addington - Survey 3200m

| Result | TAB no. | Horse (Barrier) | 2200m to | 2000m to | 1800m to | 1600m to | 1400m to | 1200m to | 1000m to | 800m to | 600m to | 400m to | 200m to | Total or | Margin |
|---|---|---|---|---|---|---|---|---|---|---|---|---|---|---|---|
| 5th | 6 | **Freya (7)** | **2000m** | **1800m** | **1600m** | **1400m** | **1200m** | **1000m** | **800m** | **600m** | **400m** | **200m** | **WP** | **Average** | |
| | | Position in running (margin) | 4(5.6) | 4(5.5) | 5(5.3) | 5(4.5) | 6(4.8) | 6(5.8) | 6(5.0) | 6(5.4) | 6(5.7) | 6(8.5) | 6(14.0) | | 17.70 |
| | | Sectional time (s) | 16.36 | 16.13 | 16.33 | 15.86 | 14.83 | 15.10 | 15.93 | 14.88 | 14.63 | 14.21 | 14.77 | | |
| | | Cumulative time (s) | 169.03 | 152.67 | 136.54 | 120.21 | 104.35 | 89.52 | 74.42 | 58.49 | 43.61 | 28.98 | 14.77 | 3:19.92 | |
| | | Speed (m/s) | 12.22 | 12.40 | 12.25 | 12.61 | 13.49 | 13.25 | 12.55 | 13.44 | 13.67 | 14.07 | 13.54 | 13.00 | |
| | | Stride length (m) | 5.80 | 5.96 | 5.86 | 6.07 | 6.19 | 6.20 | 5.91 | 6.25 | 6.07 | 6.29 | 6.25 | 6.08 | |
| | | Stride duration (s) | 0.474 | 0.481 | 0.479 | 0.482 | 0.459 | 0.468 | 0.470 | 0.465 | 0.444 | 0.447 | 0.461 | 0.468 | |
| | | Stride efficiency (%) | 52.54 | 55.48 | 53.70 | 57.64 | 59.80 | 60.04 | 54.51 | 61.00 | 57.58 | 61.90 | 60.98 | 57.85 | |
| | | Stride count | 34.49 | 33.57 | 34.12 | 32.93 | 32.33 | 32.27 | 33.86 | 32.01 | 32.95 | 31.78 | 32.02 | 427.32 | |

10 m Stride length

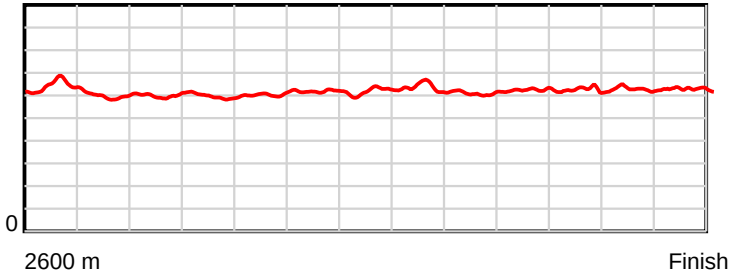


0.6 s Stride duration

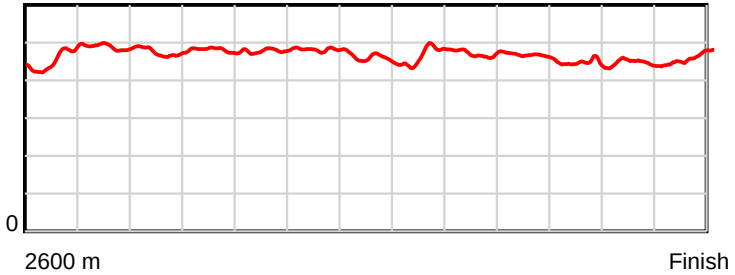


20 m/sec Speed

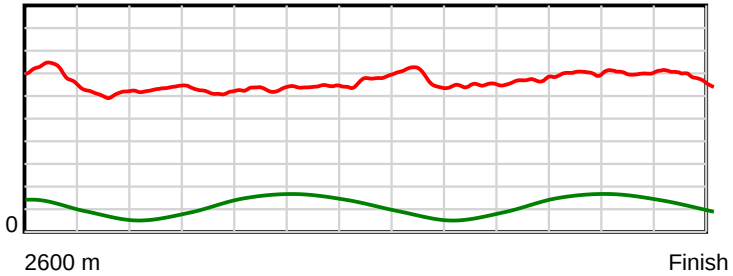


100 % Stride efficiency

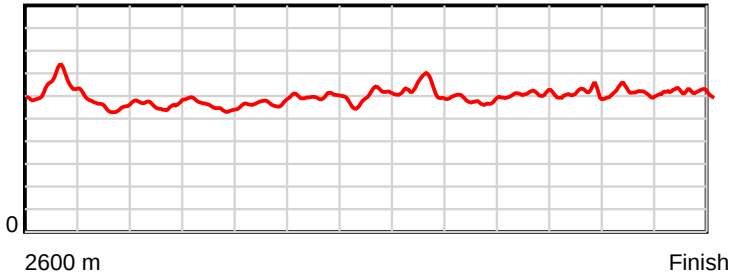


Note: Horizontal distance axis grid lines are 200m furlongs.

Disclaimer.
HRNZ and NZMTC and Thoroughbred Ratings Pty Ltd accepts no responsibility for the completeness or accuracy of any of the information contained herein, and makes no representations about its suitability for any particular purpose. Users should make their own judgements about those matters and/or seek independent advice. You assume all risks associated with use of the data provided on this page.

# Race Results

December 06, 2024, Race 5, GARRARDS NEW ZEALAND TROTTING DERBY (MOBILE TROT), Distance 2600m, Addington - Survey 3200m

| Result | TAB no. | Horse (Barrier) | 2600 to | 2400m to |
|---|---|---|---|---|
| 6th | 12 | **Bring On The M... (1)** | **2400m** | **2200m** |
| | | Position in running (margin) | - | 7(8.6) |
| | | Sectional time (s) | 14.95 | 16.79 |
| | | Cumulative time (s) | 200.16 | 185.21 |
| | | Speed (m/s) | 13.37 | 11.91 |
| | | Stride length (m) | 6.70 | 6.10 |
| | | Stride duration (s) | 0.477 | 0.512 |
| | | Stride efficiency (%) | 70.11 | 58.13 |
| | | Stride count | 29.86 | 32.79 |

Disclaimer.
HRNZ and NZMTC and Thoroughbred Ratings Pty Ltd accepts no responsibility for the completeness or accuracy of any of the information contained herein, and makes no representations about its suitability for any particular purpose. Users should make their own judgements about those matters and/or seek independent advice. You assume all risks associated with use of the data provided on this page.

# Race Results

December 06, 2024, Race 5, GARRARDS NEW ZEALAND TROTTING DERBY (MOBILE TROT), Distance 2600m, Addington - Survey 3200m

| Result | TAB no. | Horse (Barrier) | 2200m to | 2000m to | 1800m to | 1600m to | 1400m to | 1200m to | 1000m to | 800m to | 600m to | 400m to | 200m to | Total or | Margin |
|---|---|---|---|---|---|---|---|---|---|---|---|---|---|---|---|
| 6th | 12 | **Bring On The M... (1)** | **2000m** | **1800m** | **1600m** | **1400m** | **1200m** | **1000m** | **800m** | **600m** | **400m** | **200m** | **WP** | **Average** | |
| | | Position in running (margin) | 7(11.0) | 8(9.7) | 4(3.9) | 3(2.0) | 3(2.7) | 3(3.0) | 4(3.4) | 3(3.2) | 4(3.8) | 4(6.6) | 5(13.0) | | 19.00 |
| | | Sectional time (s) | 16.18 | 15.19 | 16.15 | 15.93 | 14.71 | 15.30 | 15.83 | 14.94 | 14.63 | 14.35 | 15.21 | | |
| | | Cumulative time (s) | 168.42 | 152.24 | 137.05 | 120.90 | 104.97 | 90.26 | 74.96 | 59.13 | 44.19 | 29.56 | 15.21 | 3:20.16 | |
| | | Speed (m/s) | 12.36 | 13.17 | 12.38 | 12.55 | 13.60 | 13.07 | 12.63 | 13.39 | 13.67 | 13.94 | 13.15 | 12.99 | |
| | | Stride length (m) | 6.13 | 6.43 | 6.18 | 6.37 | 6.40 | 6.48 | 6.30 | 6.52 | 6.27 | 6.39 | 6.27 | 6.34 | |
| | | Stride duration (s) | 0.496 | 0.488 | 0.499 | 0.508 | 0.471 | 0.496 | 0.499 | 0.487 | 0.458 | 0.458 | 0.477 | 0.488 | |
| | | Stride efficiency (%) | 58.69 | 64.53 | 59.62 | 63.48 | 64.06 | 65.68 | 62.09 | 66.34 | 61.40 | 63.71 | 61.39 | 62.90 | |
| | | Stride count | 32.64 | 31.12 | 32.38 | 31.38 | 31.24 | 30.85 | 31.73 | 30.69 | 31.91 | 31.32 | 31.91 | 409.82 | |

10 m Stride length

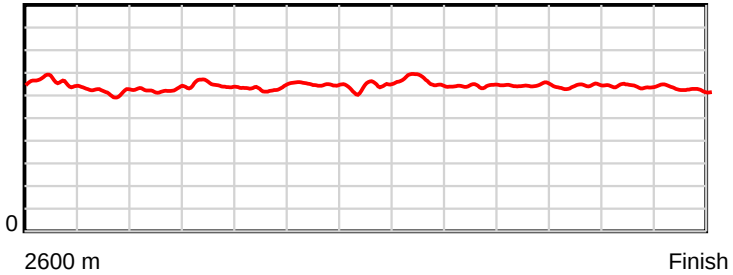


0.6 s Stride duration

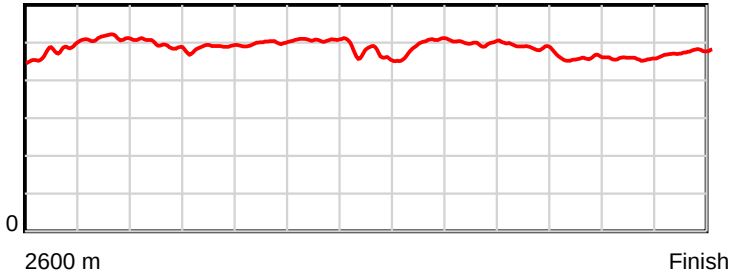


20 m/sec Speed

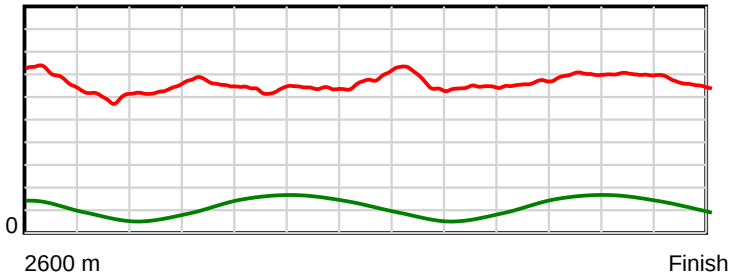


100 % Stride efficiency

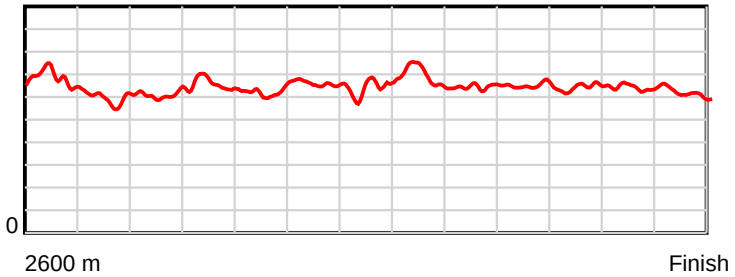


Note: Horizontal distance axis grid lines are 200m furlongs.

Disclaimer.
HRNZ and NZMTC and Thoroughbred Ratings Pty Ltd accepts no responsibility for the completeness or accuracy of any of the information contained herein, and makes no representations about its suitability for any particular purpose. Users should make their own judgements about those matters and/or seek independent advice. You assume all risks associated with use of the data provided on this page.

# Race Results

December 06, 2024, Race 5, GARRARDS NEW ZEALAND TROTTING DERBY (MOBILE TROT), Distance 2600m, Addington - Survey 3200m

| Result | TAB no. | Horse (Barrier) | 2600 to | 2400m to |
|---|---|---|---|---|
| 7th | 5 | **Paramount Kiwi (6)** | **2400m** | **2200m** |
| | | Position in running (margin) | - | 11(20.8) |
| | | Sectional time (s) | 16.97 | 15.95 |
| | | Cumulative time (s) | 200.37 | 183.40 |
| | | Speed (m/s) | 11.78 | 12.54 |
| | | Stride length (m) | 5.29 | 6.13 |
| | | Stride duration (s) | 0.445 | 0.489 |
| | | Stride efficiency (%) | 43.65 | 58.69 |
| | | Stride count | 37.84 | 32.63 |

Disclaimer.
HRNZ and NZMTC and Thoroughbred Ratings Pty Ltd accepts no responsibility for the completeness or accuracy of any of the information contained herein, and makes no representations about its suitability for any particular purpose. Users should make their own judgements about those matters and/or seek independent advice. You assume all risks associated with use of the data provided on this page.

# Race Results

December 06, 2024, Race 5, GARRARDS NEW ZEALAND TROTTING DERBY (MOBILE TROT), Distance 2600m, Addington - Survey 3200m

| Result | TAB no. | Horse (Barrier) | 2200m to | 2000m to | 1800m to | 1600m to | 1400m to | 1200m to | 1000m to | 800m to | 600m to | 400m to | 200m to | Total or | Margin |
|---|---|---|---|---|---|---|---|---|---|---|---|---|---|---|---|
| 7th | 5 | **Paramount Kiwi (6)** | **2000m** | **1800m** | **1600m** | **1400m** | **1200m** | **1000m** | **800m** | **600m** | **400m** | **200m** | **WP** | **Average** | |
| | | Position in running (margin) | 11(18.1) | 11(14.7) | 11(11.8) | 11(10.5) | 10(9.2) | 8(7.9) | 8(7.2) | 8(7.2) | 8(6.5) | 7(9.0) | 7(15.6) | | 20.10 |
| | | Sectional time (s) | 15.81 | 15.68 | 16.25 | 15.59 | 14.45 | 15.12 | 15.86 | 14.72 | 14.59 | 14.38 | 15.00 | | |
| | | Cumulative time (s) | 167.45 | 151.64 | 135.96 | 119.71 | 104.12 | 89.67 | 74.55 | 58.69 | 43.97 | 29.38 | 15.00 | 3:20.37 | |
| | | Speed (m/s) | 12.65 | 12.76 | 12.31 | 12.83 | 13.84 | 13.23 | 12.61 | 13.59 | 13.71 | 13.91 | 13.33 | 12.98 | |
| | | Stride length (m) | 6.14 | 6.34 | 6.09 | 6.32 | 6.61 | 6.40 | 6.14 | 6.39 | 6.10 | 6.00 | 6.06 | 6.14 | |
| | | Stride duration (s) | 0.485 | 0.497 | 0.495 | 0.492 | 0.478 | 0.484 | 0.487 | 0.471 | 0.445 | 0.431 | 0.455 | 0.473 | |
| | | Stride efficiency (%) | 58.89 | 62.72 | 57.91 | 62.33 | 68.36 | 64.05 | 58.88 | 63.86 | 58.17 | 56.24 | 57.41 | 58.87 | |
| | | Stride count | 32.58 | 31.57 | 32.85 | 31.67 | 30.24 | 31.24 | 32.58 | 31.29 | 32.78 | 33.34 | 33.00 | 423.61 | |

10 m Stride length

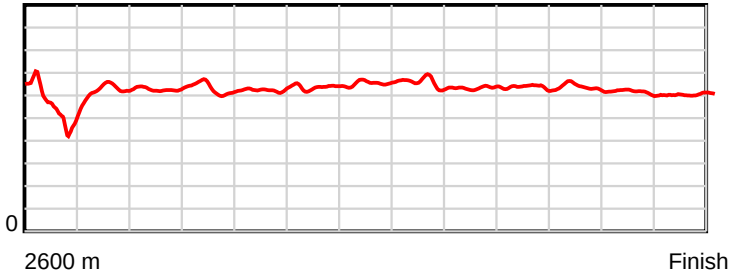


0.6 s Stride duration

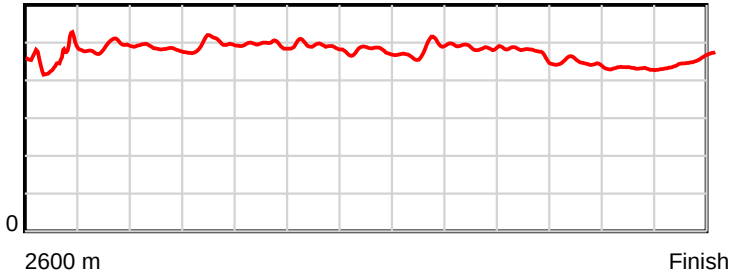


20 m/sec Speed

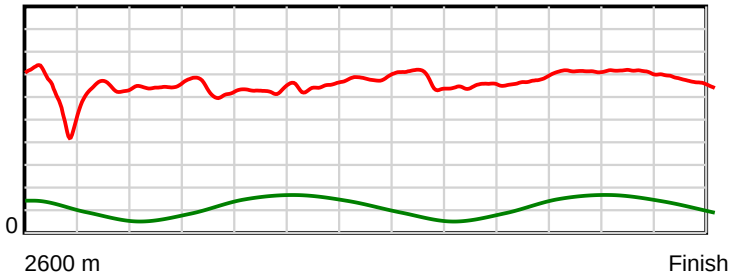


100 % Stride efficiency

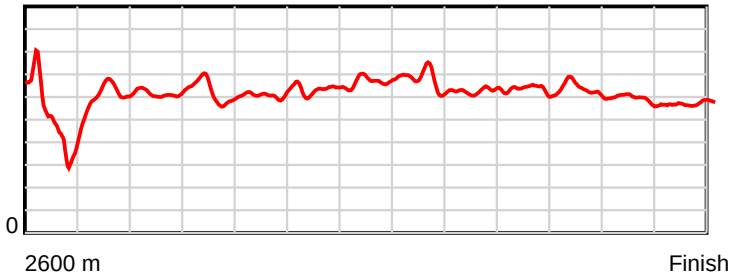


Note: Horizontal distance axis grid lines are 200m furlongs.

Disclaimer.
HRNZ and NZMTC and Thoroughbred Ratings Pty Ltd accepts no responsibility for the completeness or accuracy of any of the information contained herein, and makes no representations about its suitability for any particular purpose. Users should make their own judgements about those matters and/or seek independent advice. You assume all risks associated with use of the data provided on this page.

# Race Results

December 06, 2024, Race 5, GARRARDS NEW ZEALAND TROTTING DERBY (MOBILE TROT), Distance 2600m, Addington - Survey 3200m

| Result | TAB no. | Horse (Barrier) | 2600 to | 2400m to |
|---|---|---|---|---|
| 8th | 9 | **Oliver (9)** | **2400m** | **2200m** |
| | | Position in running (margin) | - | 8(8.9) |
| | | Sectional time (s) | 15.04 | 16.02 |
| | | Cumulative time (s) | 201.14 | 186.10 |
| | | Speed (m/s) | 13.29 | 12.48 |
| | | Stride length (m) | 6.02 | 5.74 |
| | | Stride duration (s) | 0.434 | 0.460 |
| | | Stride efficiency (%) | 56.72 | 51.46 |
| | | Stride count | 33.20 | 34.85 |

Disclaimer.
HRNZ and NZMTC and Thoroughbred Ratings Pty Ltd accepts no responsibility for the completeness or accuracy of any of the information contained herein, and makes no representations about its suitability for any particular purpose. Users should make their own judgements about those matters and/or seek independent advice. You assume all risks associated with use of the data provided on this page.

# Race Results

December 06, 2024, Race 5, GARRARDS NEW ZEALAND TROTTING DERBY (MOBILE TROT), Distance 2600m, Addington - Survey 3200m

| Result | TAB no. | Horse (Barrier) | 2200m to | 2000m to | 1800m to | 1600m to | 1400m to | 1200m to | 1000m to | 800m to | 600m to | 400m to | 200m to | Total or | Margin |
|---|---|---|---|---|---|---|---|---|---|---|---|---|---|---|---|
| 8th | 9 | **Oliver (9)** | **2000m** | **1800m** | **1600m** | **1400m** | **1200m** | **1000m** | **800m** | **600m** | **400m** | **200m** | **WP** | **Average** | |
| | | Position in running (margin) | 5(6.7) | 5(5.8) | 6(6.4) | 6(5.2) | 7(6.2) | 9(10.2) | 9(8.4) | 9(8.7) | 9(8.0) | 9(10.4) | 8(16.9) | | 24.30 |
| | | Sectional time (s) | 16.25 | 16.24 | 16.27 | 15.98 | 15.32 | 14.94 | 15.90 | 14.73 | 14.55 | 14.37 | 15.53 | | |
| | | Cumulative time (s) | 170.08 | 153.83 | 137.59 | 121.32 | 105.34 | 90.02 | 75.08 | 59.18 | 44.45 | 29.90 | 15.53 | 3:21.14 | |
| | | Speed (m/s) | 12.31 | 12.32 | 12.29 | 12.52 | 13.05 | 13.39 | 12.58 | 13.58 | 13.75 | 13.92 | 12.88 | 12.93 | |
| | | Stride length (m) | 5.60 | 5.65 | 5.63 | 5.75 | 5.85 | 6.03 | 5.71 | 5.99 | 5.96 | 5.91 | 5.74 | 5.81 | |
| | | Stride duration (s) | 0.455 | 0.459 | 0.458 | 0.459 | 0.448 | 0.450 | 0.454 | 0.441 | 0.434 | 0.425 | 0.446 | 0.449 | |
| | | Stride efficiency (%) | 49.02 | 49.87 | 49.59 | 51.60 | 53.52 | 56.81 | 50.92 | 56.04 | 55.52 | 54.64 | 51.45 | 52.75 | |
| | | Stride count | 35.71 | 35.40 | 35.50 | 34.81 | 34.18 | 33.17 | 35.04 | 33.40 | 33.55 | 33.82 | 34.86 | 447.49 | |

10 m Stride length

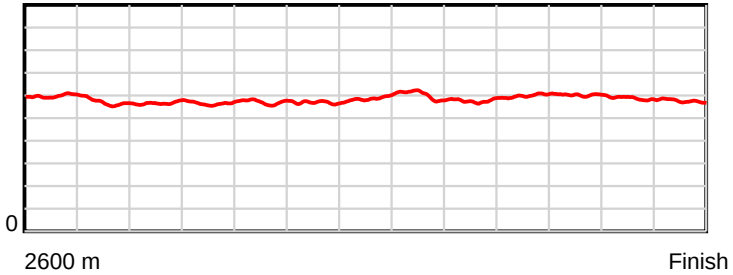


0.6 s Stride duration

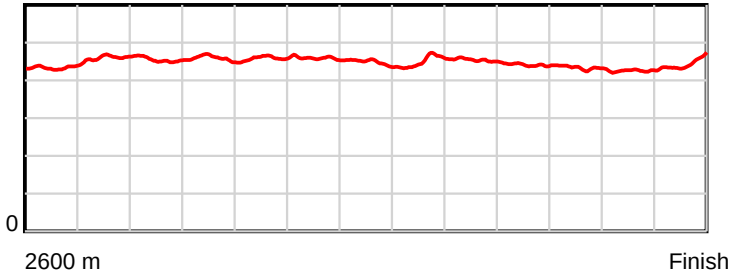


20 m/sec Speed

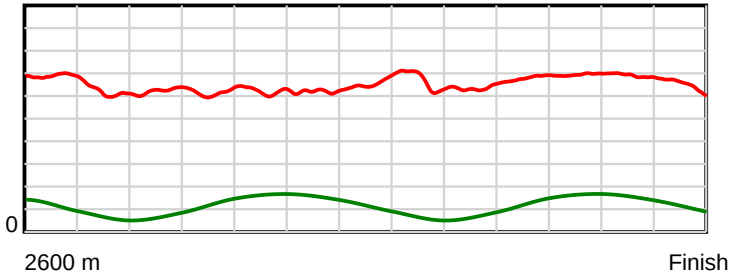


100 % Stride efficiency

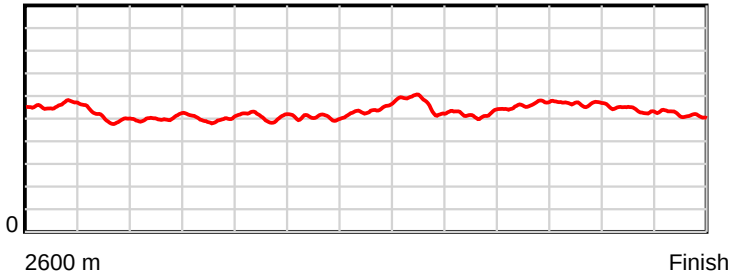


Note: Horizontal distance axis grid lines are 200m furlongs.

Disclaimer.
HRNZ and NZMTC and Thoroughbred Ratings Pty Ltd accepts no responsibility for the completeness or accuracy of any of the information contained herein, and makes no representations about its suitability for any particular purpose. Users should make their own judgements about those matters and/or seek independent advice. You assume all risks associated with use of the data provided on this page.

# Race Results

December 06, 2024, Race 5, GARRARDS NEW ZEALAND TROTTING DERBY (MOBILE TROT), Distance 2600m, Addington - Survey 3200m

| Result | TAB no. | Horse (Barrier) | 2600 to | 2400m to |
|---|---|---|---|---|
| 9th | 7 | **Princess Sadie (8)** | **2400m** | **2200m** |
| | | Position in running (margin) | - | 6(8.5) |
| | | Sectional time (s) | 14.88 | 16.86 |
| | | Cumulative time (s) | 201.99 | 187.11 |
| | | Speed (m/s) | 13.44 | 11.86 |
| | | Stride length (m) | 7.01 | 6.70 |
| | | Stride duration (s) | 0.518 | 0.565 |
| | | Stride efficiency (%) | 76.79 | 70.13 |
| | | Stride count | 28.53 | 29.85 |

Disclaimer.
HRNZ and NZMTC and Thoroughbred Ratings Pty Ltd accepts no responsibility for the completeness or accuracy of any of the information contained herein, and makes no representations about its suitability for any particular purpose. Users should make their own judgements about those matters and/or seek independent advice. You assume all risks associated with use of the data provided on this page.

# Race Results

December 06, 2024, Race 5, GARRARDS NEW ZEALAND TROTTING DERBY (MOBILE TROT), Distance 2600m, Addington - Survey 3200m

| Result | TAB no. | Horse (Barrier) | 2200m to | 2000m to | 1800m to | 1600m to | 1400m to | 1200m to | 1000m to | 800m to | 600m to | 400m to | 200m to | Total or | Margin |
|---|---|---|---|---|---|---|---|---|---|---|---|---|---|---|---|
| 9th | 7 | **Princess Sadie (8)** | **2000m** | **1800m** | **1600m** | **1400m** | **1200m** | **1000m** | **800m** | **600m** | **400m** | **200m** | **WP** | **Average** | |
| | | Position in running (margin) | 8(11.3) | 6(7.9) | 8(8.2) | 7(6.4) | 9(7.9) | 11(11.9) | 11(10.4) | 11(10.5) | 11(10.6) | 10(12.2) | 9(19.2) | | 28.90 |
| | | Sectional time (s) | 15.84 | 16.19 | 16.17 | 16.06 | 15.34 | 14.98 | 15.88 | 14.85 | 14.43 | 14.45 | 16.06 | | |
| | | Cumulative time (s) | 170.25 | 154.41 | 138.22 | 122.05 | 105.99 | 90.65 | 75.67 | 59.79 | 44.94 | 30.51 | 16.06 | 3:21.99 | |
| | | Speed (m/s) | 12.63 | 12.35 | 12.37 | 12.45 | 13.04 | 13.35 | 12.59 | 13.47 | 13.86 | 13.84 | 12.45 | 12.87 | |
| | | Stride length (m) | 6.02 | 6.14 | 6.12 | 6.06 | 6.52 | 7.15 | 10.62 | 49.15 | 28.99 | 10.01 | 31.73 | 8.54 | |
| | | Stride duration (s) | 0.477 | 0.497 | 0.495 | 0.487 | 0.500 | 0.536 | 0.843 | 3.649 | 2.092 | 0.723 | 2.547 | 0.663 | |
| | | Stride efficiency (%) | 56.67 | 58.99 | 58.59 | 57.41 | 66.40 | 79.97 | 176.27 | 3775.05 | 1313.65 | 156.57 | 1573.32 | 113.91 | |
| | | Stride count | 33.21 | 32.55 | 32.66 | 33.00 | 30.68 | 27.96 | 18.83 | 4.07 | 6.90 | 19.98 | 6.30 | 304.52 | |

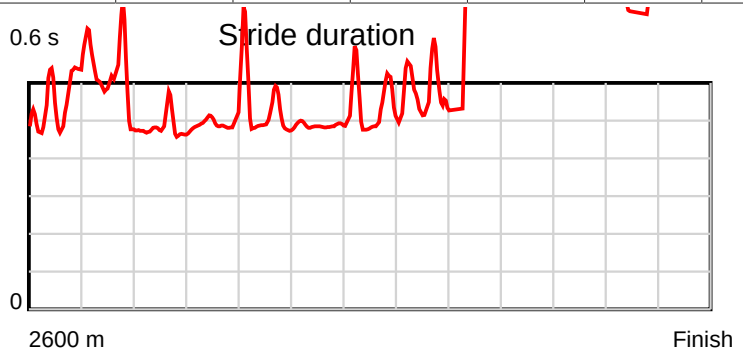


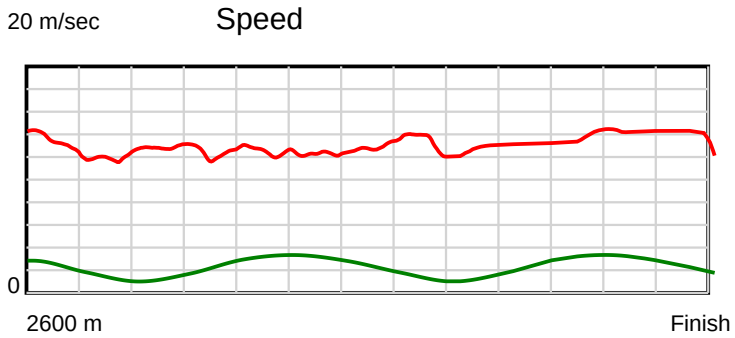


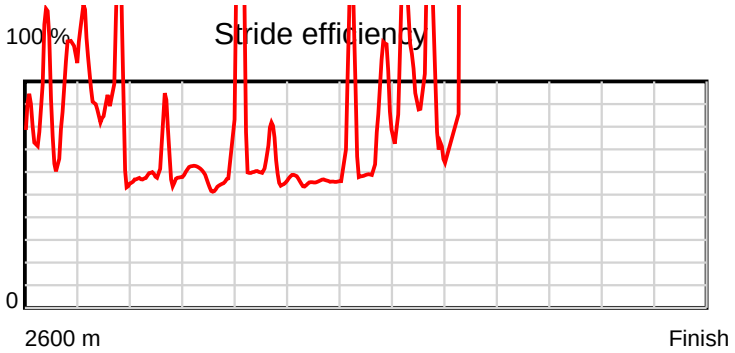


Note: Horizontal distance axis grid lines are 200m furlongs.

Disclaimer.
HRNZ and NZMTC and Thoroughbred Ratings Pty Ltd accepts no responsibility for the completeness or accuracy of any of the information contained herein, and makes no representations about its suitability for any particular purpose. Users should make their own judgements about those matters and/or seek independent advice. You assume all risks associated with use of the data provided on this page.

# Race Results

December 06, 2024, Race 5, GARRARDS NEW ZEALAND TROTTING DERBY (MOBILE TROT), Distance 2600m, Addington - Survey 3200m

| Result | TAB no. | Horse (Barrier) | 2600 to | 2400m to |
|---|---|---|---|---|
| 10th | 10 | **Edward Longsha... (10)** | **2400m** | **2200m** |
| | | Position in running (margin) | - | 10(17.0) |
| | | Sectional time (s) | 16.30 | 16.10 |
| | | Cumulative time (s) | 202.76 | 186.46 |
| | | Speed (m/s) | 12.27 | 12.42 |
| | | Stride length (m) | 5.57 | 6.29 |
| | | Stride duration (s) | 0.442 | 0.506 |
| | | Stride efficiency (%) | 48.51 | 61.78 |
| | | Stride count | 35.90 | 31.81 |

Disclaimer.
HRNZ and NZMTC and Thoroughbred Ratings Pty Ltd accepts no responsibility for the completeness or accuracy of any of the information contained herein, and makes no representations about its suitability for any particular purpose. Users should make their own judgements about those matters and/or seek independent advice. You assume all risks associated with use of the data provided on this page.

# Race Results

December 06, 2024, Race 5, GARRARDS NEW ZEALAND TROTTING DERBY (MOBILE TROT), Distance 2600m, Addington - Survey 3200m

| Result | TAB no. | Horse (Barrier) | 2200m to | 2000m to | 1800m to | 1600m to | 1400m to | 1200m to | 1000m to | 800m to | 600m to | 400m to | 200m to | Total or | Margin |
|---|---|---|---|---|---|---|---|---|---|---|---|---|---|---|---|
| 10th | 10 | **Edward Longsha... (10)** | **2000m** | **1800m** | **1600m** | **1400m** | **1200m** | **1000m** | **800m** | **600m** | **400m** | **200m** | **WP** | **Average** | |
| | | Position in running (margin) | 9(15.2) | 9(11.9) | 10(11.6) | 10(10.1) | 11(10.2) | 10(11.0) | 10(8.5) | 10(8.9) | 10(9.2) | 11(12.5) | 10(20.1) | | 33.10 |
| | | Sectional time (s) | 15.84 | 16.11 | 16.21 | 15.84 | 14.80 | 14.82 | 15.93 | 14.87 | 14.72 | 14.54 | 16.68 | | |
| | | Cumulative time (s) | 170.36 | 154.52 | 138.41 | 122.20 | 106.36 | 91.56 | 76.74 | 60.81 | 45.94 | 31.22 | 16.68 | 3:22.76 | |
| | | Speed (m/s) | 12.63 | 12.41 | 12.34 | 12.63 | 13.51 | 13.50 | 12.55 | 13.45 | 13.59 | 13.76 | 11.99 | 12.82 | |
| | | Stride length (m) | 6.35 | 6.45 | 6.37 | 6.54 | 6.65 | 6.71 | 6.33 | 6.64 | 6.51 | 6.63 | 6.21 | 6.39 | |
| | | Stride duration (s) | 0.503 | 0.520 | 0.516 | 0.518 | 0.493 | 0.497 | 0.504 | 0.494 | 0.480 | 0.482 | 0.518 | 0.498 | |
| | | Stride efficiency (%) | 63.07 | 65.08 | 63.42 | 66.86 | 69.19 | 70.40 | 62.67 | 69.00 | 66.29 | 68.76 | 60.21 | 63.84 | |
| | | Stride count | 31.48 | 30.99 | 31.39 | 30.58 | 30.06 | 29.80 | 31.58 | 30.10 | 30.71 | 30.15 | 32.22 | 406.77 | |

10 m Stride length

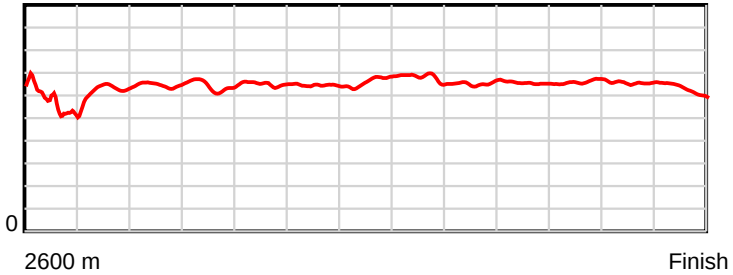


0.6 s Stride duration

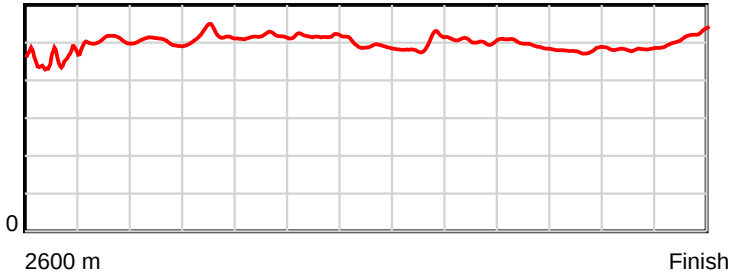


20 m/sec Speed

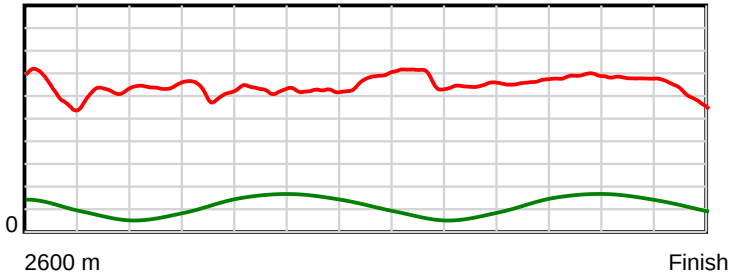


100 % Stride efficiency

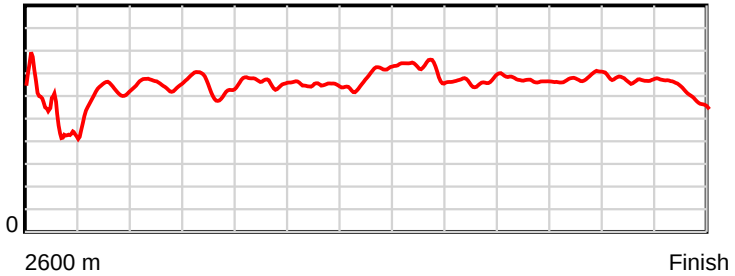


Note: Horizontal distance axis grid lines are 200m furlongs.

Disclaimer.
HRNZ and NZMTC and Thoroughbred Ratings Pty Ltd accepts no responsibility for the completeness or accuracy of any of the information contained herein, and makes no representations about its suitability for any particular purpose. Users should make their own judgements about those matters and/or seek independent advice. You assume all risks associated with use of the data provided on this page.

# Race Results

December 06, 2024, Race 5, GARRARDS NEW ZEALAND TROTTING DERBY (MOBILE TROT), Distance 2600m, Addington - Survey 3200m

| Result | TAB no. | Horse (Barrier) | 2600 to | 2400m to |
|---|---|---|---|---|
| 11th | 13 | **Countless Ques... (0)** | **2400m** | **2200m** |
| | | Position in running (margin) | - | 9(11.3) |
| | | Sectional time (s) | 15.31 | 17.09 |
| | | Cumulative time (s) | 204.56 | 189.25 |
| | | Speed (m/s) | 13.06 | 11.70 |
| | | Stride length (m) | 7.39 | 6.40 |
| | | Stride duration (s) | 0.516 | 0.547 |
| | | Stride efficiency (%) | 85.41 | 64.09 |
| | | Stride count | 27.05 | 31.23 |

Disclaimer.
HRNZ and NZMTC and Thoroughbred Ratings Pty Ltd accepts no responsibility for the completeness or accuracy of any of the information contained herein, and makes no representations about its suitability for any particular purpose. Users should make their own judgements about those matters and/or seek independent advice. You assume all risks associated with use of the data provided on this page.

# Race Results

December 06, 2024, Race 5, GARRARDS NEW ZEALAND TROTTING DERBY (MOBILE TROT), Distance 2600m, Addington - Survey 3200m

| Result | TAB no. | Horse (Barrier) | 2200m to | 2000m to | 1800m to | 1600m to | 1400m to | 1200m to | 1000m to | 800m to | 600m to | 400m to | 200m to | Total or | Margin |
|---|---|---|---|---|---|---|---|---|---|---|---|---|---|---|---|
| 11th | 13 | **Countless Ques... (0)** | **2000m** | **1800m** | **1600m** | **1400m** | **1200m** | **1000m** | **800m** | **600m** | **400m** | **200m** | **WP** | **Average** | |
| | | Position in running (margin) | 10(15.4) | 10(12.0) | 9(9.9) | 9(8.3) | 8(6.5) | 1(0.0) | 2(0.8) | 2(0.9) | 2(1.6) | 8(10.1) | 11(27.0) | | 42.80 |
| | | Sectional time (s) | 15.81 | 15.81 | 16.20 | 15.51 | 13.58 | 15.38 | 15.87 | 14.96 | 15.56 | 16.11 | 17.37 | | |
| | | Cumulative time (s) | 172.16 | 156.35 | 140.54 | 124.34 | 108.83 | 95.25 | 79.87 | 64.00 | 49.04 | 33.48 | 17.37 | 3:24.56 | |
| | | Speed (m/s) | 12.65 | 12.65 | 12.35 | 12.89 | 14.73 | 13.00 | 12.60 | 13.37 | 12.85 | 12.41 | 11.51 | 12.71 | |
| | | Stride length (m) | 6.59 | 6.77 | 6.57 | 6.84 | 7.20 | 6.87 | 6.58 | 6.81 | 6.57 | 6.51 | 6.28 | 6.71 | |
| | | Stride duration (s) | 0.521 | 0.535 | 0.532 | 0.530 | 0.489 | 0.528 | 0.522 | 0.509 | 0.512 | 0.524 | 0.545 | 0.528 | |
| | | Stride efficiency (%) | 67.84 | 71.66 | 67.42 | 73.07 | 80.96 | 73.75 | 67.63 | 72.43 | 67.54 | 66.19 | 61.58 | 70.33 | |
| | | Stride count | 30.35 | 29.53 | 30.45 | 29.25 | 27.79 | 29.11 | 30.40 | 29.38 | 30.42 | 30.73 | 31.86 | 387.55 | |

10 m Stride length

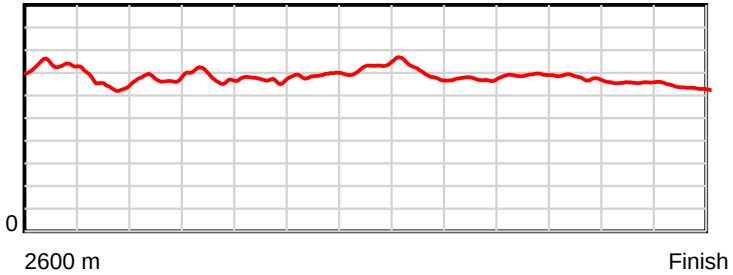


0.6 s Stride duration

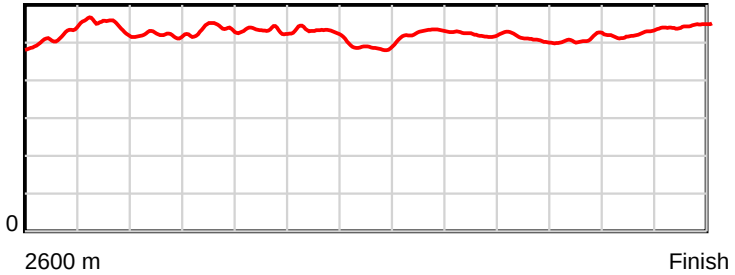


20 m/sec Speed

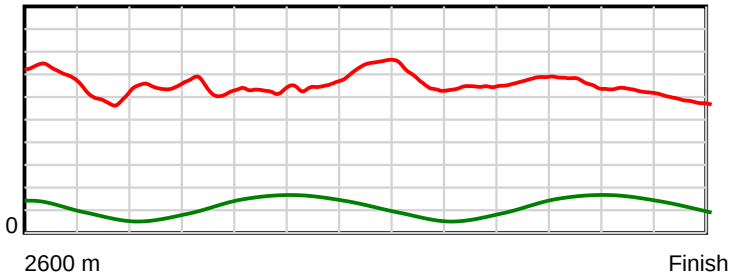


100 % Stride efficiency

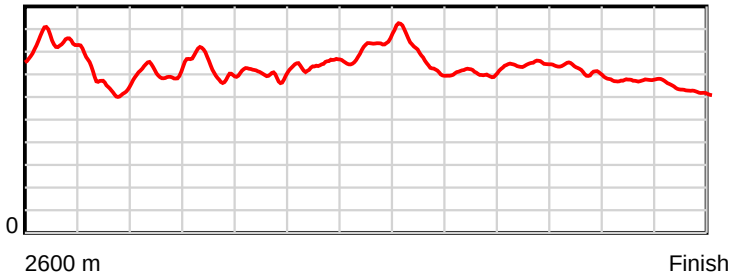


Note: Horizontal distance axis grid lines are 200m furlongs.

Disclaimer.
HRNZ and NZMTC and Thoroughbred Ratings Pty Ltd accepts no responsibility for the completeness or accuracy of any of the information contained herein, and makes no representations about its suitability for any particular purpose. Users should make their own judgements about those matters and/or seek independent advice. You assume all risks associated with use of the data provided on this page.

# Race Results

December 06, 2024, Race 5, GARRARDS NEW ZEALAND TROTTING DERBY (MOBILE TROT), Distance 2600m, Addington - Survey 3200m

| Result | TAB no. | Horse (Barrier) | 2600 to | 2400m to |
|---|---|---|---|---|
| 12th | 11 | **A Reason To Fi... (11)** | **2400m** | **2200m** |
| | | Position in running (margin) | - | 12(36.1) |
| | | Sectional time (s) | 19.41 | 15.45 |
| | | Cumulative time (s) | 207.05 | 187.64 |
| | | Speed (m/s) | 10.30 | 12.94 |
| | | Stride length (m) | 5.29 | 5.90 |
| | | Stride duration (s) | 0.446 | 0.456 |
| | | Stride efficiency (%) | 43.78 | 54.46 |
| | | Stride count | 37.79 | 33.88 |

Disclaimer.
HRNZ and NZMTC and Thoroughbred Ratings Pty Ltd accepts no responsibility for the completeness or accuracy of any of the information contained herein, and makes no representations about its suitability for any particular purpose. Users should make their own judgements about those matters and/or seek independent advice. You assume all risks associated with use of the data provided on this page.

# Race Results

December 06, 2024, Race 5, GARRARDS NEW ZEALAND TROTTING DERBY (MOBILE TROT), Distance 2600m, Addington - Survey 3200m

| Result | TAB no. | Horse (Barrier) | 2200m to | 2000m to | 1800m to | 1600m to | 1400m to | 1200m to | 1000m to | 800m to | 600m to | 400m to | 200m to | Total or | Margin |
|---|---|---|---|---|---|---|---|---|---|---|---|---|---|---|---|
| 12th | 11 | **A Reason To Fi... (11)** | **2000m** | **1800m** | **1600m** | **1400m** | **1200m** | **1000m** | **800m** | **600m** | **400m** | **200m** | **WP** | **Average** | |
| | | Position in running (margin) | 12(30.5) | 12(25.1) | 12(17.1) | 12(10.7) | 12(12.1) | 12(14.7) | 12(13.3) | 12(10.9) | 12(11.6) | 12(21.6) | 12(39.9) | | 56.30 |
| | | Sectional time (s) | 15.50 | 14.81 | 15.40 | 16.05 | 15.10 | 14.99 | 15.46 | 14.97 | 15.83 | 16.33 | 17.75 | | |
| | | Cumulative time (s) | 172.19 | 156.69 | 141.88 | 126.48 | 110.43 | 95.33 | 80.34 | 64.88 | 49.91 | 34.08 | 17.75 | 3:27.05 | |
| | | Speed (m/s) | 12.90 | 13.50 | 12.99 | 12.46 | 13.25 | 13.34 | 12.94 | 13.36 | 12.63 | 12.25 | 11.27 | 12.56 | |
| | | Stride length (m) | 5.78 | 6.14 | 6.02 | 5.89 | 6.02 | 6.12 | 5.84 | 6.02 | 5.89 | 5.71 | 5.60 | 5.85 | |
| | | Stride duration (s) | 0.448 | 0.454 | 0.463 | 0.472 | 0.454 | 0.459 | 0.452 | 0.451 | 0.466 | 0.466 | 0.497 | 0.466 | |
| | | Stride efficiency (%) | 52.23 | 58.86 | 56.59 | 54.13 | 56.60 | 58.57 | 53.34 | 56.67 | 54.27 | 50.98 | 48.97 | 53.56 | |
| | | Stride count | 34.59 | 32.59 | 33.23 | 33.98 | 33.23 | 32.67 | 34.23 | 33.21 | 33.94 | 35.02 | 35.73 | 444.09 | |

10 m Stride length

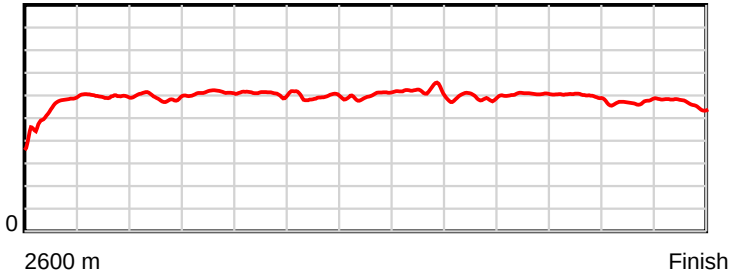


0.6 s Stride duration

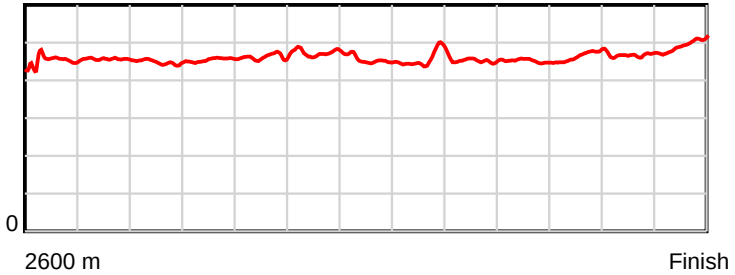


20 m/sec Speed

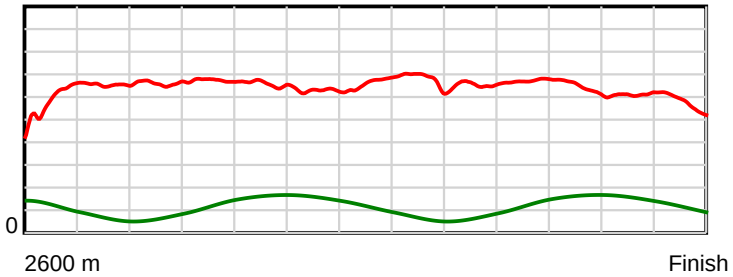


100 % Stride efficiency

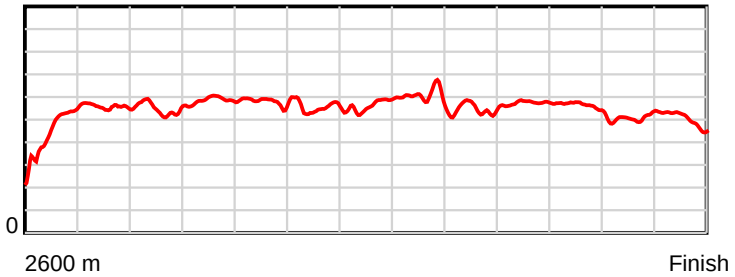


Note: Horizontal distance axis grid lines are 200m furlongs.

Disclaimer.
HRNZ and NZMTC and Thoroughbred Ratings Pty Ltd accepts no responsibility for the completeness or accuracy of any of the information contained herein, and makes no representations about its suitability for any particular purpose. Users should make their own judgements about those matters and/or seek independent advice. You assume all risks associated with use of the data provided on this page.